
Commerce in Firearms in the





February 2000

Department of the Treasury Bureau of Alcohol, Tobacco & Firearms

"Working for a Sound and Safer America through Innovation and Partnership"



DEPARTMENT OF THE TREASURY BUREAU OF ALCOHOL, TOBACCO AND FIREARMS

Washington, D.C., February 2, 2000

Dear Secretary Summers:

The Bureau of Alcohol, Tobacco and Firearms (ATF) submits this report on its activities relating to the regulation of firearms during the calendar year 1999. This report is submitted in accordance with ATF's mission of informing the public.

Sincerely,

Bradley A. Buckles,

Director

Commerce in Firearms in the United States

Table of Contents

Executive Summary	1
Introduction	3
Part I - Manufacturers' Firearms Entering into Commerce	5
Manufacturers' Sales, Exports and Imports	5
Secondhand firearms and other data limitations	5
U.S. as net importer.	6
Net domestic sales	6
Population growth and firearm sales	7
Handgun share of firearms sales	7
The Size of the U.S. Firearms Industry	8
The Value of New Firearms Sales Implied by Excise Tax Collections	8
Prices of Small Arms	8
Part II - Important Developments in Regulatory Enforcement of the Federal Firearms Laws	11
Recent Changes in the Licensing of Federal Firearms Dealers	11
Licensed and Unlicensed Firearms Sellers	11
Changes in the Federal Firearms Licensing System	13
Impact of Licensing Reforms on the Size of the Licensee Population	14
Impact of the Licensing Reforms on the Characteristics of the Licensee Population	16
Benefits Associated with the Licensing Reforms	17
Issues Concerning the Licensee Population	17
New Methods of Keeping Firearms out of the Hands of Criminals and Others Not Legally Entitled to Possess Them	18
The Brady Act	18
The Illegal Market in Firearms	19
Crime Gun Tracing	19
The crime gun tracing process	19
Access 2000: Electronic access to firearms industry records for tracing	20
The growth of the firearms tracing system	20
Trace Analysis and the Identification of Firearms Traffickers	21
Crime Gun Traces as Indicators of Illegal Trafficking	22

	r	
Di	istribution of Crime Gun Traces Among Licensed Retail Dealers	23
	Time-to-Crime	24
Li	mitations of the Firearms Tracing System	25
Gı	uns Reported Lost and Stolen as Indicators of Illegal Trafficking	27
Ensur	ring Compliance by Licensed Retail Dealers	29
In	dustry Education and Partnerships	29
Co	ompliance Inspections and the Imposition of Penalties	29
Tł	ne Compliance Inspection Program: Focused Inspections	30
Re	esults of Inspections	30
Co	overage of Field Inspectors	31
	Table of Planners and Observe	
	Table of Figures and Charts	
	Small arms: manufactures' sales, exports and imports: 1947-98	
	Handguns: manufactures' sales, exports and imports: 1947-98	
	Net domestic small arms and handgun sales: 1947-98	
Figure 4.	Net domestic small arms and handgun sales per 100 adults: 1952-98	<u>7</u>
	Handgun share of total small arms sales	
_	Relative price of small arms	
	Relative price of pistols and revolvers	
	Number of Federal firearms licenses by year	
_	Federal Firearms licensee population, FY 1975-FY 2000	
	Change in licensee population in selected cities	
	Composition of the licensee population	16
iable 12.	Sources of firearms trafficking identified in ATF illegal trafficking investigations involving youth and juveniles	22
Tabla 12	Distribution of traces among current dealers, 1998	
	Traces and average time-to-crime, 1998	
1ault 14.	11 accs and average time-tu-cime, 1770	∠ 4

iv February 2000

APPENDICES

Appendix A

STATISTICAL TABLES RELATING TO FIREARMS COMMERCE

A.	Annua	ll Firearms Commerce	
	A.1.1	Firearms Manufacturers' Shipments, 1899-1998	A-3
	A.1.2	Firearms Manufacturers' Exports, 1899-1998	
	A.1.3	Firearms Imports, 1899-1999	
	A.1.4	Firearms Importation Applications, FY 1986-1999	A-6
	A.2	Firearms and Ammunition Excise Tax Collections	
	A.3	Producer Price Indices: Small Arms and Ammunition	
В.	Firear	ms Weapons Regulated By The National Firearms Act (NFA)	
	B.1	National Firearms Act Application, Registration, Tax Revenues,	
		and Related Activities, 1979-1999	A-9
	B.2	National Firearms Act Transfer Applications, FY 1990-1999	A-10
	B.3	National Firearms Act Registered Weapons by State, FY 1999	A-11
	B.4	National Firearms Act Special Occupational Taxpayers, FY 1980-1999	
	B.5	National Firearms Act Special Occupational Taxpayers (as of January 2000)	
		by State	A-13
C	Fodor	al Firearms Licensees (FFLs)	
C.	C.1	Federal Firearms Licensees (FFLs), Dealers and Pawnbrokers by State,	
	C.1	Number, and Rate per 100,000 Population	Λ 1/
	C.2.1	Federal Firearms Licensees by State, FY 1997	A-1 4
	C.2.1	Federal Firearms Licensees by State, FY 1998	A-13 16 A
	C.2.2	Federal Firearms Licensees by State, FY 1999	
	C.2.3	Federal Firearms Licensees Total, FY 1975-1999	/ A-17 ۱ م
		License Applications and Application Inspections, FY 1969-1989	A-10 مرجم
	C.4.2	License Applications and Application Inspections, FY 1909-1999	
	C.4.2 C.5	Firearms Licensees and Compliance Inspections, FY 1969-1999	
	C.6	Actions on Federal Firearms Licenses, FY 1975-1999	
	C.0	Actions on reactal ritearnis Licenses, 1 1 1975-1999	A-22
D.	Traces	of Recovered Firearms to Retail Federal Firearms Licensees	
	D.1	Distribution of Traces Among Current Dealers, 1998	A-23
	D.2	Distribution of Traces for Guns with a Time-To-Crime of Three Years or Less	A-24
	D.3	Traces and Average Time-to-Crime. 1998.	

Note: Except as otherwise noted, dates refer to calendar years.

Appendix B

Categories of Federal Firearms Licensees	B-1
Forms	
ATF F 5300.27 (3-97)	B-2
ATF F 5300.26 (3-99)	
ATF F 5300.25 (3-99)	
ATF F 5300.11 (6-97)	B-7
ATF F 4473 (5300.9 PART I (10-98)	
ATF F 4473 (5300.9) PART II (3-95)	B-11
Brady Act States	B-12
Bureau of Alcohol, Tobacco and Firearms Salaries & Expenses (S&E) Appropriation	on -
Historical Profile	
Appendix C	
An Overview of Federal Firearms Legislation in the United States	
Revenue Act of 1918	
The National Firearms Act of 1934	
The Federal Firearms Act of 1938	
The Gun Control Act of 1968	
Firearms Owners Protection Act of 1986	C-3
Gun Free School Zones Act	
The Brady Handgun Violence Prevention Act of 1993	
Violent Crime Control and Law Enforcement Act of 1994	

vi February 2000

EXECUTIVE SUMMARY

Each year, about 4-1/2 million new firearms, including approximately 2 million handguns, are sold in the United States. An estimated 2 million secondhand firearms are sold each year as well. A critical part of the mission of the Bureau of Alcohol, Tobacco and Firearms (ATF) is to prevent diversion of these firearms from the legal to the illegal market, and to keep them out of the hands of criminals, unauthorized juveniles and other prohibited persons under the Gun Control Act (GCA). This report presents data on the firearms market and describes ATF's regulatory enforcement programs to prevent firearms trafficking. Criminal investigation, which is also central to ATF's anti-trafficking work, is discussed in separate reports.¹

Federal Firearms Licensees (FFLs). Because firearms manufacturers, importers, distributors and dealers produce and handle weapons, Congress requires them to obtain licenses from ATF. ATF screens applicants and oversees licensees to ensure that they comply with the firearms laws. From 1975 to 1992, the licensee population grew from 161,927 to 284,117. In 1992, a large number of retail licensees were not actively engaged in a firearms business. Many of these used their licenses only to buy firearms across State lines at wholesale prices. The growing licensee population strained enforcement resources, and the inactive licensees were holding licenses meant only for those engaged in the firearms business. In 1993 and 1994, Congress added several safeguards to ensure that only legitimate gun dealers obtain Federal licenses, including increased fees and certification requirements. Following ATF's implementation of those provisions, the number of Federal firearms licensees dropped from 284,117 in 1992 to 103,942 in 1999. Of these, 80,570 are retail dealers or pawnbrokers. ATF is now able to utilize its resources more effectively because of the smaller licensee population, and this will help ensure that only legitimate businesses are licensed. Despite the decline, 31 percent of retail licensees in 1998 had not sold a gun in the previous year.

Anti-Trafficking Enforcement. This report highlights two developments in the past five years that have brought law enforcement and the firearms industry into a new era in reducing illegal access to guns. First, the Brady Handgun Violence Prevention Act of 1993 prevents prohibited persons from buying guns from licensed firearms dealers by requiring these dealers to run background checks on purchasers. From the establishment of the National Instant Criminal Background Check System (NICS) in November 1998 to December 31, 1999, over 10 million transactions have been processed. Of these, the Federal Bureau of Investigation (FBI) handled approximately five million, and denied 89,836 unlawful firearms transfers. The States conducting background checks through the NICS processed the other five milion and, the Department of Justice estimates, denied at least as many transfers.

Second, ATF has intensified its focus on illegal gun trafficking, aided substantially by the expanded tracing of crime guns by State and local law enforcement officials, as well as Congressionally mandated reporting of firearms stolen from FFLs. Tracing enables law enforcement to solve individual crimes by linking suspects to weapons and to identify

¹ For recent reporting on criminal investigations involving the diversion of firearms by licensed and unlicensed dealers, see the *Youth Crime Gun Interdiction Initiative Performance Report*, Department of the Treasury, Bureau of Alcohol, Tobacco and Firearms, February 1999 (analyzing 648 illegal trafficking investigations involving youth and juveniles and more than 26,900 firearms); and *Gun Shows: Brady Checks and Crime Gun Tracing*, Department of the Treasury and Department of Justice, January 1999 (analyzing 314 illegal trafficking investigations involving gun shows and more than 54,000 firearms).

broader trafficking patterns. Trace information can indicate, for instance, that a purchaser possibly a straw purchaser or other unlicensed seller — is repeatedly buying firearms from a dealer, or that crime guns from a particular area are repeatedly originating from a particular licensed dealer.

In 1993, recognizing the significant potential of tracing and pursuant to a Presidential directive, ATF began a concerted effort to increase crime gun tracing and trafficking enforcement and to demonstrate the value of tracing to State and local law enforcement agencies. In 1996, President Clinton directed ATF to further strengthen crime gun tracing and enforcement efforts through the Youth Crime Gun Interdiction Initiative, a program in which a jurisdiction commits to tracing all recovered crime guns. Seventeen cities participated in the first year, and 38 are participating in FY 2000. Since 1993, the number of law enforcement trace requests has increased from 55,000 to over 200,000.

As a result of increased crime gun tracing, ATF has identified a series of trafficking indicators that signal whether an FFL or retail purchaser should be investigated for trafficking. These indicators include multiple crime gun traces, sometimes associated with multiple purchases, short time-to-crime traces where the gun is used in a crime within three years after its retail sale, incomplete trace results due to an unresponsive FFL, and reports of lost or stolen guns, among others. Of course, crime gun

traces to a dealer do not necessarily indicate illegal activity by the dealer or its employees. Nevertheless, when trafficking indicators are present, it is important to find out why guns are falling into criminal hands and to take action against all violations of law.

ATF's tracing data and analysis has allowed ATF to strengthen both its criminal and regulatory enforcement programs. Most significantly for regulatory enforcement purposes, ATF's tracing data has shown that a small number of dealers account for a large proportion of the firearms traced from crimes. Just 1.2 percent of dealers -1,020 of the approximately 83,200 licensed retail dealers and pawnbrokers—accounted for over 57 percent of the crime guns traced to current dealers in 1998. And just over 450 licensed dealers in 1998 had 10 or more crime guns with a time-to-crime of three years or less traced to them. ATF is now targeting enforcement and inspection resources at these dealers, as well as making crime gun trace analysis available to criminal investigators. By following up on crime gun trace information and other trafficking indicators, ATF can determine the reasons for diversion of firearms from this relatively small proportion of dealers to the illegal market and take regulatory and criminal enforcement actions that will curb this illegal flow of guns. This targeted enforcement should yield significant results: preventing diversion from this concentrated group of dealers will curtail a significant portion of the illegal market in firearms.

INTRODUCTION

In enacting the Gun Control Act of 1968, Congress declared that its purpose was to keep firearms out of the hands of those not legally entitled to possess them, and to assist Federal, State and local law enforcement officials in their efforts to reduce crime and violence. Congress sought to achieve this without placing any unnecessary burden on law-abiding citizens acquiring, possessing or using firearms for lawful activity. Congress authorized the Secretary of the Treasury to enforce the laws regulating the manufacture, importation, distribution and sale of firearms, and the laws prohibiting the criminal possession and misuse of firearms. The Secretary also has jurisdiction over the administration and collection of the Federal excise taxes imposed on firearms and ammunition under the Internal Revenue Code of 1986. In addition, the Secretary enforces the National Firearms Act (NFA), which requires the registration of certain weapons, such as machineguns and destructive devices, and imposes taxes on the making and transfer of such weapons. These authorities have been delegated to the Bureau of Alcohol, Tobacco and Firearms.

This report is the first in an annual series that will present and analyze data collected by ATF and other Federal agencies relating to the firearms industry and its regulation. Appendices to this report contain statistical tables relating to the firearms industry and regulatory enforcement activities; information concerning ATF licenses, forms, resources, and programs; and a brief history of the Federal firearms laws.

Part I of this report provides information about firearms sales and prices. It shows the flow of new firearms to the domestic market over time by presenting data on manufacturers' reported sales, together with reported exports and imports. Part I also includes data on producer prices for firearms. ATF is providing this information to foster a better understanding of the firearms market, the changing demand for guns by individuals, and the broad characteristics of the regulated firearms industry.

Part II focuses on three topics of current interest: (1) changes in the size and characteristics of the Federal firearms licensee population resulting from licensing law reforms; (2) new methods of keeping firearms out of the hands of criminals and others not legally entitled to possess them, including Brady Act background checks, which prevent the illegal transfer of firearms by licensed dealers to criminals and

other prohibited persons, and increased crime gun tracing and analysis, which enables ATF to identify licensed dealers that are the sources of firearms used in crime and provides other investigative leads to illegal traffickers; and (3) how the licensing reforms, the Brady Act, and the growth of crime gun tracing and analysis have enabled ATF to strengthen its inspection program.

Part II also highlights areas where enhanced crime gun tracing, regulatory enforcement, and voluntary industry compliance are needed. ATF's strategic goal with respect to the retail dealer population is to prevent the diversion of firearms from legal to illegal channels, and in particular, to felons, juveniles and other prohibited persons. This requires a focused and fair inspection program. If manufacturers and dealers voluntarily comply with Federal law, and ATF can deter violations and correct problems by licensees through industry education and regulatory actions, guns can be kept from falling into the wrong hands, community safety is improved, and costs to the nation's criminal justice system are reduced.

Although important strides have been made toward preventing the illegal diversion of firearms from retail dealers, much more can be achieved.

PARTI

Manufacturers' Firearms Entering Into Commerce

In enforcing the GCA, NFA, and firearms and ammunition excise tax provisions of the Internal Revenue Code, ATF collects information on the manufacture, importation and exportation of firearms. This section presents data on manufacturers' reported sales, along with reported exports and imports, to show the flow of new firearms to the domestic market over time. It also includes data for producer prices for firearms which are the best available price data and suggestive of the prices paid by consumers.

Manufacturers' Sales, Exports and Imports

Firearms manufacturers and importers are required by law to maintain records of the production, export, and import of firearms. Manufacturers' reports to ATF show the number of manufactured firearms "disposed of in commerce" each calendar year, as well as the number produced for export.² The term "disposed of in commerce" refers to manufacturers' final sales, which equal production of firearms less the increase in manufacturers' inventories of firearms. Data from these reports are available by specific types of firearms and are reported in Appendix A. The manufacturers' reports exclude production for the U.S. military, but include firearms purchased by domestic law enforcement agencies. The annual volume of firearms imports by year is compiled by ATF and the Bureau of the Census from U.S. Customs data.3

Secondhand firearms and other data limitations

Care must be taken in interpreting these data. The data from the manufacturers' reports do not represent retail sales to the civilian market. Rather, they represent firearms produced by manufacturers for distribution, and include production for law enforcement uses as well as for civilians. Retail sales differ from the manufacturers' net sales shown in the figures, because retail sales do not include firearms accumulated in wholesaler and retailer inventories or sales to law enforcement agencies.4 Further, the data represent sales of *new* firearms and say nothing about trade in secondhand firearms. A recent survey suggests that trade in secondhand firearms runs at about two million per year.⁵ These firearms may be sold in the primary or secondary market.⁶ Although the data are subject to limitations, some broad inferences can be drawn.

² The forms used by manufacturers to report "dispositions" and exports can be found in Appendix B.

³ See Appendix Tables A.1.1-A.1.4 for data on the number of domestically manufactured firearms, exports and imports. Import data were compiled by ATF by fiscal year prior to 1992, and by calendar year after 1992.

⁴ The data reported here also raise measurement concerns. The data from the manufacturers' reports are compiled without follow-up verification or cross checks so errors that occur in the filing of the reports result directly in errors in the data. The measurement of exports is not exact because firearms licensees other than manufacturers also export firearms. Finally, ATF began collecting the data from manufacturers in 1972; data prior to that were collected through alternative sources and are not exactly comparable.

⁵ Guns in America, Results of a Comprehensive National Survey on Firearms Ownership and Use, Philip J. Cook and Jens Ludwig, Police Foundation, 1996.

⁶ The primary market denotes sales occuring through FFLs. The secondary market denotes transactions through unlicensed sellers.

U.S. as net importer

Figure 1 shows the reported number of small arms firearms (handguns, rifles and shotguns) sold by manufacturers along with reported exports and imports from 1947 to 1998.7

Figure 1. Small arms: manufacturers' sales, exports and imports: 1947-98

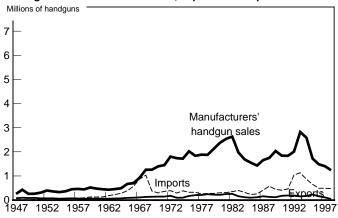


Source: Bureau of Alcohol, Tobacco and Firearms; Bureau of the Census

Figure 2 shows reported handgun sales, exports and imports over the same period. In both figures, imports generally have exceeded exports – that is, the U.S. is a net importer of small arms. From 1990 to 1999, the data suggest that net imports of rifles, shotguns and

Figure 2.

Handguns: manufacturers' sales, exports and imports: 1947-98



Source: Bureau of Alcohol, Tobacco and Firearms; Bureau of the Census

handguns combined averaged as much as 1 million per year, with handguns accounting for about half that amount.8

Net domestic sales

Figure 3 presents *net* domestic sales for total small arms and for the subcategory of handguns - with net domestic sales defined as manufacturers' sales minus exports plus imports. Annual firearms sales in the United States have trended up over the past 50 years,

Figure 3. Net domestic small arms and handgun sales: 1947-98



surging in the early 1990s to a peak in 1993 of nearly 8 million small arms, of which 4 million were handguns. In recent years, sales have fallen back to about half that peak level nearly 4-1/2 million annually — roughly the same level as in the mid- to late-1980s. As noted earlier, these sales are for new firearms.

Figure 3 shows that a significant part of the increase in overall firearms sales in the period from 1990 to 1993 can be attributed to an increase in handgun sales. The surge in sales may have resulted from efforts to purchase firearms, particularly handguns, prior to enactment of the Brady Act. Another possible factor is public perceptions of higher crime; both the

⁷ As used in this discussion, the term "small arms" refers to handguns, rifles and shotguns, but excludes machine guns and other weapons that are often classified as small arms. Import data used for Figures 1, 2 and 3 have been adjusted for 1992 and earlier years to approximate calendar year values.

⁸ ATF's National Tracing Center data show that for fiscal years 1998 and 1999, 12.9 percent of traced crime guns were of foreign manufacture.

violent crime rate and the firearm homicide rate peaked in the early 1990s.

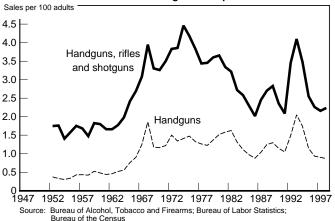
A survey conducted in 1994 showed that the total number of firearms in private hands today is approximately 200 million. This finding is consistent with the data on the flow of new guns described above, recognizing that firearms have a long life.

Population growth and firearms sales

To examine the role of population growth in the upward trend in firearms sales, Figure 4 presents net sales per 100 adult residents of the United States. Because the adult population has increased dramatically over the past 50

Figure 4.

Net domestic small arms and handgun sales per 100 adults: 1952-98

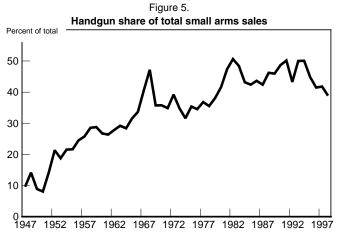


The adult population is defined as the noninstitutional civilian population over 17 plus the resident military population. Detailed population data are only available beginning in 1952.

years, the long-term upward trend in sales shown in Figure 3 is significantly muted in Figure 4. Still, sales per adult are higher today than in the 1950s and early 1960s. Indeed, sales of handguns per adult are now roughly twice the level of forty years ago. The temporary spike in the sales of handguns and other small arms in the early 1990s is as evident in Figure 4 as in Figure 3.

Handgun share of firearms sales

The relative mix of sales between long guns and handguns has changed significantly over time, with handguns accounting for a growing share of total sales (Figure 5). The handgun share trended up steadily from the late 1940s, when



Source: Bureau of Alcohol, Tobacco and Firearms; Bureau of the Census

handguns accounted for about 1 out of every 10 small arms sold, to the early 1990s, when handguns accounted for roughly half of the sales of small arms. The handgun share has slipped back slightly in recent years, to about 40 percent of small arms sales. Handguns are of particular interest because they are the weapon of preference in the commission of gun crimes and two-thirds of all homicides in the United States are committed using handguns.¹⁰

⁹ Guns in America.

¹⁰ Centers for Disease Control.

The Size of the U.S. Firearms **Industry**

The Census of Manufacturers for 1997 from the Bureau of the Census shows that there were 191 small arms manufacturing companies with combined total product shipments valued at about \$1.2 billion. Employment in small arms manufacturing was 9,907 employees with a total payroll of roughly \$320 million. Small arms production was concentrated in Connecticut (11 establishments with \$227 million in shipments, about 19 percent of the U.S. total) and Massachusetts (5 establishments with \$135 million in shipments, about 11 percent of the U.S. total). By type of product, pistols and revolvers accounted for about \$289 million in shipments; rifles, \$373 million in shipments; and single-barreled shotguns, \$155 million in shipments. A related industry - small arms ammunition – had product shipments valued at \$859 million and employment of 6,863.11

The Value of New Firearms Sales **Implied by Excise Tax Collections**

Information on the value of new firearms sales also can be gleaned from the flow of excise tax revenue (see Appendix Table A.2.1). Excise taxes apply to all civilian sales of firearms as well as those for Federal law enforcement, but do not apply to sales to State and local law enforcement agencies or the U.S. military. It should also be noted that the reported excise

tax collections include taxes imposed on the sale of some weapons (such as certain "black powder" guns) that are not classified as "firearms" under the GCA.

Based on excise tax rates of 10 percent for pistols and revolvers and 11 percent for other firearms, excise tax collections indicate a value of sales of roughly \$1.045 billion for fiscal year 1996, with \$386 million in handguns and \$658 million in other firearms.¹² Peak excise tax collections occurred in fiscal year 1994. That fact, coupled with the surge in sales reported by manufacturers for calendar year 1993, suggests that a large volume of sales occurred in the overlapping period, the fourth quarter of 1993, which included the period leading up to implementation of the Brady Act.

Prices of Small Arms

Comprehensive price data for the industry do not exist. In particular, reliable data at the retail or consumer price level are not available.¹³ However, as part of the Producer Price Index (PPI), the Bureau of Labor Statistics compiles prices for various firearms categories, including the general category of "small arms" and the more specific categories of "pistols and revolvers," "shotguns," and "rifles, centerfire".14 The price data correspond roughly to the manufacturers' data reported above and represent prices at the manufacturer or wholesale level, not at the retail level.

¹¹ By comparison, the Census of Manufacturers shows that other industries under ATF's purview are much larger than the firearms industry. In 1997, cigarette manufacturers had product shipments valued at \$28.3 billion and distilleries, wineries and breweries together accounted for \$27.7 billion in product shipments.

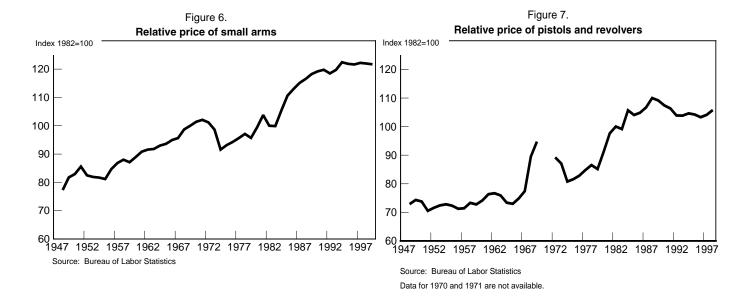
¹² The implied total value of sales from the excise tax data is roughly consistent with the value of shipments from the Census data.

¹³ While some private industry sources of price data exist, such as gun catalogues, these sources reflect suggested retail prices that do not necessarily represent actual transaction prices.

¹⁴ See Appendix Table A.3 for PPI data.

Figure 6 shows the PPI for small arms relative to the PPI for finished consumer goods excluding food and energy, for the period 1948 to 1998.¹⁵ The upward trend shows that, for most of the period, the price of small arms increased faster than the price of finished consumer goods. The relative price leveled off in the late 1990s, showing that small arms prices recently have increased at about the same rate as prices for other finished consumer goods. Figure 7

shows the relative price for pistols and revolvers, a subcategory of small arms. After a temporary surge in the late-1960s, producer prices for pistols and revolvers increased relative to other finished consumer goods from the mid-1970s to the mid-1980s. During the late-1980s and early 1990s, however, prices for pistols and revolvers rose slightly less than those for other consumer goods, before flattening out in recent years.



¹⁵ The PPI for consumer goods excluding food and energy is available beginning in 1974. The series was extended historically by using the rates of change of the PPI for consumer goods excluding food prior to 1974.

PARTII

Important Developments in Regulatory Enforcement of the Federal Firearms Laws

Part II discusses changes in the Federal firearms licensee population resulting from reforms in the Federal firearms licensing law; new methods of keeping guns out of the hands of criminals and others not legally entitled to possess them; and how these two developments have strengthened ATF's Federal firearms licensee inspection program.

Recent Changes in the Licensing of Federal Firearms Dealers

The Gun Control Act of 1968 established the first comprehensive Federal licensing system for importers, manufacturers and dealers in firearms to the retail level. That system requires licensees to maintain detailed records on transactions in firearms, and subjects their business premises to inspection by ATF. From 1968 until 1993, the process to obtain a Federal firearms license was overly simple. The annual fee was only \$10 for a license that authorized the person to ship, transport and receive firearms in interstate commerce and engage in retail sales. The statute required ATF to issue a license within 45 days to anyone who was 21 years old, had premises from which they intended to conduct business and who otherwise was not prohibited from possessing firearms. The statute was designed to limit the discretion of ATF in denying licenses. Over time the numbers of licensees began to swell until 1992 when the numbers reached over 284,000.

The salient feature of a license that makes it desirable is that it enables the holder to purchase firearms in interstate commerce from other licensees. Consequently, even if a person had no plans to engage in a full-fledged retail business, the license was useful because license holders could purchase firearms out of State and sometimes at wholesale prices for themselves, friends or others. With the system cluttered with vast numbers of individuals who had no business, it was increasingly difficult for ATF to police the system. While many simply had a license they didn't need or use, others used this relatively anonymous process to obtain a license that was used to purchase large quantities of firearms that were then sold without any records and the licensee would disappear. By 1993, it was clear the process had to be revisited. In 1993, Congress increased the license application fee to \$200 for three years. Again, in 1994, Congress imposed requirements that applicants submit photographs and fingerprints to better enable ATF to identify applicants and new criteria that en-

sures that the business to be conducted would comply with all applicable State and local laws.

Licensed and Unlicensed Firearms Sellers

ATF enforces the licensing provisions of the GCA, which regulate the interstate movement of firearms. Persons engaged in the business of manufacturing, importing or dealing in firearms must obtain a license from the Secretary of the Treasury. The license entitles the holder to ship, transport and receive unlimited quantities of firearms in interstate or foreign commerce.

Federal law does not require all sellers of guns to obtain a Federal firearms license. In fact, the GCA specifically provides that a person who makes "occasional sales, exchanges, or purchases of firearms for the enhancement of a personal collection or for a hobby, or who sells all or part of his personal collection of firearms" is *not* required to obtain a firearms

license.16 Non-licensed sellers are prohibited from knowingly selling a firearm to a person prohibited by law from possessing a firearm.¹⁷ However, they are not required to conduct Brady background checks, or maintain records that permit the firearm to be traced if it is recovered by law enforcement officials in connection with a crime.

Both licensed and unlicensed gun sellers may be sources of guns for felons, unauthorized juveniles and other prohibited persons, and may be the subjects of ATF criminal investigations involving firearms trafficking.¹⁸ ATF has regulatory oversight over licensed dealers who are required to keep records of transfers and are subject to ATF inspection. There is no such oversight over unlicensed sellers. An FFL must maintain records of all acquisitions and dispositions of firearms and comply with applicable State and local laws in transferring firearms. Any unlicensed person who acquires a firearm from an FFL must complete an ATF Form 4473, Firearms Transaction Record, which includes questions about whether the purchaser falls into any of the GCA's categories of prohibited persons. An FFL must initiate a criminal background check under the Brady Act prior to transferring a firearm to an unlicensed purchaser. FFLs are subject to certain reporting requirements regarding stolen firearms and

multiple sales of handguns. 19 Finally, FFLs must respond to requests within 24 hours from ATF for information to assist in tracing a crime gun. Unlicensed sellers have no such requirements.

ATF receives and examines applications for Federal firearms licenses at its National Licensing Center (NLC), where it runs criminal records checks and reviews documents for problems that are apparent on the face of the application, which it seeks to resolve before referring the license application to the relevant field office. Area supervisors in the field offices review all new license applications. ATF conducts full field inspections of all new manufacturer, importer, and pawnbroker applicants. In addition, full field inspections are conducted of other new applicants based on such factors as the applicant's proximity to high crime areas, State lines, or areas involved in illegal trafficking of firearms (either as a source or a recipient), and the applicability of zoning and other local ordinances. In processing license applications, ATF's objectives are to exclude unqualified applicants and to educate new licensees in their legal obligations for operating a firearms business. Where possible, ATF conducts a faceto-face interview with new applicants, except those who apply for a collector's license.²⁰

¹⁶ See 18 U.S.C. § 921(a)(21)(C).

¹⁷ Persons prohibited under the Gun Control Act of 1968 from possessing firearms include persons who have been convicted of a crime punishable by imprisonment for a term exceeding one year; fugitives from justice; persons who are unlawful users of, or addicted to any controlled substance; persons who have been adjudicated as mental defectives or have been committed to a mental institution; illegal aliens, or aliens who were admitted to the United States under a nonimmigrant visa; persons who have been dishonorably discharged from the Armed Forces; persons who have renounced their United States citizenship; persons subject to certain types of restraining orders; and persons who have been convicted of a misdemeanor crime of domestic violence. The GCA also prohibits anyone under a felony indictment from receiving, transporting or shipping firearms. Further, the GCA generally bans the possession of handguns by any person under 18.

¹⁸ Youth Crime Gun Interdiction Performance Report, Department of the Treasury, Bureau of Alcohol, Tobacco and Firearms, February 1999; and Gun Shows: Brady Checks and Crime Gun Traces, The Department of the Treasury and Department of Justice, January 1999.

¹⁹ An FFL is required to report to ATF the theft or loss of a firearm from the FFL's inventory or collection within 48 hours of discovering the theft or loss. The FFL also must report the theft or loss to the appropriate local authorities. 18 U.S.C. § 923(g)(6). The licensee shall report the theft or loss to ATF by telephoning a nationwide toll free number and by completing ATF Form 3310.11, Federal Firearms Licensee Theft/Loss Report. 27 C.F.R. § 178.39a. An FFL must file a multiple sales report (MSR) whenever the licensee sells two or more handguns to a single purchaser within five consecutive business days.

²⁰ A Type 03 Collector license allows the holder to receive, ship and sell in interstate commerce only firearms classified as "curios and relics" under the Gun Control Act. See Appendix B, describing the different categories of Federal firearms licenses under the GCA.

The GCA places an affirmative obligation on the Secretary to issue a Federal firearms license to any applicant who pays the required fee and meets the statutory criteria.

Changes in the Federal Firearms Licensing System

In 1993, the Administration and Congress focused on efforts to keep firearms out of the hands of criminals and regulate the illegal flow of guns. Noting that it was often easier to acquire a gun dealer license than a driver's license, the President directed a review of gun dealer licensing in August 1993, aimed at ensuring that only those engaged in a legitimate firearms business are licensed. At that time, ATF estimated that 46 percent of licensed dealers conducted no business at all, but used their licenses to buy and sell firearms across State lines at wholesale prices, often in violation of State and local zoning or tax laws.

In modifying the Federal firearms licensing system in 1993 and 1994, Congress added more safeguards to ensure that only legitimate gun dealers obtained Federal licenses. The 1993 Brady Act increased the dealer licensing fee from \$10 per year to \$200 for the first three years and \$90 for each addi-

tional three-year period. The Brady Act also requires license applicants to certify that they informed their Chief Law Enforcement Officer (CLEO) of the locality in which their premises will be located of their intent to apply for a license. Subsequently, under the Violent Crime Control and Law Enforcement Act of 1994 (Crime Act), licensees were required to submit photographs and fingerprints as part of their application, and to certify that their firearms business complied with all State and local laws, including zoning regulations.

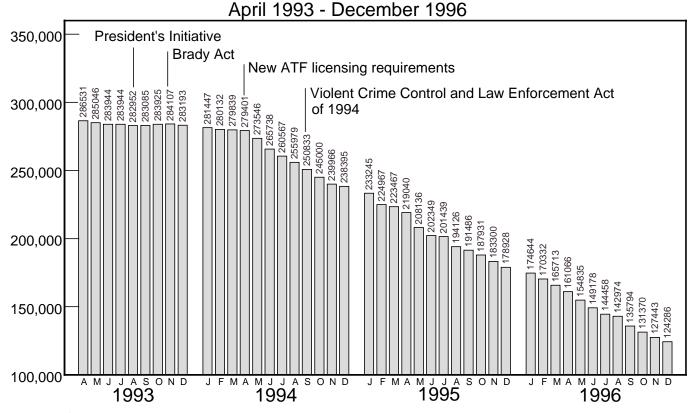
Following these changes, the NLC reviewed the eligibility of the entire licensee population over a three-year period. As licensees applied for renewal of licenses, they were required to submit complete new application packages with photographs, fingerprints and information about the proposed business. The majority of these renewal applications, as well as new applications, were sent to field offices where inspectors contacted the applicants. Beginning in 1993, ATF field offices established partnerships with State and local licensing and zoning authorities to disqualify the licensees who were operating in violation of State or local law and to ensure that applicants had notified local CLEOs of their intent to enter the gun business.

Impact of Licensing Reforms on the Size of the Licensee Population

The 1993 and 1994 licensing reforms resulted in a substantial decrease in the FFL population. The total number of licensees dropped from 284,117 in 1992 to 107,554 in 1997, when the three-year cycle of re-licensing under the new laws was completed. The initial decline was 49 percent or more for all 50 States.²¹ Figure 8 shows the decline in the number of licensees, flagging the dates of executive and Congressional actions.

Figure 8.

Number of Federal firearms licenses by year



Source: Bureau of Alcohol, Tobacco and Firearms

²¹ See A Progress Report: Gun Dealer Licensing & Illegal Gun Trafficking, Department of the Treasury, 1997.

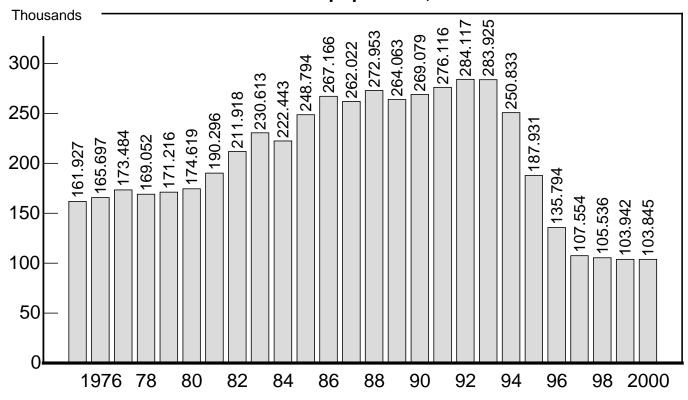
Since 1977, the licensee population has continued a slow decrease. As shown by Figure 9, as of December 1, 1999, there were a total of 103,845 FFLs, the lowest number of licensees since 1969.

The licensee population began to decline after ATF instituted more rigorous scrutiny of applications and the license fee was increased from

\$30 to \$200 for a three-year license in 1993. By November 1994, the number of licensees had dropped to 240,000, an average monthly decrease of 3,600 licensees.

A number of licensees appear to have dropped out because of non-compliance with State and local ordinances. This is consistent with ATF's 1993 finding that while 35 percent of dealers

Figure 9. Federal firearms licensee population, FY 1975-FY 2000*



*Figures as of December 1, 1999

Source: Bureau of Alcohol, Tobacco and Firearms

were required to have a State or local firearms license, only about 60 percent of these were complying with the requirement. 22 Within a year of the Crime Act's passage, which required that licensees certify compliance with all applicable State and local ordinances, license holders

declined, at an average monthly drop of 5,000, to approximately 191,000. The ATF-local law enforcement partnerships established to enforce this requirement brought about significant declines in many cities, as is illustrated in Table 10.

Table 10 Change in licensee population in selected cities

CITY	Year	Number	Year	Number	Percent Change
Baltimore, MD	1993	114	1996	62	- 46
Berkeley, CA	1993	34	1996	2	- 94
Boston, MA	1994	119	1996	36	- 70
Denver, CO	1/1994	372	7/1994	139	- 63
Detroit, MI	1992	468	1996	92	- 80
Los Angeles, CA	1993	4436	1996	2247	- 49
Louisville, KY	1993	450	1996	165	- 63
New Orleans, LA	1995	90	1996	39	- 57
New York, NY	1993	987	1996	259	- 74
Pueblo, CO	1993	109	1996	44	- 60
San Antonio, TX	1994	1108	1996	528	- 52
San Francisco, CA	1993	155	1996	10	- 94
Washington, D.C.	1993	55	1997	11	- 80

Source: Bureau of Alcohol, Tobacco and Firearms

Impact of the Licensing Reforms on the Characteristics of the Licensee **Population**

Table 11 shows the composition of the licensee population, as of October 1999.

Table 11

Type of Licensee	Number	Percent
Firearms manufacturers	1,639	2
Ammunition manufacturers	2,247	2
Retail gun dealers	71,290	69
Pawnbrokers	10,035	10
Collectors of Curios and Relics	17,763	17
Importers and Others	968	<1

Source: Bureau of Alcohol, Tobacco and Firearms

In 1998, ATF conducted an inspection program, "Snapshot", 23 which involved inspecting a random sample of retail dealers and pawnbrokers. This initiative disclosed that 44 percent of dealers operated out of commercial premises and 56 percent out of residential premises (down from 74 percent in 1992). Twenty-five percent of the 44 percent in commercial premises were gunshops or other shops whose primary business was sporting goods, hardware and the like. The remainder were located in businesses such as funeral homes and auto parts stores, and other businesses not normally associated with a gun business. About 68 percent of the residential dealers were located

²² See Operation Snapshot: An Analysis of the Retail Regulated Firearms Industry, Department of the Treasury, Bureau of Alcohol, Tobacco and Firearms, 1993 ("Snapshot 1993").

²³ See Operation Snapshot: An Analysis of the Retail Regulated Firearms Industry, Department of the Treasury, Bureau of Alcohol, Tobacco and Firearms, 2000 ("Snapshot 2000"). Snapshot is a survey conducted by ATF of a randomly selected sample of the retail dealer population, conducted for the first time in 1992 (retail dealers only), and conducted again in 1998 (retail dealers and pawnbrokers). Snapshot is able to identify characteristics of the licensee population with a precision rate of plus/minus five percent and a confidence level of 95 percent. Thus, if Snapshot indicates that 26 percent of dealers operate from a commercial location, the true percentage rate of dealers having commercial premises is somewhere between 21 percent and 31 percent of the entire population.

in rural areas in 1998. At that time, about 36 percent of pawnbrokers and about 15 percent of other retail dealers were located in urban areas. Finally, about 5 percent of the total dealer population were gunsmiths.

Benefits Associated with the Licensing Reforms

The sharp decline in the number of licensees produced some important benefits. First, because of the reduction in the number of dealers, ATF has been able to focus its inspection efforts on viable dealers. ATF currently has just over 440 field inspectors. They perform regulatory compliance work relating to each of the industries regulated by ATF, including alcohol, tobacco and explosives, as well as firearms. The percentage of full time equivalent (FTE) staff positions (measured in annual hours) allocated to the firearms program gradually increased from 30 percent in 1991 to a high of 58 percent in 1996. In 1997 and 1998, the allocation dropped to 46 percent because inspectors were redirected to ATF's explosives program following the 1995 Oklahoma City bombing. For FY 1998, approximately 200 FTE inspector positions were dedicated to firearms field inspections. Other inspectors operate the NLC and support firearms programs in a variety of ways. The size of the inspection workforce has not changed significantly since ATF was established as a bureau of the Department of the Treasury in 1972. The number of licensees,

on the other hand, grew from about 161,000 in 1975, to about 284,117 in 1992. The reduction of licensees to closer to 100,000 will enable ATF to inspect a higher proportion of licensees.

In addition, the licensing reforms have reduced the number of dealers that cannot be located immediately during a crime gun trace because they have moved their residence, or that are otherwise non-compliant with recordkeeping requirements. On the other hand, these steps have had no noticeable effect on law-abiding citizens' access to firearms. There are still many licensed dealers, about one for every 2,487 adults in the United States. Moreover, as shown in the first section of this report, the number of new guns purchased in the last several years is fairly close to the average level of gun sales in the 1980's.

Issues Concerning the Licensee Population

There remain, however, a significant number of federally licensed dealers that are not active dealers. As stated above, in 1992, 46 percent of the licensees had not sold a gun in the previous year.²⁴ Although by 1998, this figure had dropped to 31 percent, it is still troubling.²⁵ The law provides that only persons who engage in the business of dealing in firearms within a reasonable period of time after obtaining a license may be licensed as firearms dealers.

²⁴ Snapshot 1993.

²⁵ Snapshot 2000.

NEW METHODS OF KEEPING FIREARMS OUT OF THE HANDS OF CRIMINALS AND OTHERS NOT LEGALLY ENTITLED TO POSSESS THEM

Over the past five years, ATF's ability to deny illegal access to firearms by felons, unauthorized juveniles and other persons prohibited from possessing them has significantly increased. Two developments in the regulation of firearms commerce have brought law enforcement and the firearms industry into a new era in reducing illegal access to guns. First, the Brady Act prevents prohibited persons from buying guns from licensed firearms dealers. Second, ATF's focus on trafficking enforcement helps prevent prohibited persons from obtaining firearms in the illegal market. ATF's trafficking strategy rests on a number of important sources of information, principally crime gun tracing, but also requires reporting by Federal firearms licensees of multiple sales of handguns and lost or stolen guns and traditional criminal investigative techniques, such as debriefing arrestees, confidential informants and undercover operations.

Both Brady and the intensive focus on trafficking are relatively new, and are already providing significant benefits to law enforcement. This report focuses primarily on the evolution of the tracing system and the use of trafficking indicators to focus ATF inspections on those licensed retail gun dealers that are the source of firearms used and possessed by felons, juveniles and others barred by law from possessing a firearm. It is, however, important to understand how these two tools in combination affect criminal access to guns and, therefore, a brief description of the Brady Act is useful.

The Brady Act

The Brady Act for the first time empowered FFLs and law enforcement to combat the practice of "lying and buying." Although the GCA made it illegal for felons and other prohibited persons to possess or acquire firearms. FFLs had no way to know whether a customer was lying about his background in order to get a gun. The Brady Act changed this by requiring that FFLs check with law enforcement officials before transferring a firearm to an unlicensed individual. In this way, the Brady Act eliminated the "honor system" in firearms purchases, requiring verification of statements made by prospective purchasers that they are legally entitled to obtain a firearm.

From its effective date on February 28, 1994, through November 29, 1998, the Brady Act required background checks for handgun purchases only. These background checks were done by individual State or local Chief Law Enforcement Officials, usually the local sheriff's office or police department.²⁶ On November 30, 1998, the permanent provisions of the Brady Act went into effect. Under the provisions, the Brady Act applies to all firearms — long guns as well as handguns — transferred by an FFL to an unlicensed individual. With the creation of the FBI's National Instant Criminal Background Check System (NICS), a computerized background check is now conducted to determine if a would-be gun buyer is legally permitted to acquire a gun. Depending on the individual State, FFLs may contact NICS directly, or through their State point of contact. In its first year of operation, NICS processed more than 10 million background checks in connection with firearms transfers. Of these, the FBI handled approximately five million, and denied 89,836 unlawful firearms transfers. States conducting background checks through the NICS processed the other five million and, the Department of Justice estimates, denied at least as many transfers.27

²⁶ For a report on the first phase of the Brady Act implementation, see *Presale Handgun Checks*, the Brady Interim Period, 1994-98, Department of Justice, Bureau of Justice Statistics, June 1999. Although the Supreme Court struck down part of interim Brady in Printz v. United States, 521 U.S. 898 (1997), finding that the background check requirement imposed on CLEOs unconstitutionally compelled State officers to execute Federal laws, most CLEOs continued to voluntarily do background checks.

²⁷ For reports on Brady Act enforcement activity, see *Implementation of the Brady Law*, Department of the Treasury, Bureau of Alcohol, Tobacco and Firearms, September 1999; and the National Instant Criminal Background Check System (NICS): The First Seven Months (November 30, 1998-June 30, 1999), Department of Justice, Federal Bureau of Investigation.

The Illegal Market in Firearms

Buyers denied firearms through Brady background checks, however, can still seek to obtain firearms illegally from unlicensed sellers or corrupt licensed gun dealers. Since licensed dealers have access to a large supply of firearms, they represent a significant trafficking threat if they violate the law. Prohibited persons may also obtain firearms from licensed dealers by using a "straw purchaser." 28 They can get guns illegally from unlicensed sellers, including traffickers who specifically seek to sell to criminals and unauthorized juveniles. and other individuals selling guns through advertising or on the streets. Unlicensed sellers do not have the same obligations as licensed firearms dealers to perform Brady checks and maintain records available for examination by ATF and other law enforcement agencies. Prohibited persons can also steal guns for their own use, from licensed or unlicensed sellers or from the residences of gun owners. Numerous ATF trafficking investigations involving licensed and unlicensed sellers and gun shows show that illegally trafficked firearms end up as crime guns.29

One available strategy to reduce access by prohibited persons is to focus on illegal sellers, in order to reduce the supply of firearms available to illegal buyers who are denied access to firearms by Brady checks. Until recently, however, there were few methods of identifying the sources of firearms to criminals, and this enforcement strategy was not widely used. This has changed with the rise of crime gun tracing. Crime gun trace information identifies the sources of guns used in crime and recovered by police and other law enforcement agencies. Analysis of crime gun traces can reveal, in combination with other investigative

techniques, both FFLs and non-FFLs actively engaged in illegally transferring firearms to prohibited persons. This information provides the basis for an anti-trafficking enforcement strategy, including both regulatory and criminal enforcement.

Crime Gun Tracing

Tracing is the systematic tracking of the movement of a firearm recovered by law enforcement officials from its first sale by the manufacturer or importer through the distribution chain (wholesaler/retailer) to the first retail purchaser. Crime gun trace information is used for three purposes: (1) to link a suspect to a firearm in a criminal investigation; (2) to identify potential traffickers, whether licensed or unlicensed sellers; and, (3) when sufficiently comprehensive tracing is undertaken by a given community, to detect in-state and interstate patterns in the sources and kinds of crime guns.

The crime gun tracing process

A crime gun trace begins when a law enforcement official recovers a firearm, usually from a crime scene or from the possession of a suspect, felon or other prohibited person, and the law enforcement agency having jurisdiction of the case submits a trace request to ATF's National Tracing Center (NTC). Although the NTC traces recovered crime guns for local, State, Federal and international law enforcement agencies, most traces are performed for local law enforcement agencies. The trace request contains information pertaining to the identification of the firearm;30 the individual possessing or associated with the firearm, if known; recovery location; and the offense that brought the crime gun to the attention of law enforcement authorities.

²⁸ A "straw purchase" occurs when the actual buyer of a firearm uses another person, the "straw purchaser," to execute the paperwork necessary to purchase a firearm from an FFL. The "straw purchaser" violates the GCA by making a false statement with respect to information required to be kept in the FFL's records.

²⁹ Youth Crime Gun Interdiction Performance Report, Department of the Treasury, Bureau of Alcohol, Tobacco and Firearms, February 1999; and Gun Shows: Brady Checks and Crime Gun Traces, Department of the Treasury and Department of Justice, January 1999.

³⁰ A trace request identifies the firearm by serial number, firearm type, manufacturer or importer and caliber.

This data is entered into ATF's automated Firearms Tracing System (FTS) at the NTC. The NTC then conducts a trace by first checking the records of out-of-business FFLs, which are preserved separately on microfiche and accessed through an auxiliary indexing system of firearm serial numbers, and by checking multiple sales records. If these steps do not identify the first retail transaction, the NTC contacts the manufacturer or importer, and tracks the recovered crime gun through the distribution chain (wholesaler and retailer) to the retail dealer, requesting the dealer to examine his records to determine the identity of the first retail purchaser. While manufacturers and others in the distribution chain are aware of traces about which they are contacted, they are not currently informed about traces resolved by searches of the out-of-business records or multiple sales report information.

Results are sent back to the trace requester and entered into the FTS, where they are accessible by NTC personnel. They are also entered in On-Line LEAD, a daily extract from the FTS that can be used to find repeat sellers and buyers of crime guns. In November 1999, ATF extended access to On-Line LEAD to all ATF field offices, where the system can also be used by Federal, State and local firearms task forces.

The average time it takes at present for the NTC to complete a trace to the first retail purchaser is 11.4 days. It takes another one to three days for the trace information to be delivered by mail to the State or local agency requesting the trace. Urgent traces are handled in an expedited manner.

Access 2000: Electronic access to firearms industry records for tracing

In order to speed up and reduce the cost of tracing and to reduce its burden on the firearms industry, ATF has developed a computer program called Access 2000 for accessing manufacturer, wholesaler and importer information about firearms that are the subject of trace requests. ATF does not have access to

individual purchaser information. Access 2000 allows ATF to trace firearms from manufacturers and importers 24 hours a day, 7 days a week, because the manufacturer, wholesaler or importer downloads sales records into a computer on its premises that ATF can immediately access. It saves the licensee money because it does not have to make employees available to do traces. Currently, five firearms licensees have adopted this voluntary system, which shortens the trace time by an average of five days.³¹ Additional licensees are expected to participate.

The growth of the firearms tracing system

Until recently, law enforcement agencies did not routinely trace recovered firearms unless they needed the information to solve a particular crime. Beginning in 1993, pursuant to a Presidential directive to improve tracing of crime guns recovered by law enforcement and Federal-State efforts against illegal gun traffickers, ATF made a concerted effort to increase crime gun tracing and trafficking enforcement, and to demonstrate to State and local law enforcement agencies that crime gun trace information could supply valuable investigative and strategic information about illegal sources of firearms at the local level. The Department of Justice's Bureau of Justice Assistance also began to support training of State and local agencies in tracing firearms.

In 1994, Congress amended the GCA to require licensees to respond to ATF crime gun trace requests within 24 hours of being notified of the request. Previously, cooperation had been voluntary. In 1996, President Clinton directed ATF to strengthen crime gun tracing and enforcement efforts through the Youth Crime Gun Interdiction Initiative (YCGII), an enforcement program that includes commitments to trace all recovered crime guns in a particular jurisdiction and to provide standardized analysis of trace information for law enforcement. Seventeen cities participated in the first year and 38 cities are participating in FY 2000. Also, during

³¹ The licensees using Access 2000 are: RSR Wholesale; H&R, 1871; Smith & Wesson; Davidson Wholesale; and Taurus International Firearms.

the past five years, foreign countries began to ask the NTC to trace firearms in significant numbers.

As a result of all of these efforts, the number of firearms traced has steadily increased. In 1993, there were approximately 55,000 trace requests; in 1999, there were over 200,000, including over 11,000 trace requests from foreign countries.

Trace Analysis and the Identification of Firearms Traffickers

By 1990, some ATF field offices were developing methods of analyzing trace information to detect patterns in the local supply of crime guns. ATF, the Boston Police Department and academic researchers worked together in Boston to analyze traces of all recovered crime guns, not only maximizing the number of investigative leads to illegal suppliers, but also enabling law enforcement officials to determine an overall picture of the kind and sources of crime guns in their jurisdiction.³² The Boston tracing effort revealed that a surprising proportion of crime guns, especially those used by juveniles and youth, moved rapidly from a local retailer's shelf to recovery by law enforcement officials, an indicator of illegal trafficking known as short "time-to-crime."33

In 1997, the YCGII confirmed these basic findings for the 17 participating YCGII cities, concluding that firearms rapidly diverted from first retail sales at federally licensed gun dealers

to an illegal market accounted for between 30 percent and 54 percent of the firearms that police recovered from youth aged 18 to 24 in those cities, and from 22 percent to 43 percent of firearms recovered from juveniles. YCGII trace analysis also found that in 15 of the 17 communities, the majority or single largest supply of crime guns successfully traced came from retail sources within the State. Jersey City, N.J. and Washington, D.C. were the exceptions.³⁴

The systematic use of firearms tracing to identify licensees that are associated with diversion of firearms to the illegal market on a nation-wide basis began with a joint Northeastern University-ATF study published in 1995. The study's goal was to develop potential crime gun trafficking indicators. This study concluded that a very small percentage of licensees were associated with a high volume of the total number of crime guns traced in 1994 to active dealers, and affirmed time-to-crime as a potential indicator of firearms trafficking.³⁵

With substantially increased tracing by State and local law enforcement officials, as well as multiple sales and stolen gun reports, the trace information available to be analyzed in ATF's Firearms Tracing System eventually reached a sufficient level to strengthen significantly ATF's inspection program and to provide vital new support to ATF and State and local criminal investigations. ATF established the Crime Gun Analysis Branch (CGAB) in 1997 to support regulatory and criminal investigations of illegal trafficking activity and armed criminals, using

The Boston anti-trafficking strategy was part of the Boston Gun Project's Operation Ceasefire, developed by David M. Kennedy and supported by the Department of Justice's National Institute of Justice. See David M. Kennedy et. al., *Youth Violence in Boston: Gun Markets, Serious Youth Offenders, and a Use-Reduction Strategy,* 59 Law and Contemp. Probs. 147, 169-180 (1996).

³³ Time-to-crime is the time between the initial retail sale of a firearm by an FFL and its recovery as a crime gun or as the subject of a trace request. Time-to-crime of three years or less is considered an important trafficking indicator because it suggests that the firearm was rapidly diverted to the illegal market. Since identifying information, such as the original purchaser's address, is more likely to still be accurate, short time-to-crime traces generally offer the most productive investigative leads.

³⁴ Youth Crime Gun Interdiction Initiative, Crime Gun Trace Analysis Reports: The Illegal Youth Firearms Market in 17 Communities, Department of the Treasury, Bureau of Alcohol, Tobacco and Firearms, July 1997.

³⁵ Glenn L. Pierce, LeBaron Briggs, David A. Carlson, *The Identification of Patterns in Firearms Trafficking: Implications for Focused Enforcement Strategy*, Center for Criminal Justice Policy Research, College of Criminal Justice, Northeastern University, December 1995 (commissioned by ATF).

Table 12.

Sources of firearms trafficking identified in ATF illegal trafficking investigations involving youth and juveniles

Note: Since firearms may be trafficked along multiple channels, an investigation may be included in more than one category.

Source	Number	%
Firearms trafficked by straw purchaser or straw purchasing ring	330	50.9%
Trafficking in firearms stolen from FFL	134	20.7%
Trafficking in firearms by unregulated private sellers*	92	14.2%
Trafficking in firearms stolen from residence	88	13.6%
Trafficking in firearms at gun shows, flea markets, auctions,		
or in want ads and gun magazines	64	9.9%
Firearms trafficked by licensed dealer, including pawnbroker	41	6.3%
Street criminals buying and selling guns from unknown sources	26	4.0%
Trafficking in firearms stolen from common carrier	16	2.5%
Other sources (e.g. selling guns over internet, illegal pawning)	9	1.4%

^{*}as distinct from straw purchasers and other traffickers

Source: Youth Crime Gun Interdiction Initiative Performance Report, Department of the Treasury, Bureau of Alcohol, Tobacco and Firearms, February 1999.

analysis of crime gun traces, multiple sale and stolen gun reports and other information. In conjunction with Northeastern University, the CGAB began developing a series of trafficking indicators, including:

- multiple crime guns traced to an FFL or first retail purchaser;
- short time-to-crime for crime guns traced to an FFL or first retail purchaser;
- incomplete trace results, due to an unresponsive FFL or other causes:36
- significant or frequently reported firearms losses or thefts by an FFL;
- frequent multiple sales of handguns by an FFL or multiple purchases of firearms by a non-licensee, combined with crime gun traces;37 and
- · recovery of firearms with obliterated serial numbers.

New indicators continue to be developed by the CGAB and Northeastern University. For instance, the concentration of an FFL's crime gun traces in a particular geographic area in another State may be a useful indicator. While a trafficking problem can be suggested by these indicators, further information, which can be gathered through regulatory inspections and criminal investigations, is required to determine whether trafficking has actually occurred, what form it is taking and who is responsible.

Crime Gun Traces as Indicators of Illegal Trafficking

As stated above, crime gun traces do not necessarily indicate illegal activity by licensed dealers or their employees. Guns purchased from FFLs may have been unknowingly sold by the

³⁶ Trace results are incomplete when the firearm cannot be tracked from the manufacturer or importer to an individual retail purchaser. Multiple incomplete trace results are considered a trafficking indicator because they may indicate that (a) the firearm was stolen from interstate shipment (and thus never reached the retailer); (b) the receiving FFL is not telling the truth about not receiving the firearm; or (c) the shipping FFL is not telling the truth about who the FFL shipped the firearm to.

³⁷ ATF experience has shown that multiple sales or purchases are a significant trafficking indicator; crime guns recovered with obliterated serial numbers are frequently purchased in multiple sales.

Table 13 **Distribution of traces among current dealers, 1998**

	Number of traces to	Dealers		Traces		
	a dealer	Percent	Number	Percent	Number	
All Retail Dealers (Retail Gu	n					
Dealers and Pawnbrokers)	0 or more	100.0%	83,272			
	1 or more	14.3%	11,947	100.0%	55,990	
	2 or more	7.2%	6,056	89.5%	50,099	
	5 or more	2.7%	2.253	71.7%	40,139	
	10 or more	1.2%	1,020	57.4%	32,147	
	25 or more	0.4%	332	39.6%	22,168	
	50 or more	0.2%	132	27.2%	15,220	
Retail Gun Dealers	0 or more	100.0%	73,016			
	1 or more	11.8%	8,651	100.0%	40,809	
	2 or more	5.6%	4,114	88.2%	36,272	
	5 or more	2.8%	1,517	72.5%	29,599	
	10 or more	1.0%	713	59.7%	24,360	
	25 or more	0.3%	252	43.2%	17,630	
	50 or more	0.1%	99	30.4%	12,399	
Pawnbrokers	0 or more	100.0%	10,256			
	1 or more	32.1%	3,296	100.0%	15,181	
	2 or more	18.9%	1,942	91.1%	13,827	
	5 or more	7.2%	736	69.4%	10,540	
	10 or more	3.0%	307	51.3%	7,787	
	25 or more	0.8%	85	29.9%	4,638	
	50 or more	0.3%	33	18.6%	2,821	

Sources: Data, Bureau of Alcohol, Tobacco and Firearms; Tables prepared by Glenn L. Pierce, Northeastern University, College of Criminal Justice, Center for Criminal Justice Policy Research.

FFL to straw purchasers, resold by an innocent purchaser or by an illegal unlicensed dealer, otherwise distributed by traffickers in firearms, bought or stolen from FFLs or residences, or simply stolen from its legal owner. Nevertheless, when trafficking indicators are present, it is important to find out if the FFL or someone else is violating the law. This requires either a regulatory inspection or a criminal investigation. Table 12 shows a breakdown by trafficking channel of ATF illegal trafficking investigations involving youth and juveniles conducted between July 1996 and December 1998.³⁸

Over a quarter of these investigations were initiated based on crime gun trace information,

and many more of the investigations used tracing in the investigation.

Distribution of Crime Gun Traces Among Licensed Retail Dealers

A small number of licensed dealers account for a large proportion of the firearms traced. As Table 13 shows, in 1998, among all current dealers, 14 percent had one or more firearms traced to them in that year; about 32 percent of the pawnbrokers and about 12 percent of other retail dealers had a trace that year. Only 1.2 percent of dealers in 1998 were associated with 10 or more traces. These approximately 1,000 dealers accounted for well over 50 percent of

³⁸ Youth Crime Gun Interdiction Initiative Performance Report, Department of the Treasury, Bureau of Alcohol, Tobacco and Firearms, February 1999.

Table 14.

Traces and average time-to-crime, 1998^{a/}

More than half of all traces were of guns recovered by	Retail dealers with:			Traces t	Traces to retail dealers with:			
law enforcement —	1-9	10-24	25-49	50+	1-9	10-24 traces	25-49	50+
	traces	traces	traces	traces	traces	traces	traces	traces
Percen	ıt ^{b/}							
3 years or less after								
first retail purchase								
All retail dealers (retail gun								
dealers and pawnbrokers)	5.4 %	0.4%	0.1 %	0.1 %	18.8 %	8.5 %	6.3 %	15.9 %
Retail gun dealers	4.4	0.3	0.1	0.1	17.6	8.0	5.7	17.0
Pawnbrokers	13.2	1.0	0.3	0.2	22.1	9.9	7.7	13.2
More than 3 years after first								
retail purchase								
All retail dealers (retail gun								
dealers and pawnbrokers)	6.9 %	0.4 %	0.1 %	0.1 %	22.9 %	9.1 %	6.6 %	11.8 %
Retail gun dealers	5.7	0.3	0.1	0.1	21.6	8.6	7.3	14.2
Pawnbrokers	15.2	1.2	0.2	0.1	26.3	11.6	3.7	5.6
Number								
3 years or less after								
first retail purchase (retail gu dealers and pawnbrokers)	n							
All retail dealers	4,503	319	102	70	10,324	4,681	3,429	8,730
Retail gun dealers	3,170	218	68	47	7,009	3,195	2,273	6,746
Pawnbrokers	1,333	101	34	23	3,315	1,486	1,156	1,984
More than 3 years after first								
retail purchase								
All retail dealers (retail gun								
dealers and pawnbrokers)	5,666	354	101	62	12,559	5,161	3,462	6,490
Retail gun dealers	4,121	234	83	52	8,606	3,410	2,901	5,653
Pawnbrokers	1,545	120	18	10	3,953	1,751	561	837

Sources: Data, Bureau of Alcohol, Tobacco and Firearms; Tables prepared by Glenn L. Pierce, Northeastern University, College of Criminal Justice, Center for Criminal Justice Policy Research.

the traces to current retail dealers that year. About 330 dealers, a fraction of one percent, were associated with 25 or more traces and accounted for about 40 percent of the traces to current dealers in 1998.

Time-to-crime

Time-to-crime trace analysis enables law enforcement officials to focus on FFLs or buyers associated with newer crime guns. Because these guns are less likely to have changed hands frequently

^{a/} Gun traces without initial purchase data are excluded from these calculations.

Percentages are based on the total for each category. For dealers, denominators are 83,502 for all; 72,358 for retail dealers; and 10,144 for pawnbrokers. For traces, the denominators are 54,836 for all; 39,793 for retail dealers; and 15,043 for pawnbrokers.

before being used in a crime, their sources can more easily be identified. While the average time-to-crime for traced firearms is about 6 years, many traced firearms are recovered in three years or less. ATF found, for instance, that in 27 communities in 1998, up to half of all traced crime guns recovered from youth ages 18 to 24 were recovered in three years or less.³⁹ In 1998, there were nearly 480 active dealers with 10 or more crime guns with a time-to-crime of three years or less traced to them based on trace requests submitted that year, and there were 1,015 current dealers with five or more crime guns with a time-to-crime of three years or less traced to them.

Table 14 shows that there is a subset of current dealers that have both a high volume of traces and for which more than half of those traces had a time to crime of less than three years.

This particular indicator is a useful measure of the number of dealers whose guns move frequently and quickly end up in the wrong hands. It is a conservative measure, however, because while older crime guns may also have been trafficked or stolen, only the chain of ownership of new guns can be determined by a National Tracing Center trace, which stops at the first retail purchase. Many instances of trafficking cannot be investigated because of the NTC's inability to trace effectively secondhand firearms, whether they are sold by licensed or unlicensed sellers. Older businesses may have a relatively higher percentage of longer time-tocrime guns, simply because they have been in business for a longer period of time. Less than 50 percent of such establishments' traces may be fast time-to-crime traces, even if they sold a significant number of short time-to-crime guns.

Application of a combination of trafficking indicators, such as the volume of crime gun traces or traces with short time-to-crime, to the licensee population allows ATF to focus its limited resources on these dealers that are the source of guns used in crimes. As the method evolves and results in inspections and criminal investigations, more can be learned about the causes of these indicators and diversion from licensed retail dealers.

Limitations of the Firearms Tracing System

Approximately 200,000 trace requests were received in 1999. Until all crime guns are traced, the level of diversion of crime guns from FFLs to felons and other prohibited persons cannot be fully measured, and the illegal sources may remain unknown to law enforcement. In addition, not all trace requests result in the identification of the original licensed retail dealer or purchaser of the traced firearm. A firearms trace currently identifies the first retail dealer for approximately 60 percent of trace requests and the first retail purchaser for approximately 40 percent of trace requests. A number of factors, discussed below, prevent the tracing system from identifying the source of every crime gun traced.

• *Non-responsive dealers*. The firearms tracing system depends entirely on the accuracy and completeness of licensee records. Manufacturers, wholesalers and importers maintain records of the retail dealers that initially acquire the firearms for sale. Retail dealers are required to maintain the transaction records that link the make, model and firearms serial numbers with firearms purchasers. FFLs are required to respond to trace requests within 24 hours. If an FFL fails to respond, ATF inspectors must spend extra time seeking the information. Traces can be conducted in a timely manner and be completed only if FFLs keep proper records and cooperate with ATF trace requests. While most FFLs respond promptly to trace inquiries, some FFLs either totally disregard or refuse to comply with a request, others fail to respond within 24 hours and still others supply incorrect information. In 1999, there were approximately 50 active retail dealers who were either entirely non-responsive to a trace request, slow to respond to a trace request on at least three occasions or who gave incorrect information requiring an NTC re-check. Uncooperative FFLs

³⁹ Youth Crime Gun Interdiction Initiative, *Trace Analysis Reports: 27 Communities*, p.12, February 1999, Department of the Treasury, Bureau of Alcohol, Tobacco and Firearms.

- often fail to maintain accurate records or fulfill other statutory and regulatory responsibilities.
- Untraceable secondhand guns. Federal law does not require unlicensed sellers to preserve transfer records, nor are gun owners required to keep a record of the serial number of their firearms or to report lost or stolen firearms. It is generally impossible for a crime gun trace to identify purchasers beyond the initial retail buyer. The initial purchaser may have transferred the gun to a third party or it may have been stolen. To trace a gun beyond the first retail purchaser, law enforcement authorities must conduct an "investigative trace," using traditional investigative methods, such as interviews and use of informants. Investigative traces are extremely resource intensive and, because of the absence of records, often unsuccessful. For these reasons, ATF conducts investigative traces only in rare cases. Even though FFLs do maintain transaction records on firearms they sell secondhand, a regular crime gun trace cannot capture this information because no link exists between first and subsequent retail transactions. Since over half of ATF's trafficking investigations involve secondhand firearms, the fact that the tracing process is unable to capture sales of used firearms by FFLs and unlicensed sellers is a major problem.⁴⁰
- *Unreported firearms stolen in shipment.* Some traces cannot be completed because the firearm is lost or stolen while in transit between two licensees, and not reported as such to ATF. Current regulations do not specify whether the shipping or receiving licensee is responsible for reporting the theft or loss of a firearm while it is in

- transit. Interstate carriers are not required to report the theft or loss of firearms shipped in commerce. In Fiscal Year 1999, there were 1,290 crime gun traces in which the FFL claimed that it never received the firearm shipped to it.
- *Obliterated serial numbers*. The intentional obliteration of firearms serial numbers by traffickers and criminals poses a serious threat to the effectiveness of the firearms tracing system. Since serial numbers are the principal means by which firearms are identified, the obliteration of serial numbers make it difficult to trace recovered crime guns. ATF restores obliterated serial numbers at its three national firearms laboratories, and over the past two years has increased its efforts to train other law enforcement laboratories to restore obliterated serial numbers on crime guns. Due to the growing problem of obliterated serial numbers, on June 23, 1999, ATF issued a Notice of Proposed Rulemaking to impose marking requirements that would make it more difficult to obliterate serial numbers.41
- *Incomplete trace requests*. A significant fraction of trace requests cannot be completed because the trace submission from State and local law enforcement agencies does not contain adequate information. Reading serial numbers on imported firearms poses particular problems. ATF is working with State and local agencies to address this problem.
- Out-of-business records. Out-of-business FFLs are required to submit their records to the NTC. This permits the continued tracing of crime guns that have been sold by the out of business FFL. Many FFLs do

Youth Crime Gun Interdiction Initiative Performance Report, Appendix Table 7, Department of the Treasury, Bureau of Alcohol, Tobacco and Firearms, February 1999; and Gun Shows: Brady Background Checks and Crime Gun Traces, Appendix Table 6, Department of the Treasury and Department of Justice, January 1999. As part of the Youth Gun Crime Enforcement Act of 1999, the President proposed that licensees be required to submit to the NTC the serial numbers and other identifying information for used firearms taken into inventory. This would fill a major void in the tracing system. However, Congress has yet to act on this legislation.

⁴¹ Notice No. 877, 64 Fed. Reg. 33450 (1999). See Youth Crime Gun Interdiction Initiative Crime Gun Trace Analysis Reports: The Illegal Youth Firearms Markets in 27 Communities, Tables F2, Department of the Treasury, Bureau of Alcohol, Tobacco and Firearms, February 1999.

not comply with this requirement, necessitating follow-up efforts by ATF inspectors. The NTC uses a microfilm system to create an index of FFL and serial number for every firearm transaction in the out-ofbusiness records submitted by the FFL. While over 100 million firearms records have been indexed, over 300 million records are still in the process of being indexed and are, therefore, accessed for crime gun tracing purposes by manual searches. The approximately one quarter of crime gun trace requests that are currently resolved through searches of out-ofbusiness records could be completed more rapidly if all out-of-business records were indexed. ATF estimates that it will take at least two years to complete its ongoing process of imaging the additional out-ofbusiness records.

• *Untraceable older firearms*. A regulation enacted in 1958 required that all handguns and most rifles have serial numbers. Although many pre-1958 firearms were manufactured with serial numbers, some were not, and are, therefore, untraceable.

Guns Reported Lost and Stolen As Indicators of Illegal Trafficking

The accuracy of a dealer's inventory is critical to ATF's ability to trace crime guns. Pursuant to the Violent Crime Control and Law Enforcement Act of 1994, FFLs are required to report firearms lost and stolen from inventory to the NTC within 48 hours of theft or loss. This permits ATF to launch an immediate criminal investigation in order to arrest the thief, prevent potential use of the firearms in a crime or trafficking by the thief, and use the information as another indicator to establish priorities for compliance inspections. ATF has no authority

to require FFLs to take security measures, but can seek to determine whether firearms reported lost or stolen were accurately reported, or trafficked by the licensee or an employee of the licensee.

In 1998 and 1999, licensees filed reports on over 5,000 incidents, involving 27,287 lost or stolen firearms. These included the following types of incidents:

- Inventory errors, recordkeeping errors, and employee theft, accounting for approximately 39 percent of reported incidents and over 11,000 firearms.
- Burglary (breaking and entering during non-business hours), accounting for 21 percent of reported incidents, and nearly 11,000 firearms, an average of 10 per incident.
- Larceny (unlawful taking through fraud, deception or trickery), accounting for 38 percent of reported incidents and over 3,500 firearms.
- Robbery (unlawful taking by force/violence or threat of force/violence), accounting for only 2 percent of all reported incidents and about 1,000 firearms, an average of 11 per incident.

Among retail dealers, including pawnbrokers, inspected as part of a special ATF survey in 1998, over half had reported a firearm stolen at some point. Among those that had sold 50 or more firearms the previous year, 10 percent of pawnbrokers and 16 percent of other retail dealers had reported a theft since commencing business. Inventory inconsistencies were discovered at some time in the records of about 45 percent of the pawnbrokers, and nearly 20 percent of the other retail dealers that had sold 50 or more firearms the previous year.⁴²

The records of ATF inspections confirm that inventory errors are occurring at a high rate. During inspections conducted in 1999, 21,000 firearms were initially identified as missing from inventory. During the course of their work, inspectors verified firearms in inventory against the record books. This allowed corrections of the records to reduce the number of missing firearms to 5,700. Thus, inspectors corrected a total of over 15,000 inventory errors. Errors in inventory records are a serious problem because a firearm missing from inventory cannot be traced.

Another obstacle to effective regulation of retail dealers is the lack of reporting about thefts that take place in transit to a licensee's business premises. While ATF has long requested common carriers to report firearms thefts, they are not required to do so by law and only a few companies regularly file reports.⁴³ In 1998 and 1999, common carriers reported about 1,900 interstate thefts, involving over 3,700 firearms. It can be assumed that many more interstate thefts occur than are reported to ATF.

⁴² Snapshot 2000.

⁴³ As part of the Youth Gun Crime Enforcement Act of 1999, the President proposed that common carriers be required to report firearms thefts to ATF. However, Congress has yet to act on this legislation.

ENSURING COMPLIANCE BY LICENSED RETAIL DEALERS

ATF's goal is to maximize voluntary compliance by the firearms industry through education and partnerships. ATF strives to maintain a focused and fair regulatory enforcement program that disqualifies dealers that are in violation, and refers them for criminal investigation where appropriate. The development of trafficking indicators, principally indicators based on crime gun tracing, has fundamentally changed ATF's firearms regulatory program and allowed it to focus on those licensed retail dealers that are the source of crime guns. This section reports on ATF's regulatory enforcement program for licensed retail dealers.

Industry Education and Partnerships

To reduce the potential for violations by FFLs, including retail dealers, ATF conducts industry educational activities, sometimes in cooperation with law enforcement organizations or members of the firearms industry.

ATF inspectors regularly hold informational firearms seminars intended for licensed dealers. These meetings are generally held after a major change in the law or regulations results in changes in the recordkeeping or reporting requirements, and allow licensees to ask questions and meet inspectors. The seminars also inform inspectors about the issues facing dealers. Since the early 1980s, ATF has conducted seminars open to the industry and public. In fiscal year 1999, ATF inspectors conducted 155 firearms seminars. It also runs an informational booth at the firearms industry's annual Shooting, Hunting, and Outdoor Trade (SHOT) show.

ATF also provides a variety of instructional and informational materials to the industry. For example, in 1998, ATF developed and issued a publication aimed at assisting licensed dealers in reducing the number of firearms stolen from FFL inventory, which represent a source of supply to illegal gun traffickers. Titled *Safety and Security Information for Federal Firearms Licensees*, the manual provided advice for FFLs based on the investigation of thefts reported by licensees between September 1994 and December 1997. It urged dealers to evaluate their individual risk factors to determine how vulnerable they may be to thefts, implement and use basic security measures, and screen employees

carefully. ATF publishes and regularly updates a reference guide to Federal firearms regulations.⁴⁴

Current educational projects include an instructional videotape on compliance with the GCA, being developed with the International Association of Chiefs of Police (IACP) for distribution to retail firearms dealers.

Compliance Inspections and the Imposition of Penalties

Once a license is issued, ATF may inspect an FFL's inventory and records without a warrant to ensure compliance with the recordkeeping requirements of the GCA. Since 1986, however, the law has limited ATF to one such inspection during a 12-month period, absent consent of the licensee.

Inspectors check for a range of violations, including: falsification of records; knowingly selling firearms to prohibited or underage persons; missing firearms inventory; inventory and bound book discrepancies; handgun sales to out-of-state residents; noncompliance with Brady Act requirements; and unreported multiple sales of handguns. Compliance inspections also offer licensees an opportunity to ask questions regarding compliance with the provisions of the GCA.

Establishing whether there are firearms that cannot be accounted for by a licensee is a particularly labor intensive but critical component of compliance inspections. Unaccounted for firearms can indicate unreported theft, poor

⁴⁴ Federal Firearms Regulations Reference Guide, Department of the Treasury, Bureau of Alcohol, Tobacco and Firearms, 2000 (ATF P 5300.4 (01.00)).

record keeping or illegal trafficking. Inspectors seek to document discrepancies, and correct them when possible, since this reduces the quantity of firearms untraceable by law enforcement. Theft is a major concern; it involves a direct crime, and may also involve subsequent trafficking to prohibited persons.

Compliance inspections may also lead to administrative actions, penalties and criminal referrals. Depending on the severity and frequency of the violations, ATF will issue a warning letter; hold a warning conference with the dealer; strongly encourage the dealer to voluntarily surrender the license; deny license renewal, or initiate revocation procedures. A licensee who willfully violates the provisions of the GCA is subject to license revocation. With one exception related to certain violations of the Brady Act, ATF has no authority to suspend a firearms license or impose a civil fine for GCA violations. ATF's policy is that while honest errors should not be a basis for revocation, licensees who are unable or unwilling to meet their obligations cannot be allowed to continue in the business.

If the violations suggest that the FFL or its customers are engaged in illegal firearms activity, field inspectors may refer the matter to ATF special agents for possible criminal investigation. A recent ATF analysis shows that at least two percent of ATF's criminal trafficking investigations involving juveniles and youth are initiated because of regulatory referrals.⁴⁵ Criminal penalties for most recordkeeping violations by FFLs were reduced from felonies to misdemeanors by the 1986 Firearms Owners' Protection Act.

The Compliance Inspection Program: Focused Inspections

In October 1998, ATF initiated the current policy, referred to as focused inspections, which requires field division personnel to select licensees for inspection based on a range of indicators of potential firearms trafficking derived from the National Tracing Center (NTC) database. In addition to relying on NTC indicators, inspectors adhere to guidelines for addressing dealers who come to the attention of ATF locally, such as small volume licensed dealers with relatively high numbers of crime gun traces, and licensed dealers that special agents refer to inspectors. Inspectors also support specific firearms trafficking and Youth Crime Gun Interdiction Initiative investigations; and follow up on information required by the ATF Licensing Center and the NTC, including obtaining trace information and out-ofbusiness records that FFLs fail to submit.

In addition, the establishment of the NICS background check system by the FBI resulted in new ATF compliance responsibilities. ATF has been working with the FBI to include a NICS audit as part of compliance inspections, in order to ensure that the checks are done properly as part of the over-the-counter transaction, and that the NICS system is not being used for purposes other than firearms transactions.46

Results of Inspections

A random sample of inspections of retail licensees in 1998 showed numerous violations, although many were minor. Among all retail dealers, 45 percent of pawnbrokers, and 30 percent of other retail dealers were in violation of dealer requirements. Among gun dealers that had sold 50 or more guns the previous year, the level was higher, over half of retail dealers, and about 30 percent of pawnbrokers were in violation. Violations clearly warranting a follow-up inspection were found at between a quarter and a third of the dealers and pawnbrokers selling 50 or more guns the previous year. 47

30 February 2000

⁴⁵ Youth Crime Gun Interdiction Initiative Performance Report for the Senate and House Committees on Appropriations, Department of the Treasury, Bureau of Alcohol, Tobacco and Firearms, February 1999.

⁴⁶ Implementation of the Brady Law, Department of the Treasury, Bureau of Alcohol, Tobacco and Firearms, September 1999.

⁴⁷ Snapshot 2000.

Among all pawnbrokers, about a quarter had violations warranting a follow-up inspection, and, among all other retail dealers, about nine percent warranted a follow-up inspection.

A review of 1,700 compliance inspections conducted during FY 1999 reveals that about 400, slightly less than 25 percent, were cited for one or more violations. One or more of the following actions were taken concerning these cited licensees:

- License revocation: 13 (3 percent).
- License surrender, placed out-of-business, or denial of renewal: 75 (19 percent).
- Warning conferences: 35 (9 percent).
- Warning letters: 120 (30 percent).
- Re-call or Follow-up inspection (after one year) planned: 223 (56 percent).

Some dealers with a substantial number of crime gun traces and sales volume ranging from 6,000 to 15,000 firearms per year had no compliance problems; other dealers had gone out of business since the time of their last inspection or were the subjects of ATF criminal investigations. After one year has passed and

ATF is permitted to conduct a follow-up inspection, it will be possible to assess the rates of non-compliance for this group.

Coverage of Field Inspectors

Based on inspections conducted in FY1998, including the average time it took to complete an inspection of an FFL retail dealer, and assuming a licensee population of 100,000, it would take 2,600 full time inspectors to inspect all licensed retail dealers annually. A two-year cycle would require a staff of 1,300; a threeyear cycle would require 650 inspectors. While in the past the average inspection took approximately 10 to 20 hours to complete, under the focused inspection policy, which thoroughly addresses the trafficking indicators, the average inspection of an FFL retail dealer selected by firearms trafficking indicators takes approximately 60 to 100 hours to complete. The use of trafficking indicators to direct compliance inspection efforts should allow ATF to use its regulatory resources more efficiently and effectively to stop the diversion of firearms from licensed retail dealers to the illegal market.

February 2000 31

Appendix A

STATISTICAL TABLES RELATING TO FIREARMS COMMERCE

A.	Annua	al Firearms Commerce	
	A.1.1	Firearms Manufacturers' Shipments, 1899-1998	A-3
	A.1.2	Firearms Manufacturers' Exports, 1899-1998	A-4
	A.1.3	Firearms Imports, 1899-1999	A-5
	A.1.4	Firearms Importation Applications, FY 1986-1999	A-6
	A.2	Firearms and Ammunition Excise Tax Collections	A-7
	A.3	Producer Price Indices: Small Arms and Ammunition	A-8
В.	Firea	rms Weapons Regulated By The National Firearms Act (NFA)	
	B.1	National Firearms Act Application, Registration, Tax Revenues,	
		and Related Activities, 1979-1999	A-9
	B.2	National Firearms Act Transfer Applications, FY 1990-1999	A-10
	B.3	National Firearms Act Registered Weapons by State, FY 1999	A-11
	B.4	National Firearms Act Special Occupational Taxpayers, FY 1980-1999	A-12
	B.5	National Firearms Act Special Occupational Taxpayers (as of January 2000)	
		by State	A-13
C.	Feder	al Firearms Licensees (FFLs)	
	C.1	Federal Firearms Licensees (FFLs), Dealers and Pawnbrokers by State,	
		Number, and Rate per 100,000 Population	A-14
	C.2.1	Federal Firearms Licensees by State, FY 1997	A-15
	C.2.2	Federal Firearms Licensees by State, FY 1998	A-16
	C.2.3	Federal Firearms Licensees by State, FY 1999	A-17
	C.3	Federal Firearms Licensees Total, FY 1975-1999	A-18
	C.4.1	License Applications and Application Inspections, FY 1969-1989	A- 19
	C.4.2	License Applications and Application Inspections, FY 1990-1999	A-20
	C.5	Firearms Licensees and Compliance Inspections, FY 1969-1999	A-21
	C.6	Actions on Federal Firearms Licenses, FY 1975-1999	A-22
D.	Traces	s of Recovered Firearms to Retail Federal Firearms Licensees	
	D.1	Distribution of Traces Among Active Dealers, 1998	A-23
	D.2	Distribution of Traces for Guns with a Time-To-Crime of Three Years or Less	A-24
	D.3	Traces and Average Time-to-Crime, 1998	A-25

Note: Except as otherwise noted, dates refer to calendar years.

A-2 February 2000

Table A.1.1—Firearms Manufacturers' Shipments, 1899-1998

	Number of weapons in thousands					
Year	Total	Total	Handgu Pistols	ns Revolvers	Rifles	Shotguns
1899-1945	45,711	11,722		•••	20,651	13,338
1946	1,526	176	•••	•••	729	621
1947	2,070	257		•••	953	860
1948	2,610	427			1,170	1,013
1949	2,168	256			862	1,050
1950	2,432	261			847	1,324
1951	1,976	307	•••	•••	668	1,001
1952	1,818	398	•••	•••	541	948
1953	1,844	355	•••	•••	541	948
1954	1,471	327	•••	•••	437	707
1955	1,657	362	•••	•••	556	739
1956	1,835	451	•••	•••	554	830
1957	1,662	460	•••	•••	514	688
1958	1,377	440	•••	•••	406	531
1959	1,646	519	•••	•••	517	610
1960	1,508	475	•••	•••	469	564
1961	1,504	447	•••	•••	482	575
1962	1,551	431	•••	•••	529	591
1963	1,671	453	•••	•••	579	639
1964	1,950	491	•••	•••	713	746
1965	2,355	666	•••	•••	790	899
1966	2,526	700	•••	•••	850	976
1967	2,879	926	•••	•••	909	1,044
1968	3,514	1,259	•••	•••	1,100	1,155
1969	3,671	1,255	•••	•••	1,297	1,119
1970	3,733	1,394	•••	•••	1,195	1,144
1971	3,858	1,448	•••	•••	1,269	1,141
1972	4,617	1,805	•••	•••	1,677	1,135
1973 1974	4,842 5,623	1,734 1,715	•••	•••	1,837	1,271
1974	5,023 5,745	2,024	•••	•••	2,105 2,126	1,803 1,595
1976	5,282	1,833	•••	•••	2,120	1,393
1977	5,038	1,833	•••	•••	1,933	1,337
1977	4,861	1,887	•••	•••	1,788	1,223
1979	5,320	2,124	•••	•••	1,786	1,320
1980	5,645	2,370	 764	1,605	1,936	1,339
1981	5,374	2,537	835	1,702	1,681	1,156
1982	5,130	2,629	853	1,775	1,623	879
1983	4,036	1,967	734	1,233	1,110	960
1984	3,873	1,680	753	927	1,107	1,086
1985	3,460	1,550	707	844	1,141	770
1986	3,040	1,428	693	735	971	641
1987	3,523	1,659	964	695	1,006	858
1988	3,818	1,746	991	755	1,145	928
1989	4,374	2,031	1,403	629	1,407	936
1990	3,844	1,839	1,376	462	1,156	849
1991	3,550	1,838	1,381	457	883	828
1992	4,030	2,010	1,550	460	1,002	1,018
1993	5,130	2,825	2,272	553	1,160	1,145
1994	5,161	2,582	1,996	586	1,324	1,255
1995	4,228	1,723	1,195	528	1,332	1,174
1996	3,835	1,484	986	499	1,424	926
1997	3,574	1,407	1,036	370	1,251	916
1998	3,645	1,240	916	324	1,536	869
	,	,		-	,	

Source: Bureau of Alcohol, Tobacco and Firearms; Department of Justice, Bureau of Justice Statistics.

Table A.1.2—Firearms Manufacturers' Exports, 1899-1998

Number of weapons in thousands

	Number of weapons in thousands						
	_ ,	Handguns Handguns			- · · ·	-1	
Year	Total	Total	Pistols	Revolvers	Rifles	Shotguns	
1899-1945	3,684	1,723	•••	•••	1,073	888	
1946	123	57	•••	•••	36	30	
1947	167	78	•••	•••	49	40	
1948	210	98	•••	•••	61	51	
1949	175	82	•••	•••	51	42	
1950	196	92	•••	•••	57	47	
1951	158	74	•••	•••	46	38	
1952	146	68	•••	•••	43	35	
1953	148	69	•••	•••	43	36	
1954	118	55	•••	•••	34	29	
1955	133	62	•••	•••	39	32	
1956	148	69	•••	•••	43	36	
1957	134	63	•••	•••	39	32	
1958	111	52	•••	•••	32	27	
1959	133 121	62 57	•••	•••	39 35	32 29	
1960 1961	121	5 <i>1</i> 57	•••	•••	35 35	29 29	
1961	121	5 <i>1</i> 59	•••	•••	35 37	30	
1963	135	63	•••	•••	39	33	
1964	157	73	•••	•••	46	38	
1965	190	89	•••	•••	55	46	
1966	203	95	•••	•••	59	49	
1967	232	108	•••	•••	68	56	
1968	282	132	•••	•••	82	68	
1969	295	138	•••	•••	86	71	
1970	301	141	•••	•••	88	72	
1971	311	145		•••	91	75	
1972	372	174	•••	•••	108	90	
1973	279	95			124	60	
1974	337	100			147	90	
1975	421	173	•••	•••	148	100	
1976	482	202	•••		147	133	
1977	556	208	•••	•••	196	152	
1978	541	246		•••	162	133	
1979	515	224		•••	168	123	
1980	517	220	32	187	171	127	
1981	588	252	26	227	159	176	
1982	446	254	25	229	87	105	
1983	293	159	12	147	55	79	
1984	235	117	10	107	49	69	
1985	183	95	29	66	44	45	
1986	217	121	17	104	37	59	
1987	242	159	25	134	42	41	
1988	254	132	33	99	54	69	
1989	259	118	42	76	73	68	
1990	354	178	73	105	72	104	
1991	398	190	79	110	91	118	
1992	398	189	77	112	90	119	
1993	414	149	59	90	94	171	
1994	401	173	94	79	82	147	
1995	420	230	98	132	89	101	
1996	326	154	64	90	75	97	
1997	271	108	44	64	77	86	
1998	200	45	29	16	66	90	

Source: Bureau of Alcohol, Tobacco and Firearms.

A-4 February 2000

Table A.1.3—Firearms Imports, 1899-1999

Number of weapons in thousands

		Number of wea	of weapons in thousands			
	Total					
Year	Imported	Handguns	Rifles	Shotguns		
1899-1945	2,013	769	531	713		
1946	7	0	0	7 7		
1947	30	7	ő	23		
1948	50	17	4	29		
1949	36	7	5	24		
1950	63	17	14	32		
1951	110	41	24	45		
1952	139	56	27	56		
1953	155	61	13	81		
1954	143	50	11	82		
1955	171	67	15	89		
1956	214	84	38	92		
1957	318	78	130	110		
1958	370	79	198	93		
1959	528	130	269	129		
1960	655	128	402	125		
1961	533	115	310	108		
1962	516	168	231	117		
1963	562	223	219	120		
1964	574	253	182	139		
1965	766	347	245	174		
1966	996	513	291	192		
1967	1,208	747	239	222		
1968	1,784	1,240	263	281		
1969	889	406	197	286		
1970	855	280	219	356		
1971	1,156	337	253	566		
1972	1,038	440	178	420		
1973	859	248	189	422		
1974	1,113	408	175	530		
1975	793	312	169	312		
1976	918	345	139	434		
1977	751	253	184	314		
1978	1,040	272	278	490		
1979	886	271	257	358		
1980	754	299	182	273		
1981	689	306	200	184		
1982	665	333	175	157		
1983	838	411	228	199		
1984	773	342	213	219		
1985	697	229	271	197		
1986	701	231	269	201		
1987	1,064	342	414	308		
1988	1,276	622	283	372		
1989	1,008	440	293	274		
1990	844	449	204	192		
1991	721	293	311	116		
1992	2,847	982	1,423	442		
1993	3,043	1,205	1,593	246		
1994	1,881	915	848	118		
1995	1,103	706	261	136		
1996	882	491	263	128		
1997	939	474	359	106		
1998	1,000	532	249	219		
1999	892	308	198	386		

Source: Bureau of Alcohol, Tobacco and Firearms. Data prior to 1992 are for fiscal years; data after 1992 are calendar years; 1992 is a transition year with five quarters.

Table A.1.4—Firearms Importation Applications, FY 1986-1999

Fiscal			Applications for importation (Form 6) ^{a/} processed				
Year	Total	Importer	Military	Other	processed		
1986	19,793	7,728	9,434	2,631	6,201		
1987	18,022	7,833	8,059	2,130	6,347		
1988	17,513	7,711	7,680	2,122	7,174		
1989	18,437	7,950	8,293	2,194	10,713		
1990	19,248	8,292	8,696	2,260	12,319		
1991	21,483	8,098	10,973	2,412	9,024		
1992	19,805	7,960	9,222	2,623	7,124		
1993	16,458	7,591	6,282	2,585	9,299		
1994	14,298	6,704	4,570	3,024	7,650		
1995	10,649	5,267	2,834	2,548	6,211		
1996	11,527	6,340	2,792	2,395	8,857		
1997	11,752	8,288	2,069	1,395	9,798		
1998	13,019	8,767	2,715	1,536	10,647		
1999	12,776	9,505	2,235	1,036	15,043		

Source: Bureau of Alcohol, Tobacco and Firearms, Firearms, Explosives Imports System Database and Firearms and Explosives Imports Branch Log. Import applications are generally for more than one firearm at a time.

A-6 February 2000

^{a/} Form 6 (Application and Permit for Importation of Firearms, Ammunition and Implements of War) is both the application and permit to import firearms and ammunition. An importer completes Form 6 and sends it to ATF. If ATF approves the application, Form 6 becomes a permit to import the firearms or ammunition at issue.

Table A.2—Firearms and Ammunition Excise Tax Collections

		Dollars in t	housands	
Fiscal Year	Total	Pistols and revolvers	Other Firearms	Shells and cartridges
1983 a/	\$90,637	\$24,080	\$34,711	\$31,846
1984	\$87,665	\$22,011	\$37,276	\$28,378
1985	\$102,403	\$25,107	\$48,906	\$28,390
1986	\$98,362	\$23,433	\$39,037	\$35,892
1987	\$102,521	\$25,361	\$42,182	\$34,978
1988	\$114,064	\$29,074	\$48,867	\$36,123
1989	\$134,277	\$38,230	\$48,870	\$47,177
1990	\$137,409	\$42,015	\$61,402	\$33,992
1991	\$144,745	\$42,226	\$50,237	\$52,282
1992	\$140,608	\$41,760	\$45,697	\$53,151
1993	\$171,434	\$54,019	\$60,482	\$56,933
1994	\$213,966	\$68,533	\$75,637	\$69,796
1995	\$184,302	\$53,779	\$72,947	\$57,576
1996	\$157,816	\$38,649	\$72,422	\$46,745
1997 b/	\$149,090			
1998 b/	\$164,789			
1999 b/	\$187,977	•••	•••	

Source: Bureau of Alcohol, Tobacco and Firearms. The tax rate on the displayed categories is as follows: pistols and revolvers, 10% of sale price; firearms other than pistols and revolvers, 11% of sale price; shells and cartridges, 11% of sale price.

^{a/} From FY 1983-1990, the Internal Revenue Service collected excise taxes. ATF assumed the collection function in FY 1991.

b/ ATF no longer maintains these statistics by individual category.

Table A.3—Producer Price Indices: Small Arms and Ammunition

1947	Year	Small arms	Pistols and revolvers	Shotguns	Rifles, centerfire	Small arms ammunition	Pistol and revolver cartridges	PPI, Finished Consumer Goods (excluding food and energy)
1948 26.1 24.5 29.4 25.5 1950 27.7 24.6 31.2 28.4 1951 30.6 25.3 34.5 33.2 1952 29.2 25.8 32.3 33.2 1953 29.2 25.8 32.3 31.9 1954 29.3 26.1 32.3 33.6 1955 29.3 26.1 32.3 33.6 1955 29.3 26.1 32.3 33.6 1955 31.3 26.4 34.3 35.7 1957 32.9 27.0 36.0 36.5 1958 33.3 27.8 36.2 36.5 1959 33.5 28.0 36.3 35.5 1960 34.3 28.6 37.1 35.5 1961 35.0 29.4 37.7 37.5 1962 35.3 29.2 38.1 37.5 1963 35.3 29.2 38.2 37.9 1964 35.7 28.2 39.4 37.9 1965 36.3 28.3 40.0 39.5 1967 38.3 31.0 41.5 39.5 1968 40.3 36.6 42.3 41.0 1969 41.9 39.7 43.9 42.2 1971 45.5 48.7 47.4 1973 46.8 41.3 50.5 48.7 47.4 1974 45.0 40.5 49.5 48.8 40.2 1975 46.8 41.3 50.5 48.4 1977 57.3 50.5 48.7 47.4 1978 40.0 40.5 48.7 47.4 1979 44.0 40.5 48.7 47.4 1971 45.5 48.7 47.4 1973 46.8 41.3 50.5 48.7 47.4 1974 45.0 40.5 49.5 47.4 1975 46.4 57.1 69.6 67.5 60.6 1976 60.0 52.8 64.8 62.3 60.6 1977 64.4 57.1 69.6 67.5 60.6 1988 138.1 130.4 148.0 17.5 115.9 100.0 1989 153.6 138.4 162.2 162.8 133.4 114.9 128.8 1989 153.6 138.4 162.2 166.2 133.5 138.9 116.9 137.3 1999 153.6	1047		24.4					
1949						25.5		
1950 27.7 24.6 31.2 28.4								
1951 30.6 25.3 34.5 33.2 1953 29.2 25.8 32.3 31.9 1954 29.3 26.1 32.3 31.9 1955 29.3 26.1 32.3 31.9 1956 31.3 26.4 34.3 35.6 1957 32.9 27.0 36.0 36.5 1958 33.3 27.8 36.2 36.5 1959 33.5 28.0 36.3 35.7 1960 34.3 28.6 37.1 35.5 1961 35.0 29.4 37.7 37.5 1962 35.3 29.5 38.1 37.5 1963 35.3 29.5 38.1 37.5 1964 35.7 28.2 39.4 37.5 1965 36.3 29.3 34.0 39.5 1966 37.3 29.4 40.9 39.5 1967 38.3 31.0 41.5 39.4 1968 40.3 36.6 42.3 41.0 1969 41.9 39.7 43.9 42.2 1971 45.5 48.7 47.4 1973 46.8 41.3 50.5 48.4 1974 45.6 44.8 54.3 55.2 1975 64.4 57.1 69.6 67.5 1977 64.4 57.1 69.6 67.5 1977 64.4 57.1 69.6 67.5 1979 75.4 67.1 81.5 39.4 1971 45.5 48.7 47.4 1973 46.8 41.3 50.5 49.2 50.4 1974 50.8 44.8 54.3 53.2 55.5 1975 56.5 49.5 61.0 59.7 60.6 1977 64.4 57.1 69.6 67.5 67.3 1978 70.1 62.5 70.0 72.8 72.2 1979 75.4 67.1 81.5 80.5 78.8 1981 98.2 92.4 103.3 80.5 78.8 1981 98.2 92.4 103.3 100.9 100.0 1988 138.1 130.4 148.0 179.5 143.4 144.9 128.8 1989 1980 133.6 138.4 162.2 126.8 133.4 114.9 128.8 1980 133.6 138.4 162.2 126.8 133.4 114.9 128.8 1990 153.6 138.4 162.2 126.8 133.4 114.9 128.8 1991 160.1 142.2 166.2								
1953 29.2 25.8 32.3 31.9 1954 29.3 26.1 32.3 33.6 1955 29.3 26.4 34.3 35.7 1957 32.9 27.0 36.0 36.5 1958 33.3 27.8 36.2 36.5 1959 33.5 28.0 36.3 35.7 1960 34.3 28.6 37.1 35.5 1961 35.0 29.4 37.7 37.5 1962 35.3 29.5 38.1 37.5 1964 35.7 28.2 39.4 37.5 1965 36.3 29.3 40.0 39.5 1966 37.3 29.4 40.9 39.5 1967 38.3 31.0 41.5 39.4 1969 41.9 39.7 43.9 42.2 1971 45.5 48.7 47.4 1972 46.0 40.5 49.5 49.5 49.2 1974 50.8 44.8 54.3 53.2 50.4 1975 60.0 52.8 64.8 66.5 67.3 1980 87.3 80.0 92.3 88.7 87.8 1981 98.2 99.4 111.1 111.7 115.9 1982 100.0 100.0 100.0 100.0 1983 103.0 102.3 115.9 103.7 1996 11.5 11.5 10.0 1988 138.1 130.4 148.0 115.6 130.2 112.6 118.5 1989 140.7 315.6 138.4 140.1 115.9 105.7 1980 131.5 121.9 141.6 110.4 125.0 109.1 114.2 1981 108.0 102.3 109.9 103.7 1997 17.3 151.1 182.0 145.9 143.1 129.5 144.3 1997 177.3 151.1 182.0 145.9 143.1 129.5 144.3 1997 177.3 151.1 182.0 145.9 143.1 129.5 144.3 1997 177.3 151.1 182.0 145.9 143.1 129.5 144.3 1997 177.3 151.1 182.0 145.9 143.1 129.5 144.3 1997 177.3 151.1 182.0 145.9 143.1 129.5 144.3 1997 177.3 151.1 182.0 145.9 143.1 129.5 144.3 1997 177.3 151.1 182.0 145.9 143.1 129.5 144.3 1997 177.3 151.1 182.0 145.9 143.1 147.7								
1953 29.2 25.8 32.3 31.9 1954 29.3 26.1 32.3 33.6 1955 29.3 26.4 34.3 35.7 1957 32.9 27.0 36.0 36.5 1958 33.3 27.8 36.2 36.5 1959 33.5 28.0 36.3 35.7 1960 34.3 28.6 37.1 35.5 1961 35.0 29.4 37.7 37.5 1962 35.3 29.5 38.1 37.5 1964 35.7 28.2 39.4 37.5 1965 36.3 29.3 40.0 39.5 1966 37.3 29.4 40.9 39.5 1967 38.3 31.0 41.5 39.4 1969 41.9 39.7 43.9 42.2 1971 45.5 48.7 47.4 1972 46.0 40.5 49.5 49.5 49.2 1974 50.8 44.8 54.3 53.2 50.4 1975 60.0 52.8 64.8 66.5 67.3 1980 87.3 80.0 92.3 88.7 87.8 1981 98.2 99.4 111.1 111.7 115.9 1982 100.0 100.0 100.0 100.0 1983 103.0 102.3 115.9 103.7 1996 11.5 11.5 10.0 1988 138.1 130.4 148.0 115.6 130.2 112.6 118.5 1989 140.7 315.6 138.4 140.1 115.9 105.7 1980 131.5 121.9 141.6 110.4 125.0 109.1 114.2 1981 108.0 102.3 109.9 103.7 1997 17.3 151.1 182.0 145.9 143.1 129.5 144.3 1997 177.3 151.1 182.0 145.9 143.1 129.5 144.3 1997 177.3 151.1 182.0 145.9 143.1 129.5 144.3 1997 177.3 151.1 182.0 145.9 143.1 129.5 144.3 1997 177.3 151.1 182.0 145.9 143.1 129.5 144.3 1997 177.3 151.1 182.0 145.9 143.1 129.5 144.3 1997 177.3 151.1 182.0 145.9 143.1 129.5 144.3 1997 177.3 151.1 182.0 145.9 143.1 129.5 144.3 1997 177.3 151.1 182.0 145.9 143.1 147.7	1052	20.2	25.2	22.2		22.2		
1954 29.3 26.1 32.3 31.9 1955 29.3 26.1 32.3 33.6 1956 31.3 26.4 34.3 35.7 1957 32.9 27.0 36.0 36.5 1958 33.3 27.8 36.2 36.5 1959 33.5 28.0 36.3 35.7 1960 34.3 28.6 37.1 35.5 1961 35.0 29.4 37.7 37.5 1963 35.3 29.2 38.1 37.5 1964 35.7 28.2 39.4 37.9 1965 36.3 28.3 40.0 39.5 1965 36.3 28.3 40.0 39.5 1966 37.3 29.4 40.9 39.5 1967 38.3 31.0 41.5 39.4 1968 40.3 36.6 42.3 41.0 1970 43.7 45.8 46.2 1971 45.5 48.7 47.4 1972 46.0 40.5 49.5 49.5 48.4 1973 46.8 41.3 50.5 48.7 47.4 1974 50.8 44.8 54.3 53.2 55.5 1975 56.5 49.5 61.0 59.7 60.6 1976 60.0 52.8 64.8 62.3 67.3 1981 98.2 92.4 103.3 96.9 94.6 1983 103.0 102.3 11.1 11.5 11.5 1988 138.1 130.4 148.0 115.6 110.4 125.0 109.1 114 111.7 115.9 72.2 1989 153.6 138.4 162.2 105.8 126.3 100.8 111.1 1987 131.5 121.9 141.6 110.4 125.0 109.1 114.2 1988 138.1 130.4 148.0 115.6 130.2 112.6 118.5 1999 153.6 138.4 162.2 105.8 126.3 100.8 111.1 1987 131.5 121.9 141.6 110.4 125.0 109.1 114.2 1988 138.1 130.4 148.0 115.6 130.2 112.6 118.5 1991 162.6 142.6 167.2 132.6 138.3 119.0 137.3 1992 162.6 142.6 167.2 132.6 138.3 149.0 137.3 1991 177.3 151.1 182.0 143.4 144.3 133.6 141.9 1997 177.3 151.1 182.0 143.5 144.1 130.8 147.7								
1955 29,3 26,1 32,3 33,6 1956 31,3 26,4 34,3 35,7 1957 32,9 27,0 36,0 36,5 1958 33,3 27,8 36,2 36,5 1959 33,5 28,0 36,3 35,5 1960 34,3 28,6 37,1 35,5 1961 35,0 29,4 37,7 37,5 1962 35,3 29,5 38,1 37,5 1963 35,3 29,2 38,2 37,5 1964 35,7 28,2 39,4 37,5 1965 36,3 28,3 40,0 39,5 1966 37,3 29,4 40,9 39,5 1967 38,3 31,0 41,5 39,4 1969 41,9 39,7 43,9 42,2 1971 45,5 48,7 47,4 1972 46,0 40,5 49,5 48,4 1973 46,8 41,3 50,5 48,4 1974 50,8 44,8 54,3 53,2 1975 50,5 49,5 61,0 1976 60,0 52,8 64,8 62,3 1978 70,1 62,5 76,0 1980 87,3 80,0 92,3 1981 98,2 92,4 103,3 1981 11,4 11,7 115,9 1983 130,0 100,0 100,0 1984 111,4 111,7 115,9 1985 138,1 130,4 148,0 115,6 130,2 112,6 118,5 1999 153,6 138,4 162,2 126,8 133,4 114,9 128,8 1991 140,2 145,4 170,9 133,7 140,3 147,7 1997 177,3 151,1 184,0 175,5 143,1 129,5 144,3 1997 177,3 151,1 184,0 175,5 148,3 142,8 129,4 145,1 1998 180,2 156,2 188,0 153,5 144,1 130,8 147,7								
1956 31.3 26.4 34.3 35.7 1957 32.9 27.0 36.0 36.5 1958 33.3 27.8 36.2 36.5 1959 33.5 28.0 36.3 35.7 1960 34.3 28.6 37.1 35.5 1961 35.0 29.4 37.7 37.5 1962 35.3 29.5 38.1 37.5 1963 35.3 29.2 38.2 37.5 1964 35.7 28.2 39.4 37.9 1965 36.3 28.3 40.0 39.5 1966 37.3 29.4 40.9 39.5 1967 38.3 31.0 41.5 39.4 1968 40.3 36.6 42.3 41.0 1969 41.9 39.7 43.9 42.2 1970 43.7 45.8 46.2 1971 45.5 48.7 47.4 1973 46.8 41.3 50.5 49.2 1974 50.8 44.8 54.3 53.2 1975 56.5 49.5 61.0 59.7 1976 60.0 52.8 64.8 62.3 1977 64.4 57.1 69.6 67.5 1978 70.1 62.5 76.0 72.8 1979 75.4 67.1 81.5 80.5 1980 87.3 80.0 92.3 88.7 87.8 1981 98.2 92.4 103.3 96.9 1983 13.5 121.9 141.6 110.4 125.0 109.1 1984 111.4 111.7 115.9 1988 138.1 130.4 148.0 115.6 130.2 112.6 118.5 1989 146.7 135.4 157.1 120.5 136.4 114.9 128.8 1980 13.6 138.4 130.4 148.0 115.6 130.2 112.6 118.5 1989 146.7 135.4 157.1 120.5 136.4 114.9 128.8 1990 153.6 138.4 162.2 126.8 133.4 114.9 128.8 1991 160.1 142.2 166.2 131.7 138.9 116.9 133.7 1992 162.6 142.6 167.2 132.6 138.3 119.0 137.3 1993 165.9 143.9 170.9 135.9 139.5 120.3 138.6 1994 170.2 145.4 170.9 135.5 144.1 130.8 147.7								
1958 33.3 27.8 36.2 36.5 1960 34.3 28.6 37.1 35.5 1961 35.0 29.4 37.7 37.5 1962 35.3 29.5 38.1 37.5 1963 35.3 29.2 38.2 37.5 1964 35.7 28.2 39.4 37.9 1965 36.3 28.3 40.0 39.5 1966 37.3 29.4 40.9 39.5 1967 38.3 31.0 41.5 39.4 1968 40.3 36.6 42.3 41.0 1969 41.9 39.7 43.9 42.2 1970 43.7 45.8 46.2 1971 45.5 48.7 47.4 1972 46.0 40.5 49.5 48.4 1973 46.8 41.3 50.5 48.4 1974 50.8 44.8 54.3 53.2 50.4 1975 56.5 49.5 61.0 59.7 60.6 1976 60.0 52.8 64.8 62.3 72.2 1977 64.4 57.1 69.6 67.5 67.3 1978 70.1 62.5 76.0 72.8 72.2 1988 87.3 80.0 92.3 88.7 87.8 1981 98.2 92.4 103.3 96.9 94.6 1983 103.0 102.3 100.0 1984 111.4 111.7 100.0 1985 119.8 112.8 112.8 12.6 100.8 1987 131.5 121.9 141.6 110.4 125.0 109.1 114.2 1988 138.1 130.4 148.0 115.6 130.2 112.6 118.5 1989 146.7 135.4 157.1 120.5 136.4 114.3 124.0 1991 162.6 142.6 167.2 132.6 138.3 119.0 137.3 1992 162.6 142.6 167.2 132.6 138.3 119.0 137.3 1993 165.9 143.9 170.9 135.9 139.5 120.3 138.6 1994 170.2 145.4 176.9 139.7 140.3 127.7 139.0 1995 173.1 148.0 179.5 135.5 144.1 130.8 147.7		31.3	26.4	34.3				•••
1958 33.3 27.8 36.2 36.5 1960 34.3 28.6 37.1 35.5 1961 35.0 29.4 37.7 37.5 1962 35.3 29.5 38.1 37.5 1963 35.3 29.2 38.2 37.5 1964 35.7 28.2 39.4 37.9 1965 36.3 28.3 40.0 39.5 1966 37.3 29.4 40.9 39.5 1967 38.3 31.0 41.5 39.4 1968 40.3 36.6 42.3 41.0 1969 41.9 39.7 43.9 42.2 1970 43.7 45.8 46.2 1971 45.5 48.7 47.4 1972 46.0 40.5 49.5 48.4 1973 46.8 41.3 50.5 48.4 1974 50.8 44.8 54.3 53.2 50.4 1975 56.5 49.5 61.0 59.7 60.6 1976 60.0 52.8 64.8 62.3 72.2 1977 64.4 57.1 69.6 67.5 67.3 1978 70.1 62.5 76.0 72.8 72.2 1988 87.3 80.0 92.3 88.7 87.8 1981 98.2 92.4 103.3 96.9 94.6 1983 103.0 102.3 100.0 1984 111.4 111.7 100.0 1985 119.8 112.8 112.8 12.6 100.8 1987 131.5 121.9 141.6 110.4 125.0 109.1 114.2 1988 138.1 130.4 148.0 115.6 130.2 112.6 118.5 1989 146.7 135.4 157.1 120.5 136.4 114.3 124.0 1991 162.6 142.6 167.2 132.6 138.3 119.0 137.3 1992 162.6 142.6 167.2 132.6 138.3 119.0 137.3 1993 165.9 143.9 170.9 135.9 139.5 120.3 138.6 1994 170.2 145.4 176.9 139.7 140.3 127.7 139.0 1995 173.1 148.0 179.5 135.5 144.1 130.8 147.7	1957	32 9	27.0	36.0		36.5		
1959								
1960								
1961 35.0 29.4 37.7 37.5 1962 35.3 29.5 38.1 37.5 1964 35.7 28.2 39.4 37.9 1965 36.3 28.3 40.0 39.5 1966 37.3 29.4 40.9 39.5 1967 38.3 31.0 41.5 39.4 1968 40.3 36.6 42.3 41.0 1969 41.9 39.7 43.9 42.2 1970 43.7 48.8 46.2 1971 45.5 48.7 47.4 1972 46.0 40.5 49.5 48.4 1973 46.8 41.3 50.5 49.2 50.4 1974 50.8 44.8 54.3 53.2 55.5 1975 56.5 49.5 61.0 59.7 60.6 1976 60.0 52.8 64.8 62.3 63.7 1977 64.4 57.1 69.6 67.5 67.3 1978 70.1 62.5 76.0 72.8 72.2 1979 75.4 67.1 81.5 80.5 88.8 1981 98.2 92.4 103.3 96.9 94.6 1982 100.0 100.0 100.0 100.0 1983 103.0 102.3 115.9 105.7 1986 125.5 116.4 136.2 105.8 126.3 100.8 111.1 1987 131.5 121.9 141.6 110.4 125.0 109.1 114.2 1988 138.1 130.4 148.0 115.6 130.2 112.6 118.5 1999 146.7 135.4 157.1 120.5 136.4 114.3 124.0 1990 153.6 138.4 162.2 126.8 133.4 114.9 128.8 1991 160.1 142.2 166.2 131.7 138.9 116.9 133.7 1992 162.6 142.6 167.2 132.6 138.3 119.0 137.3 1994 170.2 145.4 170.9 135.7 144.3 129.5 144.3 1997 177.3 151.1 184.2 148.3 142.8 129.4 145.1 1997 177.3 151.1 184.2 148.3 142.8 129.4 145.7 1998 180.2 156.2 188.0 153.5 144.1 130.8 147.7								
1963 35.3 29.2 38.2 37.5 1965 36.3 28.3 40.0 39.5 1966 37.3 29.4 40.9 39.5 1967 38.3 31.0 41.5 39.4 1968 40.3 36.6 42.3 41.0 1969 41.9 39.7 43.9 42.2 1971 45.5 48.7 47.4 1971 45.5 48.7 47.4 1971 45.5 48.7 47.4 1971 45.5 48.7 47.4 1972 46.0 40.5 49.5 <t< td=""><td>1961</td><td>35.0</td><td>29.4</td><td>37.7</td><td>•••</td><td>37.5</td><td>•••</td><td>•••</td></t<>	1961	35.0	29.4	37.7	•••	37.5	•••	•••
1963 35.3 29.2 38.2 37.5 1965 36.3 28.3 40.0 39.5 1966 37.3 29.4 40.9 39.5 1967 38.3 31.0 41.5 39.4 1968 40.3 36.6 42.3 41.0 1969 41.9 39.7 43.9 42.2 1971 45.5 48.7 47.4 1971 45.5 48.7 47.4 1971 45.5 48.7 47.4 1971 45.5 48.7 47.4 1972 46.0 40.5 49.5 <t< td=""><td>1962</td><td>35 3</td><td>29 5</td><td>38 1</td><td></td><td>37 5</td><td></td><td></td></t<>	1962	35 3	29 5	38 1		37 5		
1964 35.7 28.2 39.4 37.9 1966 37.3 29.4 40.9 39.5 1967 38.3 31.0 41.5 39.4 1968 40.3 36.6 42.3 41.0 1969 41.9 39.7 43.9 42.2 1970 43.7 45.8 46.2 1971 45.5 48.7 47.4 1972 46.0 40.5 49.5 48.4 1973 46.8 41.3 50.5 48.4 1973 46.8 41.3 50.5 48.4 1975 56.5 49.5 61.0								
1965 36.3 28.3 40.0 39.5 1966 37.3 29.4 40.9 39.5 1968 40.3 36.6 42.3 41.0 1969 41.9 39.7 43.9 42.2 1970 43.7 45.8 46.2 1971 45.5 48.7 47.4 1972 46.0 40.5 49.5 48.4 1973 46.8 41.3 50.5 49.2 50.4 1974 50.8 44.8 54.3 53.2 55.5 1975 56.5 59.5 61.0 59.7 60.6 1976 60.0 52.8 64.8								
1967 38.3 31.0 41.5 39.4 1968 40.3 36.6 42.3 41.0 1970 43.7 45.8 46.2 1971 45.5 48.7 47.4 1972 46.0 40.5 49.5 48.4 1973 46.8 41.3 50.5 49.2 50.4 1974 50.8 44.8 54.3 53.2 55.5 1975 56.5 49.5 61.0 59.7 60.6 1976 60.0 52.8 64.8 62.3 63.7 1977 64.4 57.1 69.6 67.5 67.3 1978 70.1 62.5 76.0			28.3			39.5		
1968 40.3 36.6 42.3 41.0 1969 41.9 39.7 43.9 42.2 1970 43.7 45.8 46.2 1971 45.5 48.7 47.4 1972 46.0 40.5 49.5 48.4 1973 46.8 41.3 50.5 49.2 50.4 1974 50.8 44.8 54.3 53.2 55.5 1975 56.5 49.5 61.0 59.7 60.6 1976 60.0 52.8 64.8 62.3 63.7 1977 64.4 57.1 69.6 67.5 67.3 1978 70.1 62.5 76.0	1966	37.3	29.4	40.9		39.5	•••	•••
1968 40.3 36.6 42.3 41.0 1969 41.9 39.7 43.9 42.2 1970 43.7 45.8 46.2 1971 45.5 48.7 47.4 1972 46.0 40.5 49.5 48.4 1973 46.8 41.3 50.5 49.2 50.4 1974 50.8 44.8 54.3 53.2 55.5 1975 56.5 49.5 61.0 59.7 60.6 1976 60.0 52.8 64.8 62.3 63.7 1977 64.4 57.1 69.6 67.5 67.3 1978 70.1 62.5 76.0	1967	38.3	31.0	41.5		39.4		
1969 41.9 39.7 43.9 42.2 1970 43.7 45.8 46.2 1971 45.5 48.7 47.4 1973 46.8 41.3 50.5 49.2 50.4 1974 50.8 44.8 54.3 53.2 55.5 1975 56.5 49.5 61.0 59.7 60.6 1976 60.0 52.8 64.8 62.3 63.7 1977 64.4 57.1 69.6 67.5 67.3 1978 70.1 62.5 76.0 72.8 72.2 1979 75.4 67.1 81.5 80.5 87.8 1980 87.3 80.0 92.3								
1970 43.7 45.8 46.2 1971 45.5 48.7 47.4 1972 46.0 40.5 49.5 48.4 1973 46.8 41.3 50.5 49.2 50.4 1974 50.8 44.8 54.3 53.2 55.5 1975 56.5 49.5 61.0 59.7 60.6 1976 60.0 52.8 64.8 62.3 63.7 1977 64.4 57.1 69.6 67.5 67.3 1978 70.1 62.5 76.0 72.8 72.2 1979 75.4 67.1 81.5 80.5 78.8 1980 87.3 80.0 92.3								
1972 46.0 40.5 49.5 48.4 1973 46.8 41.3 50.5 49.2 50.4 1974 50.8 44.8 54.3 53.2 55.5 1975 56.5 49.5 61.0 59.7 60.6 1976 60.0 52.8 64.8 62.3 63.7 1977 64.4 57.1 69.6 67.5 67.3 1978 70.1 62.5 76.0 72.8 72.2 1979 75.4 67.1 81.5 80.5 78.8 1980 87.3 80.0 92.3 88.7 87.8 1981 98.2 92.4 103.3 100.0 100.0 100.0 100.0 1						46.2		•••
1973 46.8 41.3 50.5 49.2 50.4 1974 50.8 44.8 54.3 53.2 55.5 1975 56.5 49.5 61.0 59.7 60.6 1976 60.0 52.8 64.8 62.3 63.7 1977 64.4 57.1 69.6 67.5 63.7 1978 70.1 62.5 76.0 72.8 72.2 1979 75.4 67.1 81.5 80.5 78.8 1980 87.3 80.0 92.3 88.7 87.8 1981 98.2 92.4 103.3 96.9 94.6 1982 100.0 100.0 100.0 100.0 100.0 1983 103.0 102.3 <t< td=""><td>1971</td><td>45.5</td><td></td><td>48.7</td><td>•••</td><td>47.4</td><td>•••</td><td>•••</td></t<>	1971	45.5		48.7	•••	47.4	•••	•••
1973 46.8 41.3 50.5 49.2 50.4 1974 50.8 44.8 54.3 53.2 55.5 1975 56.5 49.5 61.0 59.7 60.6 1976 60.0 52.8 64.8 62.3 63.7 1977 64.4 57.1 69.6 67.5 63.7 1978 70.1 62.5 76.0 72.8 72.2 1979 75.4 67.1 81.5 80.5 78.8 1980 87.3 80.0 92.3 88.7 87.8 1981 98.2 92.4 103.3 96.9 94.6 1982 100.0 100.0 100.0 100.0 100.0 1983 103.0 102.3 <t< td=""><td>1972</td><td>46.0</td><td>40.5</td><td>49.5</td><td></td><td>48.4</td><td></td><td></td></t<>	1972	46.0	40.5	49.5		48.4		
1975 56.5 49.5 61.0 59.7 60.6 1976 60.0 52.8 64.8 62.3 63.7 1977 64.4 57.1 69.6 67.5 67.3 1978 70.1 62.5 76.0 72.8 72.2 1979 75.4 67.1 81.5 80.5 78.8 1980 87.3 80.0 92.3 88.7 87.8 1981 98.2 92.4 103.3 96.9 94.6 1982 100.0 100.0 100.0 100.0 1983 103.0 102.3 109.9 103.1 1984 111.4 111.7 115.9 105.7 1985 119.8 112.8								
1976 60.0 52.8 64.8 62.3 63.7 1977 64.4 57.1 69.6 67.5 67.3 1978 70.1 62.5 76.0 72.8 72.2 1979 75.4 67.1 81.5 80.5 78.8 1980 87.3 80.0 92.3 88.7 87.8 1981 98.2 92.4 103.3 96.9 94.6 1982 100.0 100.0 100.0 100.0 1983 103.0 102.3 115.9 103.1 1984 111.4 111.7 115.9 105.7 1985 119.8 112.8 123.6 108.4 1986 125.5 116.4 136.2			44.8	54.3		53.2		55.5
1977 64.4 57.1 69.6 67.5 67.3 1978 70.1 62.5 76.0 72.8 72.2 1979 75.4 67.1 81.5 80.5 78.8 1980 87.3 80.0 92.3 88.7 87.8 1981 98.2 92.4 103.3 96.9 94.6 1982 100.0 100.0 100.0 100.0 1983 103.0 102.3 109.9 103.1 1984 111.4 111.7 115.9 105.7 1985 119.8 112.8 123.6 108.4 1986 125.5 116.4 136.2 105.8 126.3 100.8 111.1 1987 131.5 121.9 141					•••		•••	
1978 70.1 62.5 76.0 72.8 72.2 1979 75.4 67.1 81.5 80.5 78.8 1980 87.3 80.0 92.3 88.7 87.8 1981 98.2 92.4 103.3 96.9 94.6 1982 100.0 100.0 100.0 100.0 1983 103.0 102.3 109.9 103.1 1984 111.4 111.7 115.9 105.7 1985 119.8 112.8 123.6 108.4 1986 125.5 116.4 136.2 105.8 126.3 100.8 111.1 1987 131.5 121.9 141.6 110.4 125.0 109.1 114.2 1988 138.1 130.4	1976	60.0	52.8	64.8	•••	62.3	•••	63.7
1978 70.1 62.5 76.0 72.8 72.2 1979 75.4 67.1 81.5 80.5 78.8 1980 87.3 80.0 92.3 88.7 87.8 1981 98.2 92.4 103.3 96.9 94.6 1982 100.0 100.0 100.0 100.0 1983 103.0 102.3 109.9 103.1 1984 111.4 111.7 115.9 105.7 1985 119.8 112.8 123.6 108.4 1986 125.5 116.4 136.2 105.8 126.3 100.8 111.1 1987 131.5 121.9 141.6 110.4 125.0 109.1 114.2 1988 138.1 130.4	1977	64.4	57.1	69.6		67.5		67.3
1980 87.3 80.0 92.3 88.7 87.8 1981 98.2 92.4 103.3 96.9 94.6 1982 100.0 100.0 100.0 100.0 1983 103.0 102.3 109.9 103.1 1984 111.4 111.7 115.9 105.7 1985 119.8 112.8 123.6 108.4 1986 125.5 116.4 136.2 105.8 126.3 100.8 111.1 1987 131.5 121.9 141.6 110.4 125.0 109.1 114.2 1988 138.1 130.4 148.0 115.6 130.2 112.6 118.5 1989 146.7 135.4 157.1 120.5 136.4 114.3 124.0 1990 153.6 138.4 162.2 126.8 133.4 114.9 128.8 1991	1978	70.1	62.5					
1981 98.2 92.4 103.3 96.9 94.6 1982 100.0 100.0 100.0 100.0 1983 103.0 102.3 109.9 103.1 1984 111.4 111.7 115.9 105.7 1985 119.8 112.8 123.6 108.4 1986 125.5 116.4 136.2 105.8 126.3 100.8 111.1 1987 131.5 121.9 141.6 110.4 125.0 109.1 114.2 1988 138.1 130.4 148.0 115.6 130.2 112.6 118.5 1989 146.7 135.4 157.1 120.5 136.4 114.3 124.0 1990 153.6 138.4 162.2 126.8 133.4 114.9 128.8 1991 160.1 142.2 166.2 131.7 138.9 116.9 133.7 1								
1982 100.0 100.0 100.0 100.0 1983 103.0 102.3 109.9 103.1 1984 111.4 111.7 115.9 105.7 1985 119.8 112.8 123.6 108.4 1986 125.5 116.4 136.2 105.8 126.3 100.8 111.1 1987 131.5 121.9 141.6 110.4 125.0 109.1 114.2 1988 138.1 130.4 148.0 115.6 130.2 112.6 118.5 1989 146.7 135.4 157.1 120.5 136.4 114.3 124.0 1990 153.6 138.4 162.2 126.8 133.4 114.9 128.8 1991 160.1 142.2 166.2 131.7 138.9 116.9 133.7 1992 162.6 142					•••			
1983 103.0 102.3 109.9 103.1 1984 111.4 111.7 115.9 105.7 1985 119.8 112.8 123.6 108.4 1986 125.5 116.4 136.2 105.8 126.3 100.8 111.1 1987 131.5 121.9 141.6 110.4 125.0 109.1 114.2 1988 138.1 130.4 148.0 115.6 130.2 112.6 118.5 1989 146.7 135.4 157.1 120.5 136.4 114.3 124.0 1990 153.6 138.4 162.2 126.8 133.4 114.9 128.8 1991 160.1 142.2 166.2 131.7 138.9 116.9 133.7 1992 162.6 142.6 167.2 132.6 138.3 119.0 137.3 1993 165.9 143.9 170.9 135.9 139.5 120.3 138.6 <t< td=""><td>1981</td><td>98.2</td><td>92.4</td><td>103.3</td><td>•••</td><td>96.9</td><td>•••</td><td>94.6</td></t<>	1981	98.2	92.4	103.3	•••	96.9	•••	94.6
1984 111.4 111.7 115.9 105.7 1985 119.8 112.8 123.6 108.4 1986 125.5 116.4 136.2 105.8 126.3 100.8 111.1 1987 131.5 121.9 141.6 110.4 125.0 109.1 114.2 1988 138.1 130.4 148.0 115.6 130.2 112.6 118.5 1989 146.7 135.4 157.1 120.5 136.4 114.3 124.0 1990 153.6 138.4 162.2 126.8 133.4 114.9 128.8 1991 160.1 142.2 166.2 131.7 138.9 116.9 133.7 1992 162.6 142.6 167.2 132.6 138.3 119.0 137.3 1993 165.9 143.9 170.9 135.9 139.5 120.3 138.6 1994	1982	100.0	100.0			100.0		100.0
1985 119.8 112.8 1 123.6 108.4 1986 125.5 116.4 136.2 105.8 126.3 100.8 111.1 1987 131.5 121.9 141.6 110.4 125.0 109.1 114.2 1988 138.1 130.4 148.0 115.6 130.2 112.6 118.5 1989 146.7 135.4 157.1 120.5 136.4 114.3 124.0 1990 153.6 138.4 162.2 126.8 133.4 114.9 128.8 1991 160.1 142.2 166.2 131.7 138.9 116.9 133.7 1992 162.6 142.6 167.2 132.6 138.3 119.0 137.3 1993 165.9 143.9 170.9 135.9 139.5 120.3 138.6 1994 170.2 145.4 176.9 139.7 140.3 127.7 139.0 1995 173.1 148.0 179.5 143.4 144.3 133.6 141.9					•••		•••	
1986 125.5 116.4 136.2 105.8 126.3 100.8 111.1 1987 131.5 121.9 141.6 110.4 125.0 109.1 114.2 1988 138.1 130.4 148.0 115.6 130.2 112.6 118.5 1989 146.7 135.4 157.1 120.5 136.4 114.3 124.0 1990 153.6 138.4 162.2 126.8 133.4 114.9 128.8 1991 160.1 142.2 166.2 131.7 138.9 116.9 133.7 1992 162.6 142.6 167.2 132.6 138.3 119.0 137.3 1993 165.9 143.9 170.9 135.9 139.5 120.3 138.6 1994 170.2 145.4 176.9 139.7 140.3 127.7 139.0 1995 173.1 148.0 179.5 143.4 144.3 133.6 141.9 1996 175.6 149.1 182.0 145.9 143.1 129.5 144.3 <td></td> <td></td> <td></td> <td>•••</td> <td>•••</td> <td>115.9</td> <td>•••</td> <td>105.7</td>				•••	•••	115.9	•••	105.7
1987 131.5 121.9 141.6 110.4 125.0 109.1 114.2 1988 138.1 130.4 148.0 115.6 130.2 112.6 118.5 1989 146.7 135.4 157.1 120.5 136.4 114.3 124.0 1990 153.6 138.4 162.2 126.8 133.4 114.9 128.8 1991 160.1 142.2 166.2 131.7 138.9 116.9 133.7 1992 162.6 142.6 167.2 132.6 138.3 119.0 137.3 1993 165.9 143.9 170.9 135.9 139.5 120.3 138.6 1994 170.2 145.4 176.9 139.7 140.3 127.7 139.0 1995 173.1 148.0 179.5 143.4 144.3 133.6 141.9 1996 175.6 149.1 182.0 145.9 143.1 129.5 144.3 1997 177.3 151.1 184.2 148.3 142.8 129.4 145.1 <td></td> <td>119.8</td> <td></td> <td></td> <td></td> <td></td> <td></td> <td></td>		119.8						
1988 138.1 130.4 148.0 115.6 130.2 112.6 118.5 1989 146.7 135.4 157.1 120.5 136.4 114.3 124.0 1990 153.6 138.4 162.2 126.8 133.4 114.9 128.8 1991 160.1 142.2 166.2 131.7 138.9 116.9 133.7 1992 162.6 142.6 167.2 132.6 138.3 119.0 137.3 1993 165.9 143.9 170.9 135.9 139.5 120.3 138.6 1994 170.2 145.4 176.9 139.7 140.3 127.7 139.0 1995 173.1 148.0 179.5 143.4 144.3 133.6 141.9 1996 175.6 149.1 182.0 145.9 143.1 129.5 144.3 1997 177.3 151.1 184.2 148.3 142.8 129.4 145.1 1998 180.2 156.2 188.0 153.5 144.1 130.8 147.7 <td>1986</td> <td>125.5</td> <td>116.4</td> <td>136.2</td> <td>105.8</td> <td>126.3</td> <td>100.8</td> <td>111.1</td>	1986	125.5	116.4	136.2	105.8	126.3	100.8	111.1
1989 146.7 135.4 157.1 120.5 136.4 114.3 124.0 1990 153.6 138.4 162.2 126.8 133.4 114.9 128.8 1991 160.1 142.2 166.2 131.7 138.9 116.9 133.7 1992 162.6 142.6 167.2 132.6 138.3 119.0 137.3 1993 165.9 143.9 170.9 135.9 139.5 120.3 138.6 1994 170.2 145.4 176.9 139.7 140.3 127.7 139.0 1995 173.1 148.0 179.5 143.4 144.3 133.6 141.9 1996 175.6 149.1 182.0 145.9 143.1 129.5 144.3 1997 177.3 151.1 184.2 148.3 142.8 129.4 145.1 1998 180.2 156.2 188.0 153.5 144.1 130.8 147.7								
1990 153.6 138.4 162.2 126.8 133.4 114.9 128.8 1991 160.1 142.2 166.2 131.7 138.9 116.9 133.7 1992 162.6 142.6 167.2 132.6 138.3 119.0 137.3 1993 165.9 143.9 170.9 135.9 139.5 120.3 138.6 1994 170.2 145.4 176.9 139.7 140.3 127.7 139.0 1995 173.1 148.0 179.5 143.4 144.3 133.6 141.9 1996 175.6 149.1 182.0 145.9 143.1 129.5 144.3 1997 177.3 151.1 184.2 148.3 142.8 129.4 145.1 1998 180.2 156.2 188.0 153.5 144.1 130.8 147.7								
1991 160.1 142.2 166.2 131.7 138.9 116.9 133.7 1992 162.6 142.6 167.2 132.6 138.3 119.0 137.3 1993 165.9 143.9 170.9 135.9 139.5 120.3 138.6 1994 170.2 145.4 176.9 139.7 140.3 127.7 139.0 1995 173.1 148.0 179.5 143.4 144.3 133.6 141.9 1996 175.6 149.1 182.0 145.9 143.1 129.5 144.3 1997 177.3 151.1 184.2 148.3 142.8 129.4 145.1 1998 180.2 156.2 188.0 153.5 144.1 130.8 147.7								
1992 162.6 142.6 167.2 132.6 138.3 119.0 137.3 1993 165.9 143.9 170.9 135.9 139.5 120.3 138.6 1994 170.2 145.4 176.9 139.7 140.3 127.7 139.0 1995 173.1 148.0 179.5 143.4 144.3 133.6 141.9 1996 175.6 149.1 182.0 145.9 143.1 129.5 144.3 1997 177.3 151.1 184.2 148.3 142.8 129.4 145.1 1998 180.2 156.2 188.0 153.5 144.1 130.8 147.7								
1993 165.9 143.9 170.9 135.9 139.5 120.3 138.6 1994 170.2 145.4 176.9 139.7 140.3 127.7 139.0 1995 173.1 148.0 179.5 143.4 144.3 133.6 141.9 1996 175.6 149.1 182.0 145.9 143.1 129.5 144.3 1997 177.3 151.1 184.2 148.3 142.8 129.4 145.1 1998 180.2 156.2 188.0 153.5 144.1 130.8 147.7								
1994 170.2 145.4 176.9 139.7 140.3 127.7 139.0 1995 173.1 148.0 179.5 143.4 144.3 133.6 141.9 1996 175.6 149.1 182.0 145.9 143.1 129.5 144.3 1997 177.3 151.1 184.2 148.3 142.8 129.4 145.1 1998 180.2 156.2 188.0 153.5 144.1 130.8 147.7					132.6			
1995 173.1 148.0 179.5 143.4 144.3 133.6 141.9 1996 175.6 149.1 182.0 145.9 143.1 129.5 144.3 1997 177.3 151.1 184.2 148.3 142.8 129.4 145.1 1998 180.2 156.2 188.0 153.5 144.1 130.8 147.7								
1996 175.6 149.1 182.0 145.9 143.1 129.5 144.3 1997 177.3 151.1 184.2 148.3 142.8 129.4 145.1 1998 180.2 156.2 188.0 153.5 144.1 130.8 147.7								
1997 177.3 151.1 184.2 148.3 142.8 129.4 145.1 1998 180.2 156.2 188.0 153.5 144.1 130.8 147.7								
1998 180.2 156.2 188.0 153.5 144.1 130.8 147.7								

Source: Bureau of Labor Statistics. 1999 data are preliminary; 1982=100,

A-8 February 2000

Table B.1—National Firearms Act Application, Registration, Tax Revenues, and Related Activities, 1979-1999a/

	Number of	Number of	Tax revenues	(\$ in thousands)	Enforcement S	Support ^{d/}
Year ^{b/}	applications processed	weapons registered ^{c/}	Occupationa tax	l Transfer and making Tax	Certifications	Records checks
1979	14,607	127,024		\$500	3,559	
1980	16,772	176,365		\$716	4,377	•••
1981	18,597	121,901	\$268	\$611	1,482	3,627
1982	21,606	102,318	\$391	\$723	1,306	2,841
1983	27,084	97,341	\$591	\$594	4,335	•••
1984	26,692	76,790	\$596	\$666	1,196	2,771
1985	26,779	84,839	\$606	\$594	921	3,682
1986	39,451	277,368	\$667	\$1,372	690	3376
1987	64,597	290,000	\$869	\$1,576	575	4,135
1988	83,250	310,000	\$2,095	\$1,481	701	3,738
1989	152,067	374,774	\$1,560	\$1,527	673	6,128
1990	194,215	439,339	\$1,442	\$1,308	666	7,981
1991	201,391	477,020	\$1,556	\$1,210	764	7,857
1992	169,762	538,875	\$1,499	\$1,237	1,257	8,582
1993	221,627	613,079	\$1,493	\$1,264	1,024	7,230
1994	238,945	678,077	\$1,444	\$1,596	586	6,283
1995	216,026	756,260	\$1,007	\$1,311	882	5,677
1996	242,054	823,459	\$1,143	\$1,402	529	5,215
1997	246,781	•••	\$1,284	\$1,630	488	4,395
1998	315,641	1,016,863	\$1,299	\$1,969	353	3,824
1999	306,515	1,148,984	\$1,330	\$2,422	345	3,994

Source: Bureau of Alcohol, Tobacco and Firearms, National Firearms Registration and Transfer Record.

^{a/} National Firearms Act weapons are defined in the Internal Revenue Code, Title 26, USC, Chapter 53, and include items such as machine guns, short -barreled rifles and shotguns, and destructive devices. The number of weapons registered for FY 1979 - 1985 is the number of weapons associated with the applications processed during the fiscal year. The number of weapons registered for FY 1986 - FY 1999 is the number of weapons in the National Firearms Registration and Transfer Record (NFRTR) - the total number of registered weapons. The number of weapons registered for FY 1987 and 1988 are approximate. Occupational tax revenues for FY 1988 - 1996 include collections made during the fiscal year for prior tax years.

^{b/} Data from 1979 - 1996 are on a fiscal year basis; data for 1997 - 1999 represent calendar years.

^{c/} Two circumstances contributed to the rise in the number of NFA weapons registered in the NFRTR after 1985. First, Public Law 99-308 was enacted in 1986, and restricted the private possession of machineguns manufactured on or after the effective date of the law - May 19, 1986. Manufacturers registered a large number of machineguns in anticipation of the ban. Second, law enforcement increased their use of "flash/bang" weapons, which must be registered in the NFRTR as destructive devices.

^{d/} ATF searches the National Firearms Registration and Transfer Record in support of criminal investigations and regulatory enforcement inspections.

Table B.2—National Firearms Act Transfer Applications, FY 1990 - 1999

	Tr	Personal/Government	
Fiscal Year	Application for tax paid transfer (Form 4)	Application for tax exempt transfer (Form 5)	application to make NFA firearms (Form 1)
1990	7,024	54,959	399
1991	5,395	44,146	524
1992	6,541	45,390	351
1993	7,388	60,193	310
1994	7,600	67,580	1,076
1995	8,263	60,055	1,226
1996	6,418	72,395	1,174
1997	7,873	70,690	855
1998	10,181	93,135	1,093
1999	11,768	95,554	1,071

Fiscal Year	Manufactured and imported (Form 2)	Exported (Form 9)
1990	66,084	21,725
1991	80,619	40,387
1992	107,313	22,120
1993	70,342	24,041
1994	97,665	34,242
1995	95,061	31,258
1996	103,511	40,439
1997	110,423	36,284
1998	141,101	40,221
1999	137,373	28,128

	Tax exempt	Items pr	
Fiscal Year	licensees (Form 3)	Number of applications	Number of firearms
1990	23,149	194,215	439,339
1991	19,507	201,391	477,020
1992	26,352	169,762	538,875
1993	22,071	221,627	613,079
1994	27,950	238,945	678,077
1995	18,593	216,026	756,260
1996	16,931	242,054	823,459
1997	18,371	246,781	905,647
1998	27,921	315,641	1,016,863
1999	28,288	306,515	1,148,984

Source: Bureau of Alcohol, Tobacco and Firearms, NFA Special Taxpayers and Revenue Collected Database.

A-10 February 2000

Table B.3—National Firearms Act Registered Weapons by State, FY 1999

				Short-	barreled		Any other	
State	Total	Machinegun	Silencer	Rifle	Shotgun	Destructive device		Other ^{b/}
Total (FY1999)	1,148,984	277,362	83,627	14,896	54,109	676,837	41,003	1,150
Alabama	26,302	9,890	2,557	372	1,253	11,268	952	10
Alaska	3,832	1,238	446	45	391	1,433	277	2
Arizona	55,337	9,921	4,382	673	960	38,646	732	23
Arkansas	13,050	2,805	1,278	157	530	7,818	441	21
California	112,055	14,326	1,828	950	5,277	86,137	3,463	74
Colorado	21,312	3,573	1,114	396	857	14,608	746	18
Connecticut	22,708	14,266	2,076	365	1,019	4,324	637	21
Delaware	934	147	20	31	194	512	30	0
District of Columbia	8,874	2,133	73	40	340	6,227	61	0
Florida	70,668	14,602	7,253	505	1,921	44,145	2,224	18
Georgia	41,013	13,360	8,584	403	5,983	11,301	1,349	33
Hawaii	1,715	246	17	41	35	1,339	35	2
Idaho	8,257	2,069	1,068	151	214	4,265	482	8
Illinois	31,783	9,035	340	383	1,313	19,760	923	29
Indiana	34,239	10,576	2,967	244	3,881	15,621	926	24
Iowa	8,278	1,198	86	175	618	5,326	851	24
Kansas	10,671	1,392	89	187	586	7,758	640	19
Kentucky	15,917	4,419	1,365	244	945	8,323	605	16
Louisiana Maine	27,490 5,143	3,543 2,529	861 361	183 369	819 258	21,588 986	481 629	15 11
Maryland Massachusetts	31,852	8,112 4,333	2,129 213	257 283	1,077 495	19,551 4,464	713 786	13 28
Massachusetts Michigan	10,602 16,964	6,370	740	335	493 797	7,690	989	43
Minnesota	18,598	3,823	497	251	781	11,807	1,388	51
Mississippi	6,055	2,846	103	110	395	2,283	310	8
Missouri	19,193	5,175	810	406	1,380	10,219	1,152	51
Montana	3,232	1,270	68	126	166	1,262	333	7
Nebraska	4,987	1,461	291	160	427	1,990	642	16
Nevada	11,045	3,255	1,106	146	292	5,876	360	10
New Hampshire	6,832	4,477	666	98	157	1,122	300	12
New Jersey	24,404	3,531	568	132	887	18,862	404	20
New Mexico	15,198	2,918	597	185	343	10,941	206	8
New York	22,847	4,642	232	519	1,732	14,589	1,091	42
North Carolina	26,271	6,449	1,887	291	837	16,147	640	20
North Dakota	2,919	998	1,011	60	122	570	154	4
Ohio	49,889	11,671	3,129	630	2,148	30,783	1,484	44
Oklahoma	15,061	6,719	1,614	333	884	4,572	919	20
Oregon	17,397	4,725	3,396	623	872	6,437	1,316	28
Pennsylvania	37,209	13,028	3,008	681	1,314	17,627	1,397	154
Rhode Island	1,723	390	12	34	93	1,145	43	6
South Carolina	12,765	2,753	498	196	892	7,859	553	14
South Dakota	2,711	1,008	76	64	132	1,096	327	8
Tennessee	25,170	6,036	2,370	274	1,936	13,058	1,210	16
Texas	78,938	18,919	16,304	1,302	3,878	35,265	3,177	93
Utah	12,463	7,073	582	109	294	4,184	221	0
Vermont	3,035	989	41	42	51	1,704	205	3
Virginia	58,130	13,591	2,768	415	2,372	37,349	1,620	15
Washington	19,550	2,195	637	461	562	14,370	1,300	25
West Virginia	4,558	1,723	329	176	200	1,763	365	2
Wisconsin Wyoming	17,954 51,854	4,061 1,283	1,046 134	202 81	858 341	11,143 49,724	636 278	8 13
wyoming	31,634	1,203	134	01	341	47,124	210	13

^{a/} The term "any other weapon" includes: any weapon or device capable of being concealed on the person that can be discharged through the energy of an explosive; a pistol or revolver having a barrel with a smooth bore that can fire a fixed shotgun shell; weapons with combination shotgun and rifle barrels of a certain size, from which only a single discharge can be made from either barrel without manual reloading; or any such weapon that can be readily restored to so fire.

by "Other" includes firearms that meet the legal definition of firearms under the National Firearms Act, but cannot be categorized as machineguns, silencers, short-barreled rifles and shotguns, destructive devices and any other weapon.

Table B.4—National Firearms Act Special Occupational Taxpayers, FY 1980-1999

Fiscal Year	Special Occupational Taxpayers ^{a/}	Percent Change from FY 1980
1980	920	
1981	1,192	30%
1982	1,758	91%
1983	2,306	151%
1984	2,678	191%
1985	2,696	193%
1986	3,297	258%
1987	5,427	490%
1988	3,673	299%
1989	2,977	224%
1990	2,827	207%
1991	2,775	202%
1992	2,754	199%
1993	2,733	197%
1994	2,684	192%
1995	2,468	168%
1996	2,283	148%
1997	2,499	172%
1998	2,283	148%
1999	2,521	174%

A-12 February 2000

^{a/} Special occupational taxpayers are persons wishing to manufacture, import, or deal in firearms as defined in the NFA. Special occupation taxpayers must: (1) be properly licensed as a federal firearms licensee; (2) have an employer identification number (even if the licensee has no employees); and (3) pay the special occupational tax required of those manufacturing, importing, or dealing in NFA weapons.

Table B.5—National Firearms Act Special Occupational Taxpayers (as of January 2000) by State

State	Total	Importers	Manufacturers	Dealers
Total	2,521	107	709	1,705
Alabama	55	5	16	34
Alaska	18	0	3	15
Arizona	139	4	38	97
Arkansas	26	0	10	16
California	116	6	31	79
Colorado Connecticut Delaware District of Columbia Florida	36 57 0 1 212	0 5 0 0	8 17 0 0	28 35 0 1
Georgia Hawaii Idaho Illinois Indiana	94 1 29 72 57	5 0 0 5	22 0 21 17 11	67 1 8 50 46
Iowa	11	1	2	8
Kansas	25	2	6	17
Kentucky	37	2	6	29
Louisiana	50	1	9	40
Maine	16	3	6	7
Maryland	60	4	20	36
Massachusetts	43	0	16	27
Michigan	69	7	11	51
Minnesota	46	2	28	16
Mississippi	25	0	3	22
Missouri	76	2	26	48
Montana	13	0	2	11
Nebraska	14	0	6	8
Nevada	50	4	21	25
New Hampshire	39	1	11	27
New Jersey	14	0	2	12
New Mexico	28	1	6	21
New York	14	1	8	5
North Carolina	81	1	17	63
North Dakota	6	0	2	4
Ohio	126	2	36	88
Oklahoma	41	0	11	30
Oregon	66	0	20	46
Pennsylvania	122	2	30	90
Puerto Rico	0	0	0	0
Rhode Island	5	0	0	5
South Carolina	14	1	10	3
South Dakota	11	0	0	11
Tennessee	62	4	21	37
Texas	238	4	44	190
Utah Vermont Virginia Washington West Virginia Wisconsin Wyoming	19 11 91 18 20 37 10	3 2 11 2 0 0	11 4 27 11 9 10 2	5 5 53 5 11 27 7

TABLE C.1—Federal Firearms Licensees (FFLs), Dealers and Pawnbrokers by State, Number, and Rate per 100,000 Population

	Population	Number of FFLs	FFLs per 100,000
State	as of 7/1/99	as of 12/1/99	Population
Total	272,690,813	80,644	47
Alabama	4,369,862	1,430	33
Alaska	619,500	1,160	187
Arizona	4,778,332	1,426	30
Arkansas	2,551,373	1,323	52
California	33,145,121	4,261	13
Colorado	4,056,133	1,549	38
Connecticut	3,282,031	688	21
Delaware	753,538	138	18
District of Columbia	519,000		
Florida	15,111,244	3,180	21
Georgia	7,788,240	2,336	30
Hawaii	1,185,497	150	13
Idaho	1,251,700	989	79
Illinois	12,128,370	2,666	22
Indiana	5,942,901	2,115	36
Iowa	2,869,413	1,473	51
Kansas	2,654,052	1,261	48
Kentucky	3,960,825	1,704	43
Louisiana	4,372,035	1,490	34
Maine	1,253,040	636	51
Maryland	5,171,634	779	15
Massachusetts	6,175,169	942	15
Michigan	9,863,775	3,386	34
Minnesota	4,775,508	2,068	43
Mississippi	2,768,619	1,373	50
Missouri	5,468,338	2,695	49
Montana	882,779	1,370	155
Nebraska	1,666,028	885	53
Nevada	1,809,253	603	33
New Hampshire	1,201,134	542	45
New Jersey	8,143,412	504	6
New Mexico	1,739,844	803	46
New York	18,196,601	2,746	15
North Carolina	7,650,789	2,275	30
North Dakota	633,666	594	94
Ohio	11,256,654	3,158	28
Oklahoma	3,358,044	1,666	50
Oregon	3,316,154	1,905	57
Pennsylvania	11,994,016	3,623	30
Rhode Island	990,819	130	13
South Carolina	3,885,736	927	24
South Dakota	733,133	573	78
Tennessee	5,483,535	1,868	34
Texas	20,044,141	6,457	32
Utah	2,129,836	769	36
Vermont Virginia Washington West Virginia Wisconsin Wyoming	593,740	490	83
	6,872,912	2,053	30
	5,756,361	1,549	27
	1,806,928	1,279	71
	5,250,446	1,944	37
	479,602	713	149

Sources: Population data, Census Bureau; FFL data, Bureau of Alcohol, Tobacco and Firearms.

A-14 February 2000

Table C.2.1—Federal Firearms Licensees by State, FY 1997

								De	estructive	Device
						facturer			Armor I Ammu	nition
State	Total	Dealer	Pawn- broker	Collector	Ammu- nition	Firearms	Importer	Dealer	Manufac turer	- Importer
Total	107,554	79,285	9,956	13,512	2,451	1,414	733	13	118	72
Alabama	1,785	1,071	456	184	38	17	10		5	4
Alaska	1,388	1,232	67	48	34	2	5	•••		
Arizona Arkansas	1,868 1,533	1,392 921	128 461	176 100	75 27	63 15	24 4		6 4	4 1
California	7,023	4,808	317	1,466	161	127	121	 1	15	7
Colorado	1,893	1,432	235	153	33	25	15			
Connecticut	1,234	779	13	343	21	53	20	1	2	2
Delaware District of Columbia	205	140	8	49	5		2	•••	1	•••
Florida	 4,431	2,600	854	726	100	 95	 41		8	 7
Georgia	2,885	1,701	791	290	50	35	16		1	1
Guam	40	24		4	6		6	•••		•••
Hawaii	220	172	1	42	5					•••
Idaho Illinois	1,160 3,814	874 2,843	173 90	50 737	38 82	21 37	3 19	•••	1 4	2
Indiana	2,754	2,282	127	250	66	23	6			
Iowa	1,708	1,493	96	83	26	6	3		 1	
Kansas	1,536	1,239	130	98	45	13	9		1	1
Kentucky	2,046	1,490	383	137	18	10	6 3		1	1
Louisiana	1,798	1,339	263	157	23	11 15	9			2
Maine Maryland	873 1,373	713 839	35 49	74 421	23 18	33	11		3	1 2
Massachusetts	1,995	1,146	2	734	33	57	15	2	4	2
Michigan	4,593	3,744	80	631	76	34	20	1	2	5
Minnesota	2,615	2,130	139	232	52	39	18		3	2
Mississippi Missouri	1,595 3,725	1,119 2,610	357 337	88 655	20 66	3 35	8 16	•••	 4	2
Montana	1,662	1,386	146	55	45	20	10			
Nebraska	1,097	933	51	70	27	9	6		1	
Nevada	796	562	70	103	26	23	11		1	•••
New Hampshire	739 855	572 579	8 1	102 221	27 24	24 9	6 16	 1	2	2
New Jersey New Mexico	948	705	135	75	18	9	4		2	
New York	4,160	3,194	11	810	72	31	40		2	
North Carolina	3,020	2,016	499	381	82	33	9			
North Dakota	706	623	30	31	20	2	•••			
Ohio Oklahoma	4,111 1,990	3,314 1,320	153 465	458 112	119 60	47 25	16 8	•••	4	•••
Oregon	2,328	2,042	403	117	83	29	14		 1	
Pennsylvania	5,104	3,979	13	849	155	69	25	2	9	3
Puerto Rico	84	63		10	9		2			
Rhode Island	281	152	1	117	8	2	1	•••	•••	
South Carolina South Dakota	1,216 704	771 594	239 51	169 23	19 20	12 11	5 5	•••		1
Tennessee	2,366	1,605	419	219	47	48	16	2	10	
Texas	7,857	5,821	1,232	482	168	100	45	1	4	4
Utah	913	700	115	39	26	25	7		1	
Vermont Virginia	630 2,886	541 2,079	1 175	44 510	22 52	10 24	8 30	1 1	1 3	2 12
Washington	2,380	1,588	203	206	80	35	28		1	
West Virginia	1,496	1,199	195	58	23	11	6	•••	3	1
Wisconsin	2,523	2,099	30	298	59	26	5		6	
Wyoming	851	715	79	25	19	11	•••	•••	1	1

Source: Bureau of Alcohol, Tobacco and Firearms; National Licensing Center. Data as of September 30, 1997.

Table C.1.2.2—Federal Firearms Licensees by State, FY 1998

								Dest	ructive D	evice
					Manu	ıfacturer		_	Amm	Piercing unition
State	Total	Dealer	Pawn- broker	Collector	Ammu- nition	Firearms	Importer	Dealer	Manufac turer	- Importer
Total	105,536	75,619	10,176	14,865	2,374	1,546	741	12	125	68
Alabama	1,799	1,058	450	215	37	21	9		5	4
Alaska	1,331	1,165	65	60	35	1	5			
Arizona Arkansas	1,865	1,336 889	144 472	213 119	67 24	70 15	25 2	•••	6 5	4 2
California	1,528 6,607	4,354	314	1,515	147	134	119	1	18	5
Colorado	1,848	1,362	240	176	34	24	12			
Connecticut	1,193	721	15	352	21	58	21	1	2	2
Delaware Dist of Columbia	203	135	6	56	3	•••	2	•••	1	•••
Florida	4,422	2,503	834	832	93	 98	 44	2	9	7
Georgia	2,839	1,583	797	360	44	40	13		1	1
Guam	37	23		2	6		6			•••
Hawaii Idaho	206 1,156	159 861	1 170	45 60	1 38	23		•••	 1	•••
Illinois	3,718	2,724	92	762	82	35	18		3	2
Indiana	2,674	2,160	129	291	62	26	6			
Iowa	1,688	1,444	94	109	29	8	3		1	
Kansas Kentucky	1,515 2,023	1,198 1,427	130 400	119 155	43 19	14 13	9 7	•••	1 1	1 1
Louisiana	1,793	1,307	254	189	24	13	3			2
Maine	833	666	42	77	22	11	11		3	1
Maryland	1,361	776	49	473	17	32	11		1	2
Massachusetts	1,972	1,073	2	780 692	33	61	17	1	4	1 5
Michigan Minnesota	4,466 2,567	3,552 2,051	84 133	256	77 56	35 46	18 20	1	2 3	2
Mississippi	1,587	1,091	355	109	18	5	9			
Missouri	3,722	2,524	345	727	64	43	13		4	2
Montana Nebraska	1,645 1,093	1,356 911	152 52	55 84	48 29	23 11	11 6	•••	•••	
Nevada	795	539	76	112	27	29	11		 1	
New Hampshire	733	560	8	108	28	22	7			
New Jersey	758	537	1	168	24	9	16	1	1	1
New Mexico New York	948 3,958	687 2,955	136 11	91 854	18 61	9 34	5 41	•••	2 2	•••
North Carolina	2,994	1,930	511	431	75	37	10			
North Dakota	696	600	35	37	21	2	1			
Ohio	4,080	3,218	157	513	117	55	16	•••	4	•••
Oklahoma Oregon	2,007 2,306	1,276 1,987	500 48	140 141	58 80	26 36	7 13	•••	 1	•••
Pennsylvania	4,976	3,787	16	914	150	72	24	 1	9	3
Puerto Rico	75	57		10	7		1			
Rhode Island	270	138	2	120	7	2	1	•••		
South Carolina	1,202	733	246	183	18	15	5		1	1
South Dakota Tennessee	685 2,394	568 1,571	60 431	20 261	20 48	12 56	5 17	 1	 9	
Texas	7,702	5,497	1,285	571	170	108	51	1	5	4
Utah	905	681	120	43	28	26	6		1	
Vermont	616	514	1	54 530	21	11	10	1	2	2
Virginia Washington	2,845 2,096	2,001 1,502	178 204	538 250	52 72	31 37	30 28	1	4 2	10 1
West Virginia	1,504	1,166	215	76	24	12	7		3	1
Wisconsin	2,474	2,019	37	316	58	32	6	•••	6	
Wyoming	826	687	77	31	17	12			1	1

Source: Bureau of Alcohol, Tobacco and Firearms; National Licensing Center. Data as of September 30, 1998.

A-16 February 2000

Table C.1.2.3—Federal Firearms Licensees by State, FY 1999

								De	structive :	Device
					Manu	facturer		-	Ammı	Piercing inition
State	Total	Dealer	Pawn- broker	Collector	Ammu- nition	Firearms	Importer	Dealer	Manufac turer	- Importer
Total	103,942	71,290	10,035	17,763	2,247	1,639	755	11	127	75
Alabama	1,805	999	437	281	39	27	11		6	5
Alaska	1,277	1,108	64	68	30	2	5	•••		
Arizona	1,862	1,289	140	257	61	80	24	•••	7	4
Arkansas	1,514	845	474	140	27	16	3		7	2
California	6,406	4,005	286	1,728	127	127	108	1	17	7
Colorado Connecticut	1,863 1,181	1,325 675	238 13	234 382	32 19	23 61	11 25	 1	2	3
Delaware	200	128	6	61	2		2		1	
District of Columbia						•••	-			
Florida	4,488	2,403	800	1,028	89	104	46	2	9	7
Georgia	2,893	1,535	795	461	42	45	13		1	1
Guam	41	26	•••	3	6		6	•••		•••
Hawaii	206	152	1	52	1			•••		•••
Idaho Illinois	1,126 3,717	825 2,604	163 92	69 877	37 83	26 36	5 18	•••	1 4	3
								•••		
Indiana Iowa	2,607 1,674	2,014 1,386	133 101	367 142	59 31	28 9	6 3	•••	2	
Kansas	1,490	1,141	127	155	41	15	9		1	 1
Kentucky	1,943	1,341	374	178	23	17	8		1	1
Louisiana	1,810	1,245	255	267	25	13	3		•••	2
Maine	788	602	41	97	24	11	9	•••	3	1
Maryland	1,394	740	51	539	17	33	12		1	1
Massachusetts Michigan	1,971 4,367	957 3,339	3 82	897 810	30 71	63 38	15 19	1 1	4 2	1 5
Minnesota	2,552	1,953	129	337	53	50	21		5	4
Mississippi	1,561	1,041	344	140	17	9	9		1	
Missouri	3,725	2,382	342	870	61	49	15		4	2
Montana	1,527	1,229	152	70	44	18	14			
Nebraska	1,028	841	46	96	27	12	6	•••		•••
Nevada	806	519	86	134	24	29	13	•••	1	•••
New Hampshire	724	533	7	128	25	20	11			
New Jersey New Mexico	708 956	512 666	1 139	141 113	23 16	10 14	18 6	1	1 2	1
New York	3,795	2,745	13	903	62	32	39		1	
North Carolina	2,935	1,779	500	547	66	35	8	•••		
North Dakota	675	563	40	45	22	3	2	•••		
Ohio	3,976	3,021	158	604	111	62	17		3	
Oklahoma	1,962	1,212	475	186	55	29	5	•••		•••
Oregon Pennsylvania	2,255 4,946	1,876 3,647	52 15	204 1,027	70 138	41 79	11 27	 1	1 9	3
Puerto Rico									9	
Rhode Island	76 273	55 129	2	9 135	10 6	 1	2	•••	•••	•••
South Carolina	1,184	691	242	209	18	17	 5		 1	 1
South Dakota	651	522	61	34	19	10	5	•••		
Tennessee	2,386	1,456	426	377	41	60	18		8	
Texas	7,575	5,198	1,299	739	163	110	55	2	5	4
Utah	896	652	120	65	25	28	5		1	
Vermont	599 2 847	493	1	63 641	18 55	10	10	 1	2 4	2
Virginia Washington	2,847 2,022	1,888 1,364	178 202	641 325	55 66	35 39	34 24	1	4 1	11 1
West Virginia	1,445	1,082	210	96	28	17	8		3	1
Wisconsin	2,444	1,082	38	392	53	34	6		4	
Wyoming	790	640	81	40	15	12	•••		1	1

Source: Bureau of Alcohol, Tobacco and Firearms, National Licensing Center. Data as of September 30, 1999.

Table C.3—Federal Firearms Licensees Total, FY 1975-1999

							Dest	•			
					Manı	ıfacturer	_		Armo Amr	r Piercing nunition	_
Fiscal Year	Total	Dealer	Pawn- broker	Collector	Ammu- nition		Importer	Dealer	Manufa turer		hange from prior year
1975	161,927	146,429	2,813	5,211	6,668	364	403	9	23	7	
1976	165,697	150,767	2,882	4,036	7,181	397	403	4	19	8	2.3%
1977	173,484	157,463	2,943	4,446	7,761	408	419	6	28	10	4.7%
1978	169,052	152,681	3,113	4,629	7,735	422	417	6	35	14	-2.6%
1979	171,216	153,861	3,388	4,975	8,055	459	426	7	33	12	1.3%
1980	174,619	155,690	3,608	5,481	8,856	496	430	7	40	11	2.0%
1981	190,296	168,301	4,308	6,490	10,067	540	519	7	44	20	
1982	211,918	184,840	5,002	8,602	12,033	675	676	12	54	24	
1983	230,613	200,342	5,388	9,859	13,318	788	795	16	71	36	8.8%
1984	222,443	195,847	5,140	8,643	11,270	710	704	15	74	40	-3.5%
1985	248,794	219,366	6,207	9,599	11,818	778	881	15	85	45	11.8%
1986	267,166	235,393	6,998	10,639	12,095	843	1,035	16	95	52	7.4%
1987	262,022	230,888	7,316	11,094	10,613	852	1,084	16	101	58	-1.9%
1988	272,953	239,637	8,261	12,638	10,169	926	1,123	18	112	69	4.2%
1989	264,063	231,442	8,626	13,536	8,345	922	989	21	110	72	-3.3%
1990	269,079	235,684	9,029	14,287	7,945	978	946	20	117	73	1.9%
1991	276,116	241,706	9,625	15,143	7,470	1,059	901	17	120	75	2.6%
1992	284,117	248,155	10,452	15,820	7,412	1,165	894	15	127	77	2.9%
1993	283,925	246,984	10,958	16,635	6,947	1,256	924	15	128	78	-0.1%
1994	250,833	213,734	10,872	17,690	6,068	1,302	963	12	122	70	-11.7%
1995	191,495	158,240	10,155	16,354	4,459	1,242	842	14	118	71	-23.7%
1996	135,794	105,398	9,974	14,966	3,144	1,327	786	12	117	70	-29.1%
1997	107,554	79,285	9,956	13,512	2,451	1,414	733	13	118	72	-20.8%
1998	105,536	75,619	10,176	14,875	2,374	1,546	741	12	125	68	-1.9%
1999	103,942	71,290	10,035	17,763	2,247	1,639	755	11	127	75	-1.5%

Source: Bureau of Alcohol, Tobacco and Firearms, National Licensing Center. Data are based on active firearms licenses, license type statistics as of the end of each fiscal year.

A-18 February 2000

Table C.4.1—License Applications and Application Inspections, FY 1969-1989

Fiscal Year	New Applications ^{a/}	Inspections ^{b/}	Percent inspected
1969	86,598 ^{c/}	47,454	^d /
1970	27,866	21,295	d/
1971	23,826	32,684	d/
1972	24,526	31,259	100.0%
1973	24,321	21,732	89.4%
1974	24,873	27,483	100.0%
1975	29,183	26,695	91.4%
1976	29,511	28,222	95.6%
1977	32,560	20,736	63.7%
1978	29,531	8,361	29.3%
1979	32,678	1,037	3.2%
1980	36,052	1,157	3.2%
1981	41,798	2,128	5.0%
1982	44,745	1,831	5.0%
1983	49,669	2,723	5.4%
1984	39,321	2,551	6.4%
1985	37,385	2,672	7.1%
1986	42,842	2,519	5.9%
1987	36,835	2,191	5.9%
1988	32,724	1,431	4.4%
1989	34,318	2,384	6.9%

^{a/} Statistics for FY 1969-1971 combine new and renewal applications.

^{b/} Statistics for FY 1969-1971 combine application and compliance inspections.

^{c/} Does not include approximately 24,000 existing federal firearms licensees.

^{d/} Percent inspected could not be calculated because application and compliance inspections were combined with new applications, due to implementation of the Gun Control Act of 1968.

Fiscal Year	New applicants	Renewals	Full field inspection	Preliminary a/ investigation
1990	34,336	61,536	3,358	
1991	34,567	57,327	4,000	
1992	37,085	58,873	3,582	
1993	41,545	66,811	4,701	25,922
1994	25,393	37,079	2,462	14,805
1995	7,777	19,541	4,815	10,822
1996	8,461	34,304	6,385	21,795
1997	6,188	30,290	6,430	16,363
1998	6,881	24,092	8,959	1,579
1999	8,581	31,978	b/	b/

A-20 February 2000

^{a/} Preliminary investigation applies to applications for renewal that were not subject to full field inspection, but were part of the enhanced renewal screening begun in 1993.

b/ Data for 1999 are not yet available.

Table C.5—Firearms Licensees and Compliance Inspections, FY 1969-1999

Fiscal Year	Licensees	Inspections ^{b/}	Percent inspected
1969	86,598 a/	47,454	54.7%
1970	138,928	21,295	15.3%
1971	149,212	32,684	21.9%
1972	150,215	31,164	20.7%
1973	152,232	16,003	10.5%
1974	158,753	15,751	10.0%
1975	161,927	10,944	6.7%
1976	165,697	15,171	9.1%
1977	173,484	19,741	11.3%
1978	169,052	22,130	13.1%
1979	171,216	14,744	8.6%
1980	174,619	11,515	6.5%
1981	190,296	11,035	5.7%
1982	211,918	1,829	8.0%
1983	230,613	2,662	1.1%
1984	222,443	8,861	3.9%
1985	248,794	9,527	3.8%
1986	267,166	8,605	3.2%
1987	262,022	8,049	3.1%
1988	272,953	9,283	3.4%
1989	264,063	7,142	2.7%
1990	269,079	8,471	3.1%
1991	276,116	8,258	3.0%
1992	284,117	16,328	5.7%
1993	283,925	22,330	7.9%
1994	250,833	20,067	8.0%
1995	187,931	13,141	7.0%
1996	135,794	10,051	7.4%
1997	107,554	5,925	5.5%
1998	105,536	5,043	4.8%
1999	103,942	c/	c/

^{a/} New licenses issued first year of Gun Control Act (GCA).

^{b/} Application and compliance inspections, 1969-1971

^{c/} Data for 1999 are not yet available.

Table C.6—Actions on Federal Firearms Licenses, FY 1975-1999

	Orig	inal appli	cation			Renewal	applications	Other Ac	ctions
Fiscal Year	Processed	Denied	Withdrawn	Abandoned	Processed	Denied	Withdrawn	Abandoned	Licenses revoked
1975	29,183	150	1,651		138,719	273	334		7
1976	29,511	209	2,077		138,050	261	436		6
1977	32,560	216	1,645		136,629	207	409		10
1978	29,531	151	1,015	414	139,383	168	141	449	0
1979	32,678	124	432	433	143,021	93	240	942	12
1980	36,052	96	601	661	143,527	31	336	800	10
1981	41,798	85	742	329	152,153	16	385	495	7
1982	44,745	52	580	370	161,390	12	332	350	4
1983	49,669	151	916	649	163,386	48	514	700	6
1984	39,321	98	706	833	163,950	23	449	825	9
1985	37,385	103	666	598	52,768	9	226	307	18
1986	42,842	299	698	452	47,648	14	135	181	27
1987	36,835	121	874	458	61,596	38	428	225	14
1988	32,724	30	506	315	52,738	19	422	182	4
1989	34,318	34	561	360	54,892	14	1,456 ^{a/}	215	12
1990	34,336	46	893	404	61,536	29	48	63	9
1991	34,567	37	1,059	685	57,327	15	82	106	17
1992	37,085	57	1,337	611	58,873	4	26	88	24
1993	41,545	343	6,030	1,844	66,811	53	1,187	683	26
1994	25,393	136	4,480	3,917	37,079	191	1,128	969	44
1995	7,777	49	1,046	1,180	19,541	65	1,077	1,254	35
1996	8,461	58	1,061	629	34,304	99	2,700	980	22
1997	7,039	24	692	366	30,660	144	2,185	801	11
1998	7,090	19	621	352	26,042	65	689	509	19
1999	8,581	23	48	298	31,978	63	698	539	20

Source: FELC Monthly Operations Reports.

A-22 February 2000

^{a/} High number is due to transfer of the backlog of firearms files of three regional offices to the Firearms and Explosives Licensing Center (FELC) in 1989. Also, 1989 was the renewal year for three-year ammunition-only licenses issued in 1986, prior to a change in the law eliminating licenses to deal in ammunition only. These licensees were advised to withdraw their renewal applications.

Table D.1—Distribution of Traces Among Active Dealers, 1998

	Number of traces to	Dea	alers	Tra	res
	a dealer	Percent	Number	Percent	Number
All Datail Daglara (Datail Cum					
All Retail Dealers (Retail Gun Dealers and Pawnbrokers)		100.00/	92 272		
Dealers and Pawnbrokers)	0 or more	100.0%	83,272		
	1 or more	14.3%	11,947	100.0%	55,990
	2 or more	7.2%	6,056	89.5%	50,099
	5 or more	2.7%	2.253	71.7%	40,139
	10 or more	1.2%	1,020	57.4%	32,147
	25 or more	0.4%	332	39.6%	22,168
	50 or more	0.2%	132	27.2%	15,220
Retail Gun Dealers	0 or more	100.0%	73,016	•••	
	1 or more	11.8%	8,651	100.0%	40,809
	2 or more	5.6%	4,114	88.2%	36,272
	5 or more	2.8%	1,517	72.5%	29,599
	10 or more	1.0%	713	59.7%	24,360
	25 or more	0.3%	252	43.2%	17,630
	50 or more	0.1%	99	30.4%	12,399
Pawnbrokers	0 or more	100.0%	10,256		
1 4 1110101010	1 or more	32.1%	3,296	100.0%	15,181
	2 or more	18.9%	1,942	91.1%	13,827
	5 or more	7.2%	736	69.4%	10,540
	10 or more	3.0%	307	51.3%	7,787
	25 or more	0.8%	85	29.9%	4,638
	50 or more	0.3%	33	18.6%	2,821

Sources: Data, Bureau of Alcohol, Tobacco and Firearms; Tables prepared by Glenn L. Pierce, Northeastern University, College of Criminal Justice, Center for Criminal Justice Policy Research.

	Number of	D	1	T	
	traces to a dealer	Percent Dea	<u>lers</u> Number	Percent Trac	Number
All Retail Dealers (Retail Gun					
Dealers and Pawnbrokers)	Total	100.0%	82,502	100.0%	54,836
	0	86.5%	71,325		
	0-24	6.2%	5,152	24.6%	13,470
	25-49	1.2%	1,031	25.9%	14,202
	50-74	1.9%	1,552	26.6%	14,615
	75 or more	4.2%	3,442	22.9%	12,549
Retail Gun Dealers	Total	100.0%	72,358	100.0%	39,793
	0	89.0%	64,365		
	0-24	5.3%	3,802	24.8%	9,872
	25-49	1.0%	688	26.9%	10,698
	50-74	1.5%	1,054	26.7%	10,623
	75 or more	3.4%	2,449	21.6%	8,600
Pawnbrokers	Total	100.0%	10,144	100.0%	15,043
	0	68.6%	6,960		
	0-24	13.3%	1,350	23.9%	3,598
	25-49	3.4%	343	23.3%	3,504
	50-74	4.9%	498	26.5%	3,992
	75 or more	9.8%	993	26.3%	3,949

Sources: Data, Bureau of Alcohol, Tobacco and Firearms; Tables prepared by Glenn L. Pierce, Northeastern University, College of Criminal Justice, Center for Criminal Justice Policy Research.

A-24 February 2000

Table D.3.—Traces and Average Time-To-Crime, 1998a/

More than half of all traces were of guns recovered by	Retail deal	ana ruith.			Two cos t	Traces to retail dealers with:			
law enforcement —	1-9 10-24		25-49 50+		1-9	10-24	25-49	50+	
	traces	traces	traces	traces	traces	traces	traces	traces	
Percent ^{b/}									
3 years or less after									
first retail purchase									
All retail dealers (retail gun									
dealers and pawnbrokers)	5.4 %	0.4 %	0.1 %	0.1 %	18.8 %	8.5 %	6.3 %	15.9 %	
Retail gun dealers	4.4	0.3	0.1	0.1	17.6	8.0	5.7	17.0	
Pawnbrokers	13.2	1.0	0.3	0.2	22.1	9.9	7.7	13.2	
More than 3 years after first									
retail purchase									
All retail dealers (retail gun									
dealers and pawnbrokers)	6.9 %	0.4 %	0.1 %	0.1 %	22.9 %	9.1 %	6.6 %	11.8 %	
Retail gun dealers	5.7	0.3	0.1	0.1	21.6	8.6	7.3	14.2	
Pawnbrokers	15.2	1.2	0.2	0.1	26.3	11.6	3.7	5.6	
Number									
3 years or less after									
first retail purchase (retail gu	n								
dealers and pawnbrokers)									
All retail dealers	4,503	319	102	70	10,324	4,681	3,429	8,730	
Retail gun dealers	3,170	218	68	47	7,009	3,195	2,273	6,746	
Pawnbrokers	1,333	101	34	23	3,315	1,486	1,156	1,984	
More than 3 years after first									
retail purchase									
All retail dealers (retail gun									
dealers and pawnbrokers)	5,666	354	101	62	12,559	5,161	3,462	6,490	
Retail gun dealers	4,121	234	83	52	8,606	3,410	2,901	5,653	
Pawnbrokers	1,545	120	18	10	3,953	1,751	561	837	

Sources: Data, Bureau of Alcohol, Tobacco and Firearms; Tables prepared by Glenn L. Pierce, Northeastern University, College of Criminal Justice, Center for Criminal Justice Policy Research.

^{a/} Gun traces without initial purchase data are excluded from these calculations.

^{b/} Percentages are based on the total for each category. For dealers, denominators are 83,502 for all; 72,358 for retail dealers; and 10,144 for pawnbrokers. For traces, the denominators are 54,836 for all; 39,793 for retail dealers; and 15,043 for pawnbrokers.

Appendix B

CATEGORIES OF FEDERAL FIREARMS LICENSEES

Under the Gun Control Act of 1968, there are currently nine different categories of federal firearms licenses, each affording the holder certain privileges and imposing certain responsibilities.

The **Type 01-Dealer license** is the most common type of federal firearms license. It applies to individuals who purchase firearms for resale to law enforcement agencies, the general public or other licensees. Dealers are required to be "engaged in the business" of buying and selling firearms with the principal objective of livelihood or profit. A Type 01 license will not be issued merely to enhance a personal gun collection. However, some Type 01 dealers operate as gunsmiths, receiving and repairing firearms for others. Dealers are required to maintain certain receipt and sale records (chiefly, a written acquisition/ disposition logbook and firearms transaction records), which are subject to a regulatory compliance inspection by ATF every 12 months. Dealers may receive firearms through the mail and may sell a shotgun or rifle to residents of states other than the state they are licensed in, if the sale is legal in both states. The dealer's license is specific to a location and the dealer must maintain regular business hours at that location.

The **Type 02 Pawnbroker license** gives pawnbrokers all the rights and responsibilities of a Type 01 dealer, and in addition, authorizes pawnbrokers to receive firearms "in pawn" as collateral for loans.

The **Type 03 Collector license** allows the holder to receive and sell (across state lines) only firearms classified as "curios and relics" under the Gun Control Act. Collector licensees have no special privileges with regard to firearms that are not curios or relics. Curios and relics are defined as items of special interest to collectors by reason of some quality other than a quality associated with sporting or defensive weapons. To be considered a curio or relic, a firearm must 1) have been manufactured at least fifty years ago, 2) be certified by the curator of a municipal, state or federal museum that exhibits firearms to be curio or relics of museum interest, or 3) derive a substantial amount of their monetary value from the fact that they are novel, rare, bizarre or associated with some historical event, period or figure. ATF may inspect the inventory and records of a licensed collector in a warrantless inspection once during a 12-month period to ensure compliance with GCA record keeping requirements. However, at the collector's option, the compliance inspection may be conducted at an ATF office. Collectors do not have to complete Form 4473 before transferring a curio or relic firearm, but must maintain a logbook that includes purchaser information.

Type 04 and 05 licenses are reserved.

The **Type 06 Ammunition Manufacturer license** applies to manufacturers of ammunition for resale. Ammunition manufacturers are required to maintain only normal commercial records and pay an excise tax on their ammunition directly to ATF. Ammunition manufacturers typically sell to licensed dealers, but may sell directly to the public.

The **Type 07 Firearms Manufacturer license** applies to manufacturers who make firearms for resale. Firearms manufacturers maintain the same general type of logbook kept by dealers and also pay an excise tax on the weapons they manufacture (10% or 11% of the sale price) directly to ATF. Manufacturers of firearms typically sell to licensed dealers, but may sell directly to the public if they prepare and retain firearms transaction records.

The **Type 08 Importer license** applies to importers of firearms or ammunition. Importers must maintain the same general type of logbook kept by dealers and also pay an excise tax directly to ATF on the firearms or ammunition they import. Importers of firearms typically sell to licensed dealers, but may sell directly to the public if they prepare and maintain firearms transaction records. Ammunition importers may sell directly to the public and need not maintain transaction records.

Type 09, 10 and 11 licenses authorize the manufacture, importing, and dealing in destructive devices. These licenses are narrow in scope and comprise a very small percentage of federal firearms licenses.

_	·				OMB No. 1512-0509 (04/30/98
	DEPARTMENT OF T BUREAU OF ALCOHOL, TOB		MS		FOR ATF USE ONLY UNDERPAY
F	EDERAL FIREARMS AND AMMUN				PENALTY
$\overline{}$	CALENDAR QUARTER (Check one)	2. CALENDAR			TOTAL
	JANUARY APRIL - MARCH JUNE	3. TAXPAYER	IDE	ENTIFICATION	EXAMINED DATE:
		NUMBER (oloyer or Social	OTHER
	JULY OCTOBER SEPTEMBER DECEMBER	Security)			o men
4.	ı —	IS MADE BY (Check		•	
	\$ CHEC	K OR		FT (Electronic ınd transfer)	OTHER (Specify)
6.					7. DAYTIME TELEPHONE NUMBER (Includence area code) OF NEW TAXPAYER OR IF YOUR NUMBER CHANGED
	CONTRACTOR DOVIETUEDE IS ANY QUAN	05 IN THIS INSORT		1011	
_	CHECK THIS BOX IF THERE IS ANY CHANGE			,	
	OTHERAL Has this forms to democis fire arms and	INSTRU	CI		
	GENERAL. Use this form to deposit firearms and tax (26 U.S.C. 4181). Your excise tax liability for munition is reporatable on ATF F 5300.26, Federa munition Excise Tax Return. WHO MUST DEPOSIT. If you will be filling a one-return (ATF Form 5300.26) because you are not e	25 and Septemb least 1/12 of the still use this rule quarter; however	arter. For each of the periods of September 16- er 26-30, make a deposit in an amount which is at tax liability for the look-back quarter. You may even if you did not file a return for the look-back , you must have incurred tax and filed a return 26) for your business or trade in a preceding arter.		
	trade or business covered by the return, deposits ATF has informed you, in writing, to file semimont make deposits. Otherwise, make deposits if you liability of more than \$2,000 for a calendar quarter March, April to June, July to September, and Octo	hly returns, do not will have a tax r (January to		for the return for Also, ATF may w	ring a calendar quarter is made late, or if tax due the calendar quarter, you cannot use this rule. ithdraw your right to make look-back quarter re to comply with deposit requirements.
	HOW TO DETERMINE TAX LIABILITY. Complete 5300.26 to determine the amount of tax liability. The which you base your calculations will depend on he rule you follow to deposit tax as explained instructional include any overpayment which you designate on to be applied against your next tax return. Also, you excess amount of any prior deposit for the same cannot be supplied as a supplied and the same cannot be supplied as a supplied and the same cannot be supplied as a supplied and the same cannot be supplied as a suppl	ne tax period on ow often and what on 4. You may ATF Form 5300.26 ou may include the		Form 5300.26) or A first-time filer a covered by the re in an amount not semimonthly peri period of Septem	A first-time filer has never filed a return (ATF has only filed a one-time or occasional return. Iso has not been engaged in business or trade turn. If you are a first-time filer, make a deposit less than 95 percent of your tax liability for each od. The periods are semimonthly except for the ber 16-30 which is split into two periods, Sep-I September 26-30.
4.	HOW OFTEN AND HOW MUCH TO DEPOSIT.			Vou connet use t	his rule if any semimonthly deposit is made late
	a. General Rule. Make your first deposit beginni in which your tax liability exceeds \$2,000 for th The periods for the calendar quarter are semin days and the 16th through the last day of a cale except the period of September 16 through 30. 16-30, there are two deposit periods, September	e calendar quarter. nonthly (first 15 endar month) For September	5.	or if you pay tax I WHEN DEPOSITS A Sunday or legal holic which is not a Saturo	ate due on the return for the calendar quarter. ARE DUE. If a due date falls on a Saturday, day, the date becomes the next succeeding day day, sunday or legal holiday. This rule does not sit for the period September 16-25.
	September 26 through 30. The amount of your deposit for the first deposit quarter must be at least equal to the unpaid tax quent deposits must be at least equal to the an liability incurred for the period.	cliability. Subse- nount of the tax		semimontly perio deposit for the fir made by March 2 period of March (deposit by the 9th day following the end of the dexcept September 16-30. For example, the st semimonthly period of March (1-15) must be 4. The deposit for the second semimonthly 16-31) must be made by April 9.
	If you expect your tax liability will exceed \$2,00 calendar quarter, you may be able to use the lo first-time filer rules.	ook-back quarter or		same month. If S	rough 25. Deposit by the September 28 of the eptember 28 is a Saturday, the deposit is due er 27. If September 28 is a Sunday, the deposit eptember 29.
	 b. Look-back quarter rule. The look-back quarter preceding calendar quarter. For example, the 	ook-back quarter		c. September 26 th	rough 30. Deposit by the following October 9.
	for July through September 1995 is January thi Except for September 16-30, make a deposit fo ly period in an amount which is at least 1/6 of t	rough March 1995. or each semimonth-	6.	case of deposits of \$ dressed and mailed	DERPAYMENT, AND PENALTY. Except in the 20,000 or more, a deposit which is properly adwill be considered timely if the U.S. Postal Sereast 2 or more days before the due date for the

ATF F 5300.27 (3-97) PREVIOUS EDITIONS ARE OBSOLETE

B-2 February 2000

OMB. No. 1512-0507 (03/31/2002)

DEPARTMENT OF THE TREASURY BUREAU OF ALCOHOL, TOBACCO AND FIREARMS FEDERAL FIREARMS AND AMMUNITION

		011121 1101	.0.2 000.	(00/01/2002
		FOR ATF USE O	ONLY	
TAX	\$			
PENALTY	\$			
INTEREST	- \$			
TOTAL	\$			
EXAMINED	D BY:		DATE:	
OTHER				

EXCISE IAX RETURN		IAL \$							
(Prepare in Duplicate - See Attached Instruction	EX	AMINED BY:	DATE:						
			ОТІ	HER					
PA	ART I -	GENERAL							
NAME, TRADE OR BUSINESS NAME, AND ADDRESS (mailing location) OF TAXPAYER (number, street, city, State and ZIP Cod		2. TELEPHON changed)	IE N	UMBER (If new taxpayer, or	if your phone number				
		3. EMPLOYER OCCASION	R IF FILING ONE-TIME OR Y NUMBER						
			4. IF FINAL, ONE-TIME OR OCCASIONAL RETURN (see instruction 9), CHECK THIS BOX						
		5. PAYMENT, I	IF A	NY, FOR THIS RETURN MA	DE BY:				
CHECK IF ABOVE INFORMATION HAS CHANGED SINCE FILIN LAST RETURN.	NG	CHECK OF		ER EFT OTHER (S	Specify)				
PART II - COMPUTATION OF TA	AX ON	SALES OR USE	S DI	URING TAX PERIOD					
6. TAX PERIOD (see instruction 3) STARTS ON/	./	AND ENDS	ON.	//					
(month, day, y	year)			(month, day, year)					
TOTALS DURING TAX PERIOD		PISTOLS AND REVOLVERS		OTHER FIREARMS	SHELLS AND CARTRIDGES				
7. ALL ARTICLES SOLD by sale price	\$		\$	\$					
8. ARTICLES SOLD TAX-FREE OR TAX EXEMPT by sale price									
9. TAXABLE SALES (line 7 minus line 8)									
10. NET ADJUSTMENTS TO SALE PRICE OF TAXABLE SALES MADE DURING PERIOD (show decrease in parentheses)									
11. ADJUSTED TAXABLE SALES (line 9 plus or minus line 10)									
12. TAXABLE USE OF ARTICLES by taxable sale price									
13. TAXABLE AMOUNT OF SALES AND USES (line 11 plus line 12,)								
14. TAX RATE		10%		11%	11%				
15. AMOUNT OF TAX (multiply line 13 by line 14)	\$		\$	\$					
PART III - COMPUTATIO	N OF T	AX LIABILITY F	OR	TAX PERIOD					
16. TOTAL OF AMOUNTS FROM LINE 15					\$				
17. ADJUSTMENTS INCREASING AMOUNT DUE (line 33, Schedu	ıle B)				\$				
18. GROSS TAX DUE (line 16 plus line 17)					\$				
19. ADJUSTMENTS DECREASING AMOUNT DUE (line 39, Schede	ule C)	(Cannot be more	tha	n the amount on line 18.)	\$				
20. NET TAX LIABILITY (Line 18 minus line 19. Should agree with I	line 27,	Schedule A. Ca	anno	t be less than zero.)	\$				
21. TOTAL DEPOSITS FOR TAX PERIOD					\$				
► COMPARE LINE 20 TO LINE 21 A	ND CO	MPLETE LINE 2	2 0	R 23 AS APPLICABLE ◀	1				
22. BALANCE OF TAX DUE (amount that line 20 exceeds line 21)					\$				
23. CHECK WHAT YOU WANT DONE WITH THE AMOUNT THAT LI	NE 21	EXCEEDS LINE	20.						
REFUND TO ME OR APPLY TO MY NEXT TAX R	ETURN	I (show in Sched	dule	C of next tax return)	\$				
ATF F 5300.26 (3-99) PREVIOUS EDITION MAY BE USED									

	SCHEDULE A - STATEMENT OF N	NET TAX LIABILITY (DURING TAX PERIC	D	
DEPOSIT PERIOD (a)	NET TAX LIABILITY (b)	DEPOS	IT PERIOD (a)		NET TAX LIABILITY (b)
24. FIRST MONTH Day 1 through 15 Day 16 through last day	\$ \$	26. THIRD MON Day 1 through Day 16 through	h 15		
25. SECOND MONTH Day 1 through 15 Day 16 through last day	\$ \$	27. TOTAL OF CO	OLUMN (b)	\$ \$	
*For the period of September	16-30, show a separate amount for Septen				
EVEL ANIATION OF IND	SCHEDULE B - EXPLANATIONS	ON OF INCREASING	ADJUSTMENTS AMOUNT OF	AD II ISTME	ENTO
EXPLANATION OF IND	IVIDUAL ERRORS OR TRANSACTIONS (a)	(b) TAX	(c) INTER		(d) PENALTY
28.		\$	\$	\$	
29.					
30.					
31.					
32. TOTALS OF COLUMNS	b), (c) and (d)	\$	\$	\$	
33. TOTAL ADJUSTMENTS	NCREASING AMOUNT DUE (line 32, col.	(b) plus cols. (c) and	(d)):	\$	
	SCHEDULE C - EXPLANATION				
EXPLANATI	ON OF INDIVIDUAL ERRORS OR TRANS/ (a)	ACTIONS	(b) TA		ADJUSTMENTS (c) INTEREST
34.			\$	\$	(-)
35.					
36.					
37.					
38. TOTALS OF COLUMNS	b), (c) and (d)		\$	\$	
39. TOTAL ADJUSTMENTS	DECREASING AMOUNT DUE (line 38, col	. (b) plus cols. (c)):		\$	
	CER	TIFICATION			
included in the price of the ar available to establish this fact The tax in schedule C for over	rpayments other than under 26 U.S.C. Sect ticle with respect to which it was imposed n; or (2) has been repaid to the ultimate pur rpayments under 26 U.S.C. Section 6416(b) section 6416(b)(3) on tax-paid articles used	or collected from a vechaser of the article but (1) for certain price r	endee and for which by me. readjustments, section	I have iden on 6416(b)(tified the nature of evidence 2) for certain uses, sales or
with respect to which it was in	mposed nor collected from a vendee and for consent of the ultimate vendor to the allow	which I have identifie			
	rpayments under 26 U.S.C. Section 6416(b) account to me pursuant to the original sales			been repai	d or credited to the
	eclare that I have examined this return (inc. and belief it is true, correct, and includes all				
40. DATE 41. S	IGNATURE	41.	TITLE		
		I			ATF F 5300.26 (3-99

B-4 February 2000

GENERAL INSTRUCTIONS

- GENERAL. Liability for the manufacturers excise tax under 26 U.S.C. 4181 (pistols, revolvers other firearms, and shells and cartridges) is reported using this form. tax is imposed on the sale or use of firearms or ammunition by the manufacturer or importer.
- 2. HOW TO PREPARE. Follow all the instructions and complete this form in duplicate. Complete each part and schedule of this return. If not applicable, write i0î or inone. Be sure to sign your return. Keep a copy for your records for at least 3 years. Use blank sheets if additional space is needed. Mark each sheet with your name, employer identification or social security number, the tax return period and the item number.
- 3. HOW OFTEN AND WHEN TO FILE. If a filing date of a return falls on a Saturday, Sunday or legal holiday, the filing date becomes the next succeeding day which is not a Saturday, Sunday or legal holiday. Also, a taxpayer may apply to extend the filing date on ATF F 5600.38 because of temporary conditions beyond the taxpayer's control.
 - a. Quarterly. You are generally required to file a return for a calendar quarter in which a tax liability is incurred. Calendar quarters are 3month periods ending March 31, June 30, September 30, and December 31. However, you are not required to file a return for a calendar quarter in which no tax liability has been incurred.

A calendar quarter return id due no later than 1 month after the end of that quarter (April 30, July 31, October 31, and January 31). When you have made sufficient and timely deposits of tax (see instruction 6) for the return, an additional 10 days may be taken to file the return.

- b. Annually. If you filed a return for this tax before but have not tax liability for an entire calendar year and have not filed a final return (see instruction 9), then your annual return is due not later than January 31st of the following year.
- c. Monthly or Semimonthly. File monthly or semimonthly returns when ATf notifies you to do so in writing. A monthly return is due 15 days following the month. a semimonthly period.
- 4. WHERE AND HOW TO FILE. Send this return to the address listed below that is appropriate for your principal place of business or of residence. Include your payment of the amount owed on line 22. Please make checks or money orders payable to the Bureau of Alcohol, Tobacco and Firearms and write your employer identification or social security number on all checks or money orders.

State of Your
Principal Place
of Business OR
Residence:

All states and DC

PR or VI

Send To:
Send To:
Bureau of ATF
Excise Tax

P.O. Box 360804
Pittsburgh, PA 15251-6804

Federal Building, Room 659
Carlos Chardon Street
Hato Rey, PR 00918

- 5. TIMELY FILING. A tax return and any accompanying payment will be considered timely filed if it is mailed by the due date. The official postmark of the U.S. Postal Service on the envelope or on the sender's receipt of certified mail is evidence of the date of mailing. Otherwise, the taxpayer has the burden of proving the date of filing.
- 6. DEPOSITS OF TAX. if you will be filing a one-time or occasional return because you are engaged in any trade or business covered by this return, deposits are not required. If ATF has informed you, in writing, to file semimonthly returns, do not makde deposits. Otherwise, make deposits if you will have a tax liability of more than \$2,000 for a calendar quarter. ATF F 5300.27 must accompany the tax deposit and refer to this form for additional instructions on how to make deposits.

7. OVERPAYMENTS AND UNDERPAYME NTS. Do not file amended returns for overpayments and underpayments or for any other reason. Tax overpayments may be claimed as credits in Schedule C or by filing a claim for refund on ATF F 2635 (5620.8). Tax overdeposited for a quarterly return can be refunded on that quarteris return on line 23. ATF Announcement 94-9 contains additional information about credits and refunds. Underpayments can be paid through an entry in Schedule B or according to the instructions of the appropriate ATF office listed in instruction 10.

The law provides for the payment of interest on underpayments and on **some** overpayments of tax. Compute interest, if applicable, at the rate prescribed by 26 U.S.C. 6621.

- RECORDS. Every taxpayer must keep records to support all entries made on this return. Generally, records must be kept at least 3 years from the date the tax return is filed.
- 9. FINAL RETURN. If you permanently cease operations related to the return, check the box in line 4 and attach a statement of: (a) who (name) will keep the records; (b) the location (address) of the records; (c) whether the business was transferred to another person; and (d) to whom (name and address) the business was transferred. Also, if you making a one-time or occasional importation and are not engaged in any business related to the return, check the box in line 4.
- ADDITIONAL INFORMATION. If you have questions about this tax return or need assistance, please contact the appropriate ATF office listed below.

State of Your Principal Place of Business OR Residence:

Office to contact:

BATF

All states and DC National Revenue Center

550 Main Street

Cincinnati, OH 45202-3263 513-684-3817 or 800-398-2282

PR or VI Chief, Puerto Rico Operations

Federal Building, Room 659 Carlos Chardon Street Hato Rey, PR 00918 809-766-5584

SPECIFIC INSTRUCTIONS

LINE 5. Payment of tax by EFT (electronic funds transfer) requires that you notify ATF. Refer to ATF P 5000.11.

PART II. Entries on the lines in Part ii are limited to the sales and uses occurring during the tax period specified in line 6. You can use Schedule C to show tax decreases for sales or uses reported as taxable in this or previous tax returns that are resold for certain tax-free purposes or determined later to qualify as tax-free. Use Schedule B for tax on sales or uses that occurred in a previous tax period but were NOT included in the return for that period.

LINE 7. Enter the dollar amount of your total sales of taxable articles, including tax-exempt or tax-free sales during the tax period stated in line 6. Do not include articles of which you are not considered to be the manufacturer or importer for purposes of this excise tax. Except for leases and certain installments sales, you must include all sales even if your customers have not paid.

For most sales and taxpayers, the sale prices are stated on the invoices to their customers. This line should also include the dollar value of things other than money to be given in consideration for the article, such as services, personal property, and articles traded in.

ATF F 5300.26 (3-99)

Do not include the sale price of a non-taxable article unless it was sold as a unit with the taxable article. When a taxable article is sold as a unit with a non-taxable article (for example, a pistol and holster) or with extra parts or accessories, then enter the sale price of the unit. if a taxable sale, adjust the unitis sale price on line 10 to exclude the non-taxable article, part or accessory.

LINE 8. Enter the sale prices of all articles included in line 7 that you sold tax-free or tax-exempt. Do not include the sale of articles sold taxpaid to customers who later resell r use the articles for a tax-free purpose; however, you may take a credit in Schedule C or file a claim for refund.

You and your customer may need a Certificate of Tax-Free Registry (ATF F 5300.28). Refer to ATF Industry Circular 93-5 about selling articles tax-exempt or tax-free. Failure to follow requirements or to have a Certificate may result in additional taxes, penalties and interest.

LINE 10. Enter on line 10 the net amount of adjustments to the sale prices of taxable sales of line 9 during the tax return period.

Decreasing adjustments are allowed for certain items if included in the sales price to your customer. 27 CFR 53.61(b), and 53.91-93 describe these exclusions from the sale price. These exclusions include the following items when included in the sales price of the article and not as a separate charge: this excise tax, certain expenses related to the transportation and delivery of articles to customers, carrying finance or service charges for credit sales, extra and identical parts, accessories, and non-taxable articles sold in combination with a taxable article. Also, price readjustments in the same tax period in which the sale occurs may also be taken in this line, as an adjustment to the tax in Schedule C, or used in determining the sales price (line 7).

Do not use line 10 to subtract the sales price, including excise tax, you paid to another manufacturer or importer. If you further manufacture articles on which excise tax was paid by another person, then a credit can be taken in Schedule C or a claim for refund may be filed.

Increasing adjustments. You may have to increase the sale price of an article from the amount shown on your invoice. Include any charge which is required to be paid as a condition of your sale of a taxable article and is not specifically excluded. Such charges may include warranty, tool and die, packing or special handling charges and taxes other than this excise tax. Refer to 267 CFR 53.91 for further information.

Constructive Sale Price. A decreasing or increasing adjustment to a sale price may be necessary because of the type of sale. Articles sold at retail, on consignment, or in sales not at arms length (for example, between affiliated companies) and at less than fair market value require constructive sale prices. Usually, the constructive sale price differs from the sales price at which you sold the article; therefore, an adjustment is necessary. Refer to 27 CFR 53.94-97.

LINE 12. Tax is imposed on your business use of taxable articles that you manufactured or imported. If you regularly sell the articles, compute the tax based on the lowest established wholesale price. Enter the sum of the prices for the articles used. Use, among other acts, includes loans of articles for display, demonstration or familiarization, or for further manufacture of an article not subject to any Federal manufacturers excise tax (26 U.S.C. Chapter 32). Refer to 27 CFR 53.111-115 and ATF Announcement 93-23.

LINE 19. The amount shown on line 19 cannot exceed the amount on line 18. Any excess should be carried over as a credit to your next tax return in Schedule C or claimed as a refund.

LINE 21. Enter the total amount of deposits made on ATF F 5300.27 for the tax return period.

LINE 22. Make checks or money orders payable to the Bureau of Alcohol, Tobacco and Firearms and write your employer identification or social security number on the check or money order.

SCHEDULE A. If you are required to deposit taxes (see general instruction 6), complete this schedule. Start entering your tax liability beginning with the period in which your unpaid tax liability exceeds \$2,000. For the remaining period(s) during the quarter, enter the tax liability based on what line 20 of this return would show if the return was completed just for that period. Adjustments (Schedules B and C) may not made earlier than the period in which they arose.

SCHEDULES B AND C. Use these schedules to show underpayment of tax due on past returns or to claim credit for overpayments of tax paid or for authorized reductions of tax. The amount of credit claimed in Schedule C cannot exceed the amount on line 18. Carry over any excess credit to the next tax return or file ATF F 2635 for a refund.

Fully explain all entries in Schedules B and C. Any claim for credit must be explained sufficently to determine the legitimacy and circumstances of the credit and must be supported by the evidence prescribed in 27 CFR Part 53 and 27 CFR 70.123.

LINES 41-42. If the taxpayer is an individual, the individual must sign. If the taxpayer is a corporation, the president, vice-president or other principal officer must sign. If the taxpayer is a partnership or other unincorporated organization, a responsible and authorized member officer having knowledge of its affairs, must sign. If the taxpayer is a trust or estate, the fiduciary must sign. An agent of the taxpayer may sign if an acceptable power of attorney is filed with the appropriate ATF office.

PAPERWORK REDUCTION ACT NOTICE

This request is in accordance with the Paperwork Reduction Act of 1995. The information collection is mandatory pursuant to 26 U.S.C. 6302. The purpose of this information collection is to correctly identify the taxpayer and to correctly credit the taxpayer's liability.

The estimated average burden associated with this collection of information is 7 hours per respondent. Comments concerning the accuracy of this burden should be directed to the Reports Management Officer, Document Services Branch, Bureau of Alcohol, Tobacco and Firearms, Washington, DC 20226.

An agency may not conduct or sponsor, and a person is not required to respond to, a collection of information unless it displays a currently valid OMB control number.

B-6 February 2000

OMB No. 1512-0030 (06/30/00)

DEPARTMENT OF THE TREASURY BUREAU OF ALCOHOL, TOBACCO AND FIREARMS ANNUAL FIREARMS MANUFACTURING AND EXPORTATION REPORT UNDER 18 U.S.C. CHAPTER 44, FIREARMS

			(See Instructions	on Reverse)						
1.	NAME OF LICENSEE		2. TRADE NAME (If any)								
3.	FEDERAL FIREARMS LI	CENSE NUMBE	R		4. EMPLOYER IDENTIFICATION NUMBER (EIN)						
5.	ADDRESS (Number, stre	eet, city, state, Zl	P Code)		6. MAIL ADDRESS (If different than item 5)						
7.	REPORTING PERIOD OF	F THIS REPORT			1						
	a. ANNUAL FOR CALENDAR YEAR ENDING DECEMBER 31, 19										
		OR, IF	BUSINESS HA	S BEEN DISCON	NTINUED						
	b. FINAL REPO	RT FOR THE PE	ERIOD JANUAR	/ 1, 19 THI		discontinuance)					
8.	NUI					D COVERED BY omplished, enter					
	TYPE OF FIREARM NUMBER OF FIREARMS PRODUCED BY CALIBERS PRODUCED (pistols and revolvers only)							TOTAL PRODUCTION			
	TO .22 TO .25 TO .32 TO .380 TO 9MM PARA.						TO .50				
a.	PISTOL										
		TO .22	TO .32	TO .38 SPEC.	TO .357 MAG.	TO .44 MAG.	TO .50				
b.	REVOLVERS										
С.	RIFLES										
d.	SHOTGUNS AND COMBINATION GUNS										
e.	MACHINE GUNS										
f.	ANY OTHER WEAPON (NFA)						-				
g.	MISCELLANEOUS FIREARMS (Identify type)										
9.	NUMBER (OF FIREARMS, E			OVERED BY THI complished, enter		CH WERE EXPOR	TED			
	TYPES OF FIRE	EARMS EXPORT	ED	QUANTITY	TYPE	QUANTITY					
а.	PISTOL				e. MACHINE (
b.	REVOLVERS				f. ANY OTHER						
c.	c. RIFLES				g. MISCELLAN (Identify typ						
d. SHOTGUNS AND COMBINATION GUNS					h. [RESERVEI						
Un	der penalties of perjury, I d	leclare that I have	e examined this	report and, to the	e best of my know	wledge and belief	, it is true, correct a	and co	omplete.		
10.	NAME				11. TITLE						
12	SIGNATURE				13. TELEPHONE NUMBER 14. DA						
AT	F F 5300.11 (6-97) PREV	IOUS EDITIONS	ARE OBSOLET	Ē							
	(,										

Instructions for the Preparation of ATF F 5300.11

1. REPORTING:

- (a) THOSE FEDERAL FIREARMS LICENSEES who hold either a Type 07 (manufacture of firearms), or a Type 10 (manufacture of destructive devices) must file in compliance with 27 CFR ß 178.126.
- (b) EVEN IF THERE HAS BEEN NO PRODUCTION, A REPORT MUST BE FILED.
- (c) MANUFACTURERS HAVE UNTIL APRIL 1ST to submit an annual report covering the preceding year's business activity. Prepare the report in duplicate, and retain a copy for your file.
- (d) A FINAL REPORT MUST BE FILED if the manufacturing license is discontinued during the year. Please submit a report no later than 30 days following the end of your business activity. Include the date in Item 7B of the form.
- (e) MAIL THE ORIGINAL COPY TO

Bureau of Alcohol, Tobacco and Firearms 650 Massachusetts Ave., N.W., Room 5100 Washington, DC 20226

OR THIS REPORT MAY BE FAXED TO ATF AT: (202) 927-8601.

2. TERMS USED IN THIS REPORT HAVE THE FOLLOWING MEANINGS:

- (a) PRODUCTION Firearms manufactured during the Calendar Year, to include separate frames or receivers, actions or barreled actions, disposed of in commerce. A manufacturer who uses these items, produced by another licensed manufacturer, in the assembly and production of complete firearms, will include the manufacture of these firearms in this report. Separate frames or receivers, actions or barreled actions, are to be included in this report when they are exported or disposed of in commerce to a person other than a licensed manufacturer. PLEASE SEE EXCEPTIONS NOTED IN INSTRUCTION NUMBER 3.
- (b) PISTOL A firearm designed and intended to be fired by one hand, the cartridges for which must be inserted directly into the chamber which must be inserted directly into the chamber which is an integral part of the barrel.
- (c) REVOLVER A firearm designed and intended to be fired by one hand, the cartridges for which must be inserted in individual chambers successively in alignment with the barrel and firing pin.
- (d) RIFLE A firearm designed and intended to be fired from the shoulder and using a fixed metallic cartridge to fire a single projectile through a rifled bore.
- (e) SHOTGUN A firearm designed and intended to be fired from the shoulder and using a fixed shotgun shell to fire through a smooth bore.
- (f) COMBINATION GUN A firearm designed and intended to be fired from the should, having two dissimilar barrels, or more than two barrels which are rifled, smooth bore, or a combination thereof.
- (g) MACHINEGUN Any weapon which shoots, is designed to shoot, or can be readily restored to shoot, automatically more than one shot without manual reloading by a single function of the trigger, the frame or receiver of any such weapon, any combination of parts designed and intended for use in converting a weapon into a machinegun, and any combination of parts from which a machinegun can be assembled if such parts are in the possession or under the control of a person.

- (h) ANY OTHER WEAPON Any weapon or device capable of being concealed on the person from which a shot can be discharged through the energy of an explosive, a pistol or revolver having a barrel with a smooth bore designed or redesigned to fire a fixed shotgun shell, weapons with combination shotgun and rifle barrels 12 inches or more, less than 18 inches in length, from which only a single discharge can be made from either barrel without manual reloading, and shall include any such weapon which may be readily restored to fire. Such term shall not include a pistol or a revolver having a rifled bore, or rifled bores, or weapons designed, made, or intended to be fired from the shoulder and not capable of firing fixed ammunition.
- MISCELLANEOUS FIREARMS Any firearms not defined above such as pen guns, starter guns, silencers, etc. You must identify or briefly describe the firearm. Attach a separate sheet if necessary.
- 3. SHOULD ALL OF YOUR PRODUCTION FALL WITHIN THE FOLLOW-ING CATEGORIES, YOUR REPORT WOULD REFLECT 101 [ZERO]:
 - (a) Firearms produced solely for the official use of the Armed Forces of the United States;
 - (b) Firearms disposed of to another licensed firearms manufacturer for the purposes of final finishing and assembly;
 - (c) Destructive devices as defined under 18 U.S.C. ß 921(a)(4) and 26 U.S.C. ß 5845(f);
 - (d) Antique firearms as defined under 18 U.S.C. ß 921(a)(16);
 - (e) Firearms incorporating frames or receivers of foreign manufacture; or
 - (f) Firearms remanufactured or customized and previously in the possession of nonlicensees.
- 4. EXECUTION. Every report must be executed (signed) by a person authorized to sign and be responsible for the completeness and accuracy of the information furnished.

PAPERWORK REDUCTION ACT NOTICE

This form is in accordance with the Paperwork Reduction Act of 1995. The information you provide is used to compile statistics on the manufacture and exportation of firearms. The furnishing of this information is mandatory (18 U.S.C. ß 921(g)).

The estimated average burden associated with this collection of information is 45 minutes per respondent or recordkeeper, depending on individual circumstances. Comments concerning the accuracy of this burden estimate and suggestions for reducing this burden should be addressed to Reports Management Officer, Document Services Branch, Bureau of Alcohol, Tobacco and Firearms, Washington, DC 20226.

An agency may not conduct or sponsor, and a person is not required to respond to, a collection of information unless it displays a currently valid OMB control number.

B-8 February 2000

ATF F 5300.11 (6-97)

OMB NO. 1512-0129 TRANSFEROR'S TRANSACTION

DEPARTMENT OF THE T					
BUREAU OF ALCOHOL, TOBACCO FIREARMS TRANSACTION RECORD PA	RT I - OVER-THE-COUNTER				
NOTE: Prepare in original only. All entries on this form mu	st be in ink. See Important Notices, Definitions and Instructions				
	ETED PERSONALLY BY TRANSFEREE (BUYER) 2. HEIGHT 3. WEIGHT 4. RACE				
1. TRANSFEREE'S (Buyer's) NAME (Last, First, Middle)	MALE				
	FEMALE				
5. RESIDENCE ADDRESS (No., Street, City, County, State	6. BIRTH DATE 7. PLACE OF BIRTH (City) MONTH DAY YEAR STATE OR FOREIGN COUNTRY				
	STATE OR FOREIGN GOOMITT				
8. OPTIONAL INFORMATION - The information requeste the sale and avoid the possibility of being misidentified	d in this item (8) is strictly optional but will help to ensure the lawfulness of las a felon or other prohibited person.				
	ATION NUMBER MISCELLANEOUS NUMBER (Military ID, etc.)				
A					
 CERTIFICATION OF TRANSFEREE (Buyer) - Questions a. question. 	through I. must be answered with a "yes" or a "no" in the box at the right of the				
 Are you the actual buyer of the firearm indicated on thi form? If you answer "no" to this question the dealer can transfer the firearm to you. (See Important Notice 1.) 					
b. Are you under indictment or information in any court for crime for which the judge could imprison you for more one year? An information is a formal accusation of a comade by a prosecuting attorney.	than h Are you an alien illegally in the United States?				
c. Have you been convicted in any court of a crime for wh the judge could have imprisoned you for more than one year, even if the judge actually gave you a shorter sent (See Important Notice 5 and EXCEPTION.)	i. Have you ever renounced your United States citizenship?				
d. Are you a fugitive from justice?	j. Are you subject to a court order restraining you from harassing, stalking, or threatening an intimate partner or child of such partner? (See Important Notice 6 and Definition 4.)				
Are you an unlawful user of, or addicted to, marijuana, any depressant, stimulant, or narcotic drug, or any oth controlled substance?	k. Have you been convicted in any court of a misdemeanor crime of domestic violence? This includes any misdemeanor conviction involving the use or attempted use of physical force committed by a current or former spouse, parent, or guardian of the victim or by a person with a similar relationship with the victim. (See Definition 5.)				
f. Have you ever been adjudicated mentally defective or you been committed to a mental institution?	have I. Are you a citizen of the United States?				
m. What is your State of residence?(State)	If you are not a citizen of the United States, you have a State of residence only if you have resided in the State for at least 90 days prior to the date of this sale. (See Definition 6.)				
TO QUESTION 9b IS PROHIBITED FROM PURCHASING TO ANY OF THE QUESTIONS 9c THROUGH 9k IS PROH UNDERSTAND THAT THE MAKING OF A FALSE ORAL MISREPRESENTED IDENTIFICATION WITH RESPECT T FURTHER UNDERSTAND THAT MY REPETITIVE PURC	ID CORRECT. I UNDERSTAND THAT A PERSON WHO ANSWERS "YES" A FIREARM. I UNDERSTAND THAT A PERSON WHO ANSWERS "YES" IBITED FROM PURCHASING OR POSSESSING A FIREARM. I ALSO OR WRITTEN STATEMENT OR THE EXHIBITING OF ANY FALSE OR TO THIS TRANSACTION IS A CRIME PUNISHABLE AS A FELONY. I HASE OF FIREARMS FOR THE PURPOSE OF RESALE FOR LIVELIHOOD IE IS A VIOLATION OF LAW. (SEE IMPORTANT NOTICE 7.)				
TRANSFEREE'S (Buyer's) SIGNATURE	DATE				
ATF F 4473 (5300.9) PART I (10-98) PREVIOUS EDITIONS	RE OBSOLETE				

ATF F 4473 (5300.9) PART I (10-98)

·	<u> </u>				Form App	proved: O	MB NO. 15	012-0130 (12/3	1/2000
DEPARTMENT OF THE TREASURY BUREAU OF ALCOHOL, TOBACCO, AND FIREARMS FIREARMS TRANSACTION RECORD PART IINON-OVER-THE-COUNTER				TRANSFEROR'S TRANSACTION SERIAL NUMBER					
NOTE: Prepare in duplicate. All entries on this form r				on book	· · · · · ·	<u> </u>			
SECTION AMUST BE COMPLETED						nd Instruc	tione on r	rayaraa)	
				2. HEIGI		3. WEIG		4. RACE	
1.TRANSFEREE'S(Buyer's) NAME(Last, First, Middl	(A) MAL		FEMALE	2. HEIGI	пі	3. WEIG	1111	4. HACE	
	IA. SOCIAL SE	CONIT	NOMBER						
5. RESIDENCE ADDRESS (No., Street, City, County	/ State, ZIP Code))		6. D	ATE OF E	BIRTH	i .	E OF BIRTH	
				MONTH	DAY	YEAR	CITY, S	STATE	
							OR		
							FOREIGN	COUNTRY	
 CERTIFICATION OF TRANSFEREE (Buyer)- with a "yes" or a "no" inserted in the box at the 			nay subject you	to crimina	l prosecu	tion. Eac	h questio	n must be ans	wered
a. Are you under indictment or information* in ar			c. Are you a fugitive from justice?						
crime punishable by imprisonment for a term of year? *A formal accusation of a crime made l			d Are you an	unlawful u	ser of or	or addicted to marijuana or any			
ing attorney, as distinguished from an indictme								er controlled	
by a grand jury.	•		substance?			-	•	-	
			e. Have you e				e or have		
b. Have you been convicted in any court of a crir	me punishable		you ever be						
by imprisonment for a term exceeding one year yes" answer is necessary if the judge could h			f. Have you ev			rom the Ar	mea Force	es under	
sentence of more than one year. A "yes" ans			g. Are you an a			vited State	62		
required if you have been pardoned for the cri	ime or the		-						
conviction has been expunged or set aside, or your civil rights restored and, under the law w			h. Are you a p States, has					e United	
conviction occurred, you are not prohibited fro			<u> </u>			···········		·	
			i. Are you subject to a court order restraining you from harassing, stalking or threatening an intimate partner or child						
possessing any firearm).		1							
possessing any firearm). Subject to penalties provided by law, I swear that the case of a shotgun or rifle, I am 18 years or mo from receiving a firearm in interstate or foreign co	ore of age; that I ommerce, and the	am not at my re	harassing, sof such part of such part arm other than a prohibited by the sceipt of this fire	stalking or tner? (Sec shotgun e provisio earm will n	threaten Definition or a rifle, or s of Cha ot be in v	ing an inti on #4 on ro I am 21 yeapter 44 o iolation of	mate part everse.) ears or me f Title 18, any statu	ner or child ore of age, or United State Ite of the Stat	Code, or
possessing any firearm). Subject to penalties provided by law, I swear that the case of a shotgun or rifle, I am 18 years or mo	ore of age; that I ommerce, and the which I reside. Fo	am not at my re urther, t	harassing, so of such part arm other than a prohibited by the secipt of this fire	stalking or tner? (Sec shotgun e provisio earm will n	threaten Definition or a rifle, or s of Cha ot be in v	ing an inti on #4 on ro I am 21 yeapter 44 o iolation of	mate part everse.) ears or me f Title 18, any statu	ner or child ore of age, or United State Ite of the Stat	Code, or
possessing any firearm). Subject to penalties provided by law, I swear that the case of a shotgun or rifle, I am 18 years or mo from receiving a firearm in interstate or foreign copublished ordinance applicable to the locality in which the firearm will be delivered a TITLE	ore of age; that I ommerce, and the which I reside. Fo	am not at my re urther, t	harassing, sof such part of such part arm other than a prohibited by the eceipt of this fire the true title, na	stalking or tner? (Sec shotgun e provisio earm will n	threaten Definition or a rifle, or s of Cha ot be in v	ing an inti on #4 on ro I am 21 yeapter 44 o iolation of	mate part everse.) ears or me f Title 18, any statu	ner or child ore of age, or United State Ite of the Stat	Code, or
possessing any firearm). Subject to penalties provided by law, I swear that the case of a shotgun or rifle, I am 18 years or mo from receiving a firearm in interstate or foreign copublished ordinance applicable to the locality in withe locality to which the firearm will be delivered a TITLE ADDRESS	ore of age; that I ommerce, and th which I reside. Fo are:	am not at my re urther, t	harassing, of such part arm other than a prohibited by the aceipt of this fire the true title, na	stalking or tner? (See a shotgun ne provisio parm will n me, and ac	threaten e Definition or a rifle, ns of Cha ot be in v	ing an inti on #4 on n I am 21 ye apter 44 o iolation of the princi	mate parti everse.) ears or mo f Title 18, f any statu ple law er	ner or child ore of age, or United State: ute of the Stat forcement of	s Code e or licer of
possessing any firearm). Subject to penalties provided by law, I swear that the case of a shotgun or rifle, I am 18 years or mo from receiving a firearm in interstate or foreign copublished ordinance applicable to the locality in withe locality to which the firearm will be delivered a	ore of age; that I ommerce, and the which I reside. For are: //e are true and co	am not at my re urther, t	harassing, of such parl arm other than a prohibited by the sceipt of this fire the true title, na AME	stalking or tner? (Sea shotgun se provisio sarm will n me, and ac person wh y Federal	threatenie Definition or a rifle, ns of Chaot be in voldress of the control of th	ing an inti on #4 on n I am 21 ya pter 44 o iolation of the princi	mate partieverse.) ears or me f Title 18, i any statu ple law er any of th and that t	ner or child ore of age, or United States tte of the Stat nforcement of	code, e or licer of tions is
possessing any firearm). Subject to penalties provided by law, I swear that the case of a shotgun or rifle, I am 18 years or mo from receiving a firearm in interstate or foreign copublished ordinance applicable to the locality in withe locality to which the firearm will be delivered a TITLE ADDRESS I also hereby certify that the answers to the above prohibited from purchasing and/or possessing a false oral or written statement or the exhibiting of a felony.	ore of age; that I ommerce, and the which I reside. For are: //e are true and co	am not at my re urther, t	harassing, of such parl arm other than a prohibited by the sceipt of this fire the true title, na AME	stalking or tner? (Sea shotgun se provisio sarm will n me, and ac person wh y Federal	threatenie Definition or a rifle, ns of Chaot be in voldress of the control of th	ing an intinn #4 on n I am 21 yea I am 21	mate partieverse.) ears or me f Title 18, i any statu ple law er any of th and that t	ner or child ore of age, or United States tte of the Stat nforcement of	code, e or licer of tions is
possessing any firearm). Subject to penalties provided by law, I swear that the case of a shotgun or rifle, I am 18 years or mo from receiving a firearm in interstate or foreign copublished ordinance applicable to the locality in with the locality to which the firearm will be delivered a TITLE ADDRESS I also hereby certify that the answers to the above prohibited from purchasing and/or possessing a false oral or written statement or the exhibiting of a felony. TRANSFEREE'S (Buyer) SIGNATURE	ore of age; that I ommerce, and the which I reside. For are: 'e are true and co firearm, except a f any false or mis	am not at my re urther, to NA	harassing, of such part arm other than a prohibited by the sceipt of this fire the true title, nather than a prohibited by the true title, nather than a prohibited by the service of the	stalking or tner? (Sea a shotgun as provisio ee provisio earm will n me, and a person wh y Federal ion with re	threatens Definition or a rifle, ns of Cha ot be in v ddress of	ing an inti on #4 on n I am 21 ye apter 44 o iolation of the princi s "Yes" to o underst this transa	mate parterers.) ears or mr first 18, any statuple law er any of the and that taction is a	ner or child ore of age, or United State: the of the Stat offorcement of	Code, or iicer of tions is
Subject to penalties provided by law, I swear that the case of a shotgun or rifle, I am 18 years or mo from receiving a firearm in interstate or foreign copublished ordinance applicable to the locality in with the locality to which the firearm will be delivered a TITLE ADDRESS I also hereby certify that the answers to the above prohibited from purchasing and/or possessing a false oral or written statement or the exhibiting of a felony. TRANSFEREE'S (Buyer) SIGNATURE SECTION B-MUST BE COMPON The basis of (1) the statements in Section A; (2) my Firearms State Laws and Published Ordinances (ATI	ore of age; that I ommerce, and the which I reside. For are: We are true and confirearm, except a france and france from the france of the france fr	am not at my reurther, to N. Orrect. is other srepress	harassing, of such part arm other than a prohibited by the sceipt of this fire the true title, na AME I understand a wise provided b ented identificat	stalking or tner? (Sea a shotgun as provisio as provisio as provisio me, and ad person wh y Federal ion with re	threatenie Definition or a rifle, nos of Chao to be in v ddress of o answer law. I als spect to be and Inst	ing an inti on #4 on n I am 21 y apter 44 o iolation of the princi s "Yes" to o underst this transa D. ructions c we; and (3	mate partieverse.) ears or me for Title 18, any statuple law er any of the and that the action is a	ner or child ore of age, or United States the of the Stat storcement of e above ques he making of crime punish	tions is
possessing any firearm). Subject to penalties provided by law, I swear that the case of a shotgun or rifle, I am 18 years or more receiving a firearm in interstate or foreign copublished ordinance applicable to the locality in with the locality to which the firearm will be delivered a strict or which the firearm will be delivered a strict. ADDRESS I also hereby certify that the answers to the above prohibited from purchasing and/or possessing a false oral or written statement or the exhibiting of a felony. TRANSFEREE'S (Buyer) SIGNATURE SECTION B—MUST BE COMPON The basis of (1) the statements in Section A; (2) my Firearms State Laws and Published Ordinances (ATI firearm described below to the person identified in Section A;	ore of age; that I ommerce, and the which I reside. For are: The are true and confire arm, except a frank any false or mis PLETED BY TRAIN to the providing and the property of the providing and the property of the providing and the property of the providing and	am not at my reurther, to No.	harassing, of such part arm other than a prohibited by the sceipt of this fire the true title, nather than a prohibited by the true title, nather than a prohibited by the second and the	stalking or tner? (Sea a shotgun as provisio as provisio earm will n me, and ad person wh y Federal ion with re	threatenie Definition or a rifle, nos of Chaot or a rifle, nos of the in v ddress of o answer law. I also spect to the and instantial of the sell, design of the sell,	ing an inti on #4 on n I am 21 y apter 44 o iolation of the princi s "Yes" to o underst this transa D ructions o ove; and (3 liver, trans	mate parts everse.) ears or m f Title 18, eany statu ple law er any of th and that t action is a ATE on reverse) the inform port, or oth	ner or child ore of age, or United States the of the Stat storcement of e above ques he making of crime punish	tions is
Subject to penalties provided by law, I swear that the case of a shotgun or rifle, I am 18 years or mo from receiving a firearm in interstate or foreign copublished ordinance applicable to the locality in with the locality to which the firearm will be delivered a TITLE ADDRESS I also hereby certify that the answers to the above prohibited from purchasing and/or possessing a false oral or written statement or the exhibiting of a felony. TRANSFEREE'S (Buyer) SIGNATURE SECTION B—MUST BE COMPON The basis of (1) the statements in Section A; (2) my Firearms State Laws and Published Ordinances (ATI firearm described below to the person identified in Section A;	ore of age; that I ommerce, and the which I reside. For are: We are true and confirearm, except a france and france from the france of the france fr	am not at my reurther, to No.	harassing, of such part arm other than a prohibited by the sceipt of this fire the true title, na AME I understand a wise provided b ented identificat	stalking or tner? (Sea a shotgun as provisio as provisio earm will n me, and ad person wh y Federal ion with re	threatenie Definition or a rifle, nos of Chaot or a rifle, nos of the in v ddress of o answer law. I also spect to the and instantial of the sell, design of the sell,	ing an inti on #4 on n I am 21 y apter 44 o iolation of the princi s "Yes" to o underst this transa D. ructions c we; and (3	mate parts everse.) ears or m f Title 18, eany statu ple law er any of th and that t action is a ATE on reverse) the inform port, or oth	ner or child ore of age, or United States the of the Stat storcement of e above ques he making of crime punish	tions is any able as
Subject to penalties provided by law, I swear that the case of a shotgun or rifle, I am 18 years or more receiving a firearm in interstate or foreign copublished ordinance applicable to the locality in which the firearm will be delivered at TITLE ADDRESS I also hereby certify that the answers to the above prohibited from purchasing and/or possessing a false oral or written statement or the exhibiting of a felony. TRANSFEREE'S (Buyer) SIGNATURE SECTION B-MUST BE COMPON THE DESIGNATURE SECTION B-MUST BE COMPON THE DESIGNATURE On the basis of (1) the statements in Section A; (2) my Firearms State Laws and Published Ordinances (AT firearm described below to the person identified in Section TYPE (Pistol, Revolver, Riffle, Shotgun, etc.)	ore of age; that I ommerce, and the which I reside. For are: The are true and confire arm, except a frank any false or mis PLETED BY TRAIN to the providing and the property of the providing and the property of the providing and the property of the providing and	am not at my reurther, to No.	harassing, of such part arm other than a prohibited by the sceipt of this fire the true title, nather than a prohibited by the true title, nather than a prohibited by the second and the	stalking or tner? (Sea a shotgun as provisio as provisio earm will n me, and ad person wh y Federal ion with re	threatenie Definition or a rifle, nos of Chaot or a rifle, nos of the in v ddress of o answer law. I also spect to the and instantial of the sell, design of the sell,	ing an inti on #4 on n I am 21 y apter 44 o iolation of the princi s "Yes" to o underst this transa D ructions o ove; and (3 liver, trans	mate parts everse.) ears or m f Title 18, eany statu ple law er any of th and that t action is a ATE on reverse) the inform port, or oth	ner or child ore of age, or United States the of the Stat storcement of e above ques he making of crime punish	code, so or iicer of
Subject to penalties provided by law, I swear that the case of a shotgun or rifle, I am 18 years or more receiving a firearm in interstate or foreign copublished ordinance applicable to the locality in which the firearm will be delivered at TITLE ADDRESS I also hereby certify that the answers to the above prohibited from purchasing and/or possessing a false oral or written statement or the exhibiting of a felony. TRANSFEREE'S (Buyer) SIGNATURE SECTION B-MUST BE COMPON THE STEATH OR STEAT	ore of age; that I ommerce, and the which I reside. For are: We are true and confirearm, except a frany false or mis PLETED BY TRAIN on of the FP 5300.5), it is motion A. 10. MODEL	am not at my reurther, to Not so other arepresenses with a sold of the sold of	harassing, of such part arm other than a prohibited by the sceipt of this fire the true title, nather than a prohibited by the true title, nather than a prohibited by the true title, nather than a prohibited by the true title, nather than a prohibited identification. OR (SELLER) (Some enforcement of that it is not unlather than a prohibited identification.	stalking or tner? (See a shotgun as provisio as provisio earm will n me, and ad person wh y Federal ion with re ficer desig wful for me	threatenie Definition or a rifle, nos of Chaoto to be in v dddress of o answer law. I also spect to the send instead about to sell, de	ing an inti on #4 on n I am 21 y apter 44 o iolation of the princi s "Yes" to o underst this transa D. ructions o ove; and (3 liver, trans	mate partieverse.) ears or me for title 18, any statuple law er any of the and that the action is a ATE on reverse the inform port, or oth	ner or child ore of age, or United States tite of the Stat offorcement of e above ques he making of crime punish o) nation in the cu	c Code, a or code, a code,
Subject to penalties provided by law, I swear that the case of a shotgun or rifle, I am 18 years or more receiving a firearm in interstate or foreign copublished ordinance applicable to the locality in which the firearm will be delivered at TITLE ADDRESS I also hereby certify that the answers to the above prohibited from purchasing and/or possessing a false oral or written statement or the exhibiting of a felony. TRANSFEREE'S (Buyer) SIGNATURE SECTION B-MUST BE COMPON THE STEATH OR STEAT	ore of age; that I ommerce, and the which I reside. For are: We are true and confirearm, except a frany false or mis PLETED BY TRAIN on of the FP 5300.5), it is motion A. 10. MODEL	am not at my reurther, to Not so other arepresenses with a sold of the sold of	harassing, of such part arm other than a prohibited by the sceipt of this fire the true title, nather than a prohibited by the true title, nather than a prohibited by the true title, nather than a prohibited by the true title, nather than a prohibited identification. OR (SELLER) (Some enforcement of that it is not unlather than a prohibited identification.	stalking or tner? (See a shotgun as provisio as provisio earm will n me, and ad person wh y Federal ion with re ficer desig wful for me	threatenie Definition or a rifle, nos of Chaoto to be in v dddress of o answer law. I also spect to the send instead about to sell, de	ing an intinn #4 on n I am 21 yea I am 21	mate partieverse.) ears or me for title 18, any statuple law er any of the and that the action is a statup port, or other to the statup port, or other than the statup port, or other th	ner or child ore of age, or United States the of the Stat storcement of e above ques he making of crime punish	c Code, a or code, a code,
Subject to penalties provided by law, I swear that the case of a shotgun or rifle, I am 18 years or more receiving a firearm in interstate or foreign copublished ordinance applicable to the locality in which the firearm will be delivered at TITLE ADDRESS I also hereby certify that the answers to the above prohibited from purchasing and/or possessing a false oral or written statement or the exhibiting of a felony. TRANSFEREE'S (Buyer) SIGNATURE SECTION B-MUST BE COMPON THE STEATH OR STEAT	ore of age; that I ommerce, and the which I reside. For are: We are true and confirearm, except a frany false or mis PLETED BY TRAIN on of the FP 5300.5), it is motion A. 10. MODEL	am not at my reurther, to Not so other arepresenses with a sold of the sold of	harassing, of such part arm other than a prohibited by the sceipt of this fire the true title, nather than a prohibited by the true title, nather than a prohibited by the true title, nather than a prohibited by the true title, nather than a prohibited identification. OR (SELLER) (Some enforcement of that it is not unlather than a prohibited identification.	stalking or tner? (See a shotgun as provisio as provisio earm will n me, and ad person wh y Federal ion with re ficer desig wful for me	threatenie Definition or a rifle, nos of Chaoto to be in v dddress of o answer law. I also spect to the send instead about to sell, de	ing an intinn #4 on n I am 21 yea I am 21	mate partieverse.) ears or me for title 18, any statuple law er any of the and that the action is a statup port, or other to the statup port, or other than the statup port, or other th	ner or child ore of age, or United State the of the Stat forcement of e above ques he making of crime punish o) nation in the cu	c Code, a or code, a code,
Subject to penalties provided by law, I swear that the case of a shotgun or rifle, I am 18 years or mo from receiving a firearm in interstate or foreign copublished ordinance applicable to the locality in with the locality to which the firearm will be delivered a TITLE ADDRESS I also hereby certify that the answers to the above prohibited from purchasing and/or possessing a false oral or written statement or the exhibiting of a felony. TRANSFEREE'S (Buyer) SIGNATURE SECTION B—MUST BE COMFON THE DESIGNATURE On the basis of (1) the statements in Section A; (2) my Firearms State Laws and Published Ordinances (ATI firearm described below to the person identified in Section A;	ore of age; that I ommerce, and the which I reside. For are: We are true and confirearm, except a frany false or mis PLETED BY TRAIN on of the FP 5300.5), it is motion A. 10. MODEL	am not at my reurther, to Not so other arepresenses with a sold of the sold of	harassing, of such part arm other than a prohibited by the sceipt of this fire the true title, nather than a prohibited by the true title, nather than a prohibited by the true title, nather than a prohibited by the true title, nather than a prohibited identification. OR (SELLER) (Some enforcement of that it is not unlather than a prohibited identification.	stalking or tner? (See a shotgun as provisio as provisio earm will n me, and ad person wh y Federal ion with re ficer desig wful for me	threatenie Definition or a rifle, nos of Chaot or a rifle, nos of the in v ddress of o answer law. I also spect to the sell, de to sell, de	ing an intinn #4 on n I am 21 yea I am 21	mate partieverse.) ears or me for title 18, any statuple law er any of the and that the action is a status of the article of t	ner or child ore of age, or United State the of the Stat forcement of e above ques he making of crime punish o) nation in the cu	c Code, a or code, a code,
Subject to penalties provided by law, I swear that the case of a shotgun or rifle, I am 18 years or mo from receiving a firearm in interstate or foreign copublished ordinance applicable to the locality in with the locality to which the firearm will be delivered at TITLE ADDRESS I also hereby certify that the answers to the above prohibited from purchasing and/or possessing a false oral or written statement or the exhibiting of a felony. TRANSFEREE'S (Buyer) SIGNATURE SECTION B-MUST BE COMPON THE DESTROMMENT OF THE STATE OF THE SECTION AS (2) my Firearms State Laws and Published Ordinances (AT firearm described below to the person identified in Section TYPE (Pistol, Revolver, Riffle, Shotgun, etc.)	ore of age; that I ommerce, and the which I reside. For are: We are true and confirearm, except a frany false or mis PLETED BY TRAIN on of the FP 5300.5), it is motion A. 10. MODEL	am not at my reurther, to N/	harassing, of such part arm other than a prohibited by the sceipt of this fire the true title, nather than a prohibited by the true title, nather than a prohibited by the true title, nather than a prohibited by the true title, nather than a prohibited identification. OR (SELLER) (Some enforcement of that it is not unlather than a prohibited identification.	stalking or tner? (Sea a shotgun of a shotgun of the provision the provision the provision will name, and a presson why y Federal tion with resident of the provision with resident of the provision with resident of the provision with resident of the provision with resident GAUGE	threatenie Definition or a rifle, nos of Chaot or a rifle, nos of the in v ddress of o answer law. I also spect to the sell, de to sell, de	ing an intinn #4 on n I am 21 yea I am 21	mate partieverse.) ears or me for title 18, any statuple law er any of the and that taction is a ATE on reverse) the inform port, or other taction is a	ner or child ore of age, or United State the of the Stat forcement of e above ques he making of crime punish o) nation in the cu	c Code, a or code, a code,
Subject to penalties provided by law, I swear that the case of a shotgun or rifle, I am 18 years or mo from receiving a firearm in interstate or foreign copublished ordinance applicable to the locality in with the locality to which the firearm will be delivered at TITLE ADDRESS I also hereby certify that the answers to the above prohibited from purchasing and/or possessing a false oral or written statement or the exhibiting of a felony. TRANSFEREE'S (Buyer) SIGNATURE SECTION B—MUST BE COMPOINT BE COMPOINT BE COMPOINT BE COMPOINT BE COMPOINT BE STORY BE COMPOINT BE STORY BE SECTION BE	ore of age; that I ommerce, and the which I reside. For are: We are true and confirearm, except a frany false or mis PLETED BY TRAIN on of the FP 5300.5), it is motion A. 10. MODEL	am not at my reurther, to N/	harassing, of such parl arm other than a prohibited by the sceipt of this fire the true title, nate that the true title, n	stalking or tner? (Sea a shotgun of a shotgun of the provision the provision the provision will name, and a presson why y Federal tion with resident of the provision with resident of the provision with resident of the provision with resident of the provision with resident GAUGE	threatenie Definition or a rifle, nos of Chaot or a rifle, nos of the in v ddress of o answer law. I also spect to the sell, de to sell, de	ing an intinn #4 on n I am 21 yea I am 21	mate particle weres.) ears or me for title 18, any statuple law er any of the and that taction is a ATE on reverse NO. BAL FIREA stamp may	ner or child ore of age, or United State the of the Stat forcement of e above ques he making of crime punish o) nation in the cu nerwise dispos	c Code, a or code, a code,
Subject to penalties provided by law, I swear that the case of a shotgun or rifle, I am 18 years or mo from receiving a firearm in interstate or foreign copublished ordinance applicable to the locality in with the locality to which the firearm will be delivered at TITLE ADDRESS I also hereby certify that the answers to the above prohibited from purchasing and/or possessing a false oral or written statement or the exhibiting of a felony. TRANSFEREE'S (Buyer) SIGNATURE SECTION B—MUST BE COMPOINT BE COMPOINT BE COMPOINT BE COMPOINT BE COMPOINT BE STORY BE COMPOINT BE STORY BE SECTION BE	ore of age; that I ommerce, and the which I reside. For are: We are true and confirearm, except a frany false or mis PLETED BY TRAIN on of the FP 5300.5), it is motion A. 10. MODEL	am not at my reurther, to N/	harassing, of such parl arm other than a prohibited by the sceipt of this fire the true title, nate that the true title, n	stalking or tner? (Sea a shotgun of a shotgun of the provision the provision the provision will name, and a presson why y Federal tion with resident of the provision with resident of the provision with resident of the provision with resident of the provision with resident GAUGE	threatenie Definition or a rifle, nos of Chaot or a rifle, nos of the in v ddress of o answer law. I also spect to the sell, de to sell, de	ing an intinn #4 on n I am 21 yea I am 21	mate particle weres.) ears or me for title 18, any statuple law er any of the and that taction is a ATE on reverse NO. BAL FIREA stamp may	ner or child ore of age, or United State the of the Stat forcement of e above ques he making of crime punish o) nation in the cu nerwise dispos	tions is any able as

Brady Act States

The following states serve as a point of contact for all firearms transfers. The FFL contacts the designated state agency, which performs the National Instant Criminal Background Check System (NICS) check:

Arizona	Florida*	New Jersey	Vermont
California	Georgia	Pennsylvania	Virginia
Colorado	Illinois	Tennessee	
Connecticut	Nevada	Utah	

^{*}NICS performs pre-pawn checks for all firearms.

The following states and territorities conduct checks for all firearms transactions as part of its permit requirements:

Hawaii US Virgin I.

The following states serve as a point of contact for handgun permits, which are required for all handgun purchases, while the dealer contacts NICS directly for a check on long gun purchasers:

Iowa Nebraska North Carolina Michigan New York

The following states serve as a point of contact for handgun purchases. The dealer contacts the state for a NICS check on handgun purchasers and contacts NICS directly for a check on long gun purchasers:

Indiana New Hampshire Washington Maryland Oregon Wisconsin

The following states and territories do not serve as a POC for any firearms transactions. The dealer contacts the FBI NICS system directly for handgun and long gun transactions:

Alabama Kansas Montana South Dakota Alaska Kentucky New Mexico **Texas** North Dakota West Virginia American Samoa Louisiana Arkansas Maine Ohio Wyoming Cmmw. N. Mariana I. Massachusetts Washington, DC Oklahoma Puerto Rico Delaware Minnesota

Delaware Minnesota Puerto Rico Guam Mississippi Rhode Island Idaho Missouri South Carolina

According to the FBI, approximately 75% of all NICS background checks are completed instantly (allowed within thirty seconds of the information entering the system). The law provides, however, that NICS may take up to three business days to notify the dealer whether receipt of a firearm by the prospective purchaser would be in violation of law. If the dealer does not get a "denied" response from NICS within this period, the firearm may be transferred after the end of the three business days.

B-12 February 2000

BUREAU OF ALCOHOL, TOBACCO AND FIREARMS Salaries & Expenses (S&E) Appropriation - Historical Profile

Fiscal Year	Direct Budget Authority	Full-Time Equivalents (FTE) By Employee Category			
	(in \$000) a/	Total	Agent	Inspector ^{b/}	Other
1973	73,727	3,829	1,622	826	1,381
1974	79,948	3,684	1,576	732	1,376
1975	94,400	3,729	1,504	688	1,537
1976	109,697	3,872	1,513	718	1,641
1977	118,664	4,131	1,596	753	1,782
1978	128,632	4,035	1,548	724	1,763
1979	136,622	3,928	1,533	688	1,707
1980	142,892	3,809	1,502	655	1,652
1981	149,850	3,637	1,418	580	1,639
1982	142,164	2,942	1,373	650	919
1983	147,492	2,780	1,187	595	998
1984	159,553	2,929	1,224	590	1,115
1985	172,113	2,968	1,247	591	1,130
1986	166,721	2,876	1,198	631	1,047
1987	198,463	2,925	1,180	626	1,119
1988	217,531	3,287	1,418	652	1,217
1989	234,000	3,606	1,559	690	1,357
1990	257,565	3,731	1,650	731	1,350
1991	301,854	4,000	1,831	742	1,427
1992	336,040	4,111	1,876	792	1,443
1993	366,372	4,230	1,939	809	1,482
1994	366,446	4,128	1,884	800	1,444
1995	385,315	3,959	1,816	770	1,373
1996	377,971	3,784	1,664	740	1,380
1997	393,971	3,790	1,705	713	1,372
1998	478,934	3,741	1,631	702	1,408
1999	537,074	3,969	1,700	762	1,509
2000 c/	564,773	4,032	1,817	742	1,473

^{a/} Spending authority initially provided via enactment of the Bureau's annual S&E appropriation. Excludes effect of amendments, recissions, or transfers of resources from other federal agencies.

February 2000 B-13

This is a broad category defined by position series 1854 and includes both field inspectors and a variety of specialists. Field inspectors are responsible for licensing and compliance activities for alcohol, tobacco, firearms and explosives. There are 443 1854s currently involved in the field inspection work.

c/ FY 2000 Enacted Level.

Appendix C

An Overview of Federal Firearms Legislation in the United States

Revenue Act of 1918

Section 4181 of Title 18 U.S.C. imposes a tax on the sale of firearms and ammunition by the manufacturer or importer of the firearm or ammunition. The tax is 10% for handguns and 11% for all other firearms. The tax was first imposed by the Revenue Act of 1918, and with few modifications, has been in effect since that time.

The National Firearms Act of 1934

The first significant Federal firearms legislation was the National Firearms Act of 1934 (NFA).¹ The NFA was enacted to combat "gangster" violence that had increased markedly during Prohibition. The NFA imposes an excise tax on manufacturing and transferring a narrow class of firearms, defined by statute, which include machineguns, short-barreled shotguns and rifles, silencers, and "gadget" guns such as umbrella guns and pen guns.²

By taxing the manufacture and transfer of these weapons, the NFA sought to reduce the easy availability and commerce of these weapons to the criminal element. The NFA also requires that these weapons, and each transfer of them, be recorded in the National Registration and Transfer Record.

The Federal Firearms Act of 1938

The Federal Firearms Act of 1938³ applied to all firearms and prohibited anyone not li-

censed as a manufacturer or dealer from transporting, shipping, or receiving any firearm or ammunition in interstate or foreign commerce. Licensed dealers and manufacturers could ship firearms interstate only to other licensed dealers and manufacturers, and to those who had or were not required to have a license under state law to purchase the firearm. Licensed dealers and manufacturers were required to keep records of firearms transactions.

The law prohibited any person from shipping or transporting in interstate or foreign commerce any firearm or ammunition to any felon, person under felony indictment, or fugitive from justice, and these persons could not ship or transport any firearm or ammunition in interstate or foreign commerce. Although later repealed by the Gun Control Act of 1968 (GCA), many of its provisions formed the framework for the GCA.

The Gun Control Act of 19684

The GCA is the primary federal law regulating firearms.⁵ It was enacted following the assassinations of President John F. Kennedy, Senator Robert F. Kennedy, and Dr. Martin Luther King, Jr., as an amendment (Title I) to the Omnibus Crime Control and Safe Streets Act of 1968.

A key provision of the GCA creates a licensing scheme that regulates the interstate movement

February 2000 C-1

See 48 Stat. 1236-1240, originally codified as 26 U.S.C. § 1132, now codified, as amended, as chapter 53 of the Internal Revenue Code of 1986, 26 U.S.C. § 5801-5872.

² 26 U.S.C. § 5845(a).

³ See 52 Stat. 1250, originally codified as former 15 U.S.C. § 901-910, repealed by the Gun Control Act of 1968.

⁴ Some of the provisions discussed in the following section were contained in the original GCA, and some have been added over the years through amendments to the GCA. Major amendments to the GCA are discussed in depth in the remaining sections of this legislative history.

The Arms Export Control Act (AECA), 22 U.S.C. § 2778(a)(1), gives the President broad authority to control the importation of defense articles in furtherance of "world peace and the security and foreign policy of the United States." That authority has been delegated to the Bureau of Alcohol, Tobacco and Firearms. The term "defense article" is defined to include, in part, firearms (other than sporting shotguns), firearms parts, and ammunition and its components. See 27 C.F.R. §§ 47.11, 47.21, and 47.22.

of firearms. Persons wishing to engage in the business of manufacturing, importing, or dealing in firearms are required to obtain a license from the Secretary of the Treasury. The license entitles the holder to ship, transport, and receive firearms in interstate or foreign commerce. The Federal firearms licensee (FFL) must maintain records of all firearms acquisitions and dispositions and comply with applicable state and local laws in transferring firearms.

The GCA helps individual states enforce their own laws regulating firearms possession and transfers by generally prohibiting the transport and shipment of firearms across state lines. Before the GCA, differences among state controls over firearms commerce impaired the ability of states to enforce their own laws. The GCA's interstate prohibitions were intended to minimize the impact of different state laws, which had led to illicit commerce in guns between states with little firearms regulation and states with strict controls.

The GCA also makes it unlawful for certain persons to possess firearms and makes it a felony for anyone to transfer a firearm, knowing or having reasonable cause to believe that the transferee is prohibited from receiving a firearm. Since 1968, the categories of prohibited persons have been expanded to include the following groups:

- Persons convicted of a crime punishable by imprisonment for a term exceeding one year;
- Fugitives from justice;
- Persons who are unlawful users of, or addicted to, any controlled substance;

- Persons who have been adjudicated as mental defectives or have been committed to a mental institution:
- Illegal aliens, or aliens who were admitted to the United States under a nonimmigrant visa:6
- Persons dishonorably discharged from the Armed Forces:
- Persons who have renounced their United States citizenship:
- Persons subject to certain types of restraining orders;7 and
- Persons convicted of a misdemeanor crime of domestic violence.8

The GCA also prohibits anyone under a felony indictment from receiving or transporting firearms.

The GCA makes it unlawful for an FFL to transfer a handgun to anyone under 21 years of age or a long gun to anyone under 18 years of age. Under a 1994 amendment,9 the GCA generally bans possession of handguns by any person under age 18 and prohibits anyone from transferring a handgun to any person under age 18. Prior to this amendment, FFLs were prohibited from transferring handguns to anyone under age 21, but there were no Federal restrictions on the possession of handguns by juveniles or the transfer of handguns to juveniles by nonlicensees.

The GCA generally prohibits the importation of firearms. However, it contains an exception for firearms which are of a type "generally recognized as particularly suitable for, or readily adaptable to, sporting purposes". Since 1968, factoring criteria, which include overall length,

C-2 February 2000

The nonimmigrant alien prohibition, 18 U.S.C. § 922(g)(5)(B), was added by Pub. L. 105-277, the Omnibus Consolidated Emergency Supplemental Appropriations Act of 1999.

⁷ This provision, 18 U.S.C. § 922(g)(8), was added as part of Pub. L. 103-22, the Violent Crime Control and Law Enforcement Act of 1994.

⁸ This provision, 18 U.S.C. § 922(g)(9), was added by Pub. L. 104-208, the Omnibus Consolidated Appropriations Act of 1997.

⁹ The amendment, called the Youth Handgun Safety Act, was part of the Violent Crime Control and Law Enforcement Act of 1994.

frame construction, weight, caliber, and safety features, have been used to determine if handguns meet the sporting purposes test. In April 1998, the Department of the Treasury conducted a study and determined that modified semiautomatic assault rifles that had the ability to accept a large capacity military magazine were not sporting under the GCA, and therefore could not be imported into the United States.

The GCA contains penalty provisions, including significant prison terms for persons who use or carry a firearm during or in relation to any Federal crime of violence or drug trafficking crime, or who possesses a firearm in furtherance of any such crime. See 18 U.S.C. § 924(c). The GCA also provides mandatory fifteen-year prison terms for persons who violate § 922(g) and have three prior convictions for violent felonies or serious drug offenses. See 18 U.S.C. § 924(e).

Firearms Owners Protection Act of 1986

In 1986, Congress enacted several amendments to the GCA as part of the Firearms Owners Protection Act (FOPA). Congress enacted the amendments "to reaffirm the intent of the Congress," expressed in the GCA, that its purpose was not to "place any undue or unnecessary Federal restrictions or burdens on law abiding citizens."10 Under the original GCA, only individuals "engaged in the business" of importing, manufacturing, or dealing in firearms must be licensed and regulated as FFLs. However, the original GCA did not define the term "engaged in the business." FOPA amended the law to define engaged in the business,11 as well as the term, "with the principal objective of livelihood and profit," used in

the definition of engaged in the business.¹² The new definitions give certain people a basis to contend that their firearm activities do not rise to a level that requires them to obtain a license and be regulated by the Federal government.

FOPA also amended the GCA in the following ways:

- <u>Gun Shows</u> FOPA amended the GCA specifically to allow FFLs to conduct business temporarily at gun shows, provided the gun show was located within the same state as the FFL's licensed premises.
- Definition of "conviction" The original GCA made it unlawful for persons convicted of a crime punishable by a prison term exceeding one year to possess a firearm. FOPA amended the GCA to provide that what constitutes such a conviction would be determined by the law of the jurisdiction where the conviction occurs. Furthermore, FOPA provided that an expungement, pardon, set aside, or restoration of civil rights removes the "conviction" for purposes of the GCA, unless the individual's firearms rights are expressly restricted by the pardon, expungement, or restoration.
- <u>FFL Recordkeeping Offenses</u> FOPA reduced most recordkeeping offenses committed by FFLs from felonies to misdemeanors.
- <u>Limits on Inspection Authority</u> Prior to 1986, ATF was authorized to conduct warrantless inspections of FFLs' records and inventory. FOPA amended the GCA to provide that ATF could conduct only one

February 2000 C-3

¹⁰ See Pub. L. 99-308.

The term "engaged in the business" means "as applied to a dealer in firearms, . . . a person who devotes time, attention, and labor to dealing in firearms as a regular course of trade or business with the principal objective of livelihood and profit through the repetitive purchase and resale of firearms, but such term shall not include a person who makes occasional sales, exchanges, or purchases of firearms for the enhancement of a personal collection or for a hobby, or who sells all or part of his personal collection of firearms." 18 U.S.C. § 921(a)(21)(C).

¹² The term "with the principal objective of livelihood and profit" means that the "intent underlying the sale or disposition of firearms is predominantly one of obtaining livelihood and pecuniary gain, as opposed to other intents, such as improving or liquidating a personal firearms collection; <u>Provided</u>, That proof of profit shall not be required as to a person who engages in the regular and repetitive purchase and disposition of firearms for criminal purposes or terrorism." 18 U.S.C. § 921(a)(22).

warrantless inspection of a licensee for compliance purposes in any 12-month period. ATF retained warrantless inspection authority to investigate criminal violations of persons other than the licensee, or to trace firearms involved in criminal activity.

- Knowing or willful violations Prior to 1986, the GCA did not include any specific mens rea requirements. FOPA amended the GCA to require proof of either a "knowing" or a "willful" state of mind for all GCA violations.
- System of registration FOPA prohibits ATF from establishing any national system of gun registration.
- Forfeiture of Firearms Before 1986, the GCA provided for the seizure and forfeiture of any firearm or ammunition involved in, or used or intended to be used in, any violation of the GCA. FOPA amended the GCA to require "clear and convincing evidence" of intent to violate the law before the government could seize and forfeit firearms used in GCA violations. In addition, the Government must begin forfeiture proceedings within 120 days of seizure.
- Machineguns FOPA banned the manufacture of machineguns for civilian use.

Gun Free School Zones Act

In response to several multiple school shootings, Congress enacted the Gun Free School Zones Act in 1990, which made it unlawful for anyone to possess a firearm within 1000 feet of a school. The Gun Free School Zones Act was held unconstitutional by the Supreme Court in Lopez v. United States, 514 U.S. 549 (1995), because the Act lacked a sufficient connection to interstate commerce. Congress amended the Act in 1996 to remedy this flaw by requiring that the firearm move in. or otherwise affect, interstate commerce.

The Brady Handgun Violence Prevention Act of 1993

Before purchasing a firearm from an FFL, an unlicensed gun buyer is required to complete ATF Form 4473, the "Firearm Transaction Record." Form 4473 requires gun purchasers to provide their name, address, and date of birth, and answer a series of questions designed to ensure that they are not prohibited from receiving a firearm under Federal law. Gun purchasers are required to certify, under penalty of perjury, that the answers to these questions are correct. Prior to the enactment of the Brady Act on November 30, 1993, no system under Federal law existed for confirming the truthfulness of information on Form 4473. Consequently, a convicted felon could purchase a firearm from an FFL simply by lying on Form 4473 about prior felony convictions. The Brady Act was enacted in part to allow FFLs to verify the statements provided by a prospective purchaser of a firearm.

The Brady Act was implemented in two stages: an interim stage and a permanent stage. The interim provisions of the Brady Act went into effect on February 28, 1994. Under interim Brady, FFLs were generally required to submit a "Brady form" to a chief law enforcement officer (CLEO), who would conduct a background check on every prospective purchaser of a handgun. The FFL could proceed with the transfer if the CLEO informed the FFL that he or she had no information indicating that the purchaser's possession of the handgun would violate Federal, State, or local law, or if the CLEO provided no response within five business days of receiving the Brady form.¹³

The permanent provisions of the Brady Act went into effect on November 30, 1998. As part of permanent Brady, the Attorney General was charged with establishing a National Instant Criminal Background Check System (NICS). This system is run by the Federal Bureau of Investigation and is used to conduct background checks on firearm purchasers.

C-4 February 2000

¹³ Although the Supreme Court struck down part of interim Brady in Printz v. United States, 521 U.S. 898 (1997), finding the background check requirement imposed on CLEOs unconstitutionally compelled state officers to execute Federal laws, most CLEOs continued to voluntarily do background checks.

Unlike interim Brady, permanent Brady applies to all firearms, not simply handguns. In general, FFLs are required to contact NICS before transferring any firearm to an unlicensed individual. If NICS provides an "approved" response, the FFL may transfer the firearm. If the FFL does not get a "denied" response from NICS within three business days, indicating receipt of the firearm by the prospective purchaser would be in violation of law, the firearm may be transferred to the purchaser.

The Brady Act also increased the FFL's licensing fee from \$10 per year to \$200 for the first three years, and \$90 for each three-year renewal.

Violent Crime Control and Law Enforcement Act of 1994

On September 13, 1994, Congress passed the Violent Crime Control and Law Enforcement Act of 1994,¹⁴ which made it unlawful, with certain exceptions, to manufacture, transfer, or possess semiautomatic assault weapons not lawfully possessed on the date of enactment.¹⁵ The statute defined semiautomatic assault weapons to include 19 named models of firearms (or copies or duplicates of the firearms in any caliber); semiautomatic rifles that have the ability to accept detachable magazines and have at least two of five features specified in the

law; semiautomatic pistols that have the ability to accept detachable magazines and have at least two of five features specified in the law; and semiautomatic shotguns that have at least two of four features specified in the law.¹⁶

The 1994 law also made it generally unlawful to possess and transfer large capacity ammunition feeding devices manufactured after September 13, 1994.¹⁷ A large capacity ammunition feeding device was generally defined as a magazine, belt, drum, feed strip, or similar device that has the capacity of, or that can be readily restored or converted to accept, more than 10 rounds of ammunition.¹⁸

Congress passed these provisions of the 1994 law in response to the use of semiautomatic assault weapons and large capacity ammunition feeding devices in crime. Congress had been presented with much evidence demonstrating that these weapons were "the weapons of choice among drug dealers, criminal gangs, hate groups, and mentally deranged persons bent on mass murder."¹⁹

The 1994 Act also required people applying for Federal firearm licensees to submit photographs and fingerprints as part of their application, and to certify that their firearms business complied with all state and local laws, including zoning regulations.

February 2000 C-5

Pub. L. No. 103-22. Title XI, Subtitle A of this Act may be cited as the "Public Safety and Recreational Firearms Use Protection Act."

^{15 18} U.S.C. § 922(v).

¹⁶ 18 U.S.C. § 921(a)(30).

^{17 18} U.S.C. § 922(w).

¹⁸ 18 U.S.C. § 921(a)(31).

¹⁹ H. Rep. No. 103-489, at 13.

This report is also accessible via the Internet on the ATF website:

http://www.atf.treas.gov

For further information or additional copies of this report, contact ATF's Office of Liaison and Public Information (202) 927-8500